# **BACnet/IP Driver Help**

©2015 Kepware, Inc.

# **Table of Contents**

Table of Contents	2
BACnet/IP Driver Help	5
Overview	5
Channel Setup	6
Network Settings	6
Foreign Device	6
Advanced Settings	8
Device Discovery	9
Device Setup	10
Supported Objects and Services	11
Cable Diagrams	12
APDU Settings	13
Command Settings	14
COV Settings	15
Tag Import Settings	16
Discovery	19
Optimizing BACnet/IP Communications	21
Configuring Multiple Channels	22
COV Notifications	25
Data Types Description	26
Enumerated Data Types	
Address Descriptions	
Addressing Examples	
BACnet/IP Objects	
Analog Input	
Analog Output	
Analog Value	40
Averaging	41
Binary Input	42
Binary Output	44
Binary Value	45
Calendar	
Command	
Device	
Event Enrollment	
File	
Group	
Life Safety Point	
Life Safety Zone	
Loop  Multi-State Input	
Plain-State Input	ээ

Multi-State Output	56
Multi-State Value	58
Notification Class	59
Program	60
Schedule	60
Trend Log	61
DateList String Format	64
ExceptionSchedule String Format	65
WeeklySchedule String Format	67
VBA Scripts for String Parsing and Construction	70
VBA Scripts Usage Example	90
Error Descriptions	92
Abort Reasons	92
Reject Reasons	92
Error Classes and Codes	92
Error Messages	94
Address <address> is out of range for the specified device or register.</address>	
Connection failed - could not read max APDU length from remote device <device></device>	
Connection failed - could not read protocol services supported from remote device < device >	
Connection failed - could not read segmentation supported from remote device < device >	
Connection failed - could not register as foreign device for discovery of remote device < device >	96
Connection failed - did not get I-Am from remote device <device>.</device>	96
COV subscription failed for tag <tag> on device <device> (Class: <class>, Code:).</class></device></tag>	97
Data Type <type> is not valid for device address <address>.</address></type>	97
Device <device> is not responding.</device>	97
Device address <address> contains a syntax error.</address>	97
Device address <address> is not supported by model <model name="">.</model></address>	98
Device address <address> is read only.</address>	98
Error parsing write data for tag <tag name=""> on device <device>. Data does not match DateList format, refer to help file for more information.</device></tag>	
Error parsing write data for tag <tag name=""> on device <device>. Data does not match ExceptionSchedule format, refer to help file for more information.</device></tag>	98
Error parsing write data for tag <tag name=""> on device <device>. Data does not match WeeklySchedule format, refer to help file for more information.</device></tag>	99
Error reading object list from device <device> (Class: <class>, Code: <code>).</code></class></device>	99
Error reading property list from device <device>, Object type: <type>, instance: <instance> (<class>, Code: <code>).</code></class></instance></type></device>	
Error reading segmentation support from remote device < Device Name > . Segmentation will not supported.	
Error reading tag <tag> on device <device> (Class: <class>, Code: <code>)</code></class></device></tag>	100
Error writing tag <tag> on device <device> (Class: <class>, Code: <code>).</code></class></device></tag>	101
Failed to initialize BACnet client for device < channel.device > . Possible duplicate device ID	102
Imported tag database may be incomplete due to communication error.	102
Imported tag database may be incomplete. Could not discover device.	102
Missing address.	102
No data for device instance <instance> found in import file.</instance>	102

Index	106
Winsock V1.1 or higher must be installed to use the	he BACnet/IP device driver105
Winsock initialization failed (OS Error = $n$ )	
Unable to write to <address> on device <device></device></address>	
Unable to generate a tag database for device <dev< td=""><td>vice&gt;</td></dev<>	vice>
Unable to bind to local address (IP: xxx.xxx.xxx.xx	xx, Port: x)
Tag import terminated. Could not parse file record	d <li>d <li>ine number&gt;</li></li>
Tag generation complete - no objects found on de	evice <device></device>
Request rejected by device <device></device>	
Request aborted by device <device></device>	
Polling COV item <tag> on device <device></device></tag>	

# **BACnet/IP Driver Help**

Help version 1.051

#### **CONTENTS**

#### **Overview**

What is the BACnet/IP Driver?

#### **Channel Setup**

How do I configure channels for use with this driver?

### **Device Setup**

How do I configure a specific device to work with this driver?

### **Optimizing Your BACnet/IP Communications**

How do I get the best performance from the BACnet/IP driver?

# **Data Types Description**

What data types does this driver support?

#### **Address Descriptions**

How do I address a data location on a BACnet/IP device?

#### **Error Descriptions**

What error messages does the BACnet/IP driver produce?

### **Overview**

The BACnet/IP Driver provides an easy and reliable way to connect BACnet/IP devices to OPC Client applications, including HMI, SCADA, Historian, MES, ERP, and countless custom applications. It provides connectivity to equipment using the BACnet protocol over Ethernet (which is often referred to as "BACnet" or "Annex J").

#### **BACnet Resources**

The official BACnet specification, ANSI/ASHRAE Standard 135-2001 BACnet A Data Communication Protocol for Building Automation and Control Networks, describes all aspects of the BACnet protocol. It is recommended that users be familiar with the standard BACnet objects and properties discussed in Clause 12 of the specification. Users should also be familiar with the particulars of BACnet/IP outlined in Annex J of the specification. The specification document is available along with many other useful resources through the American Society of Heating, Refrigerating and Air-Conditioning Engineers, Inc. (ASHRAE) or the official BACnet website www.bacnet.org.

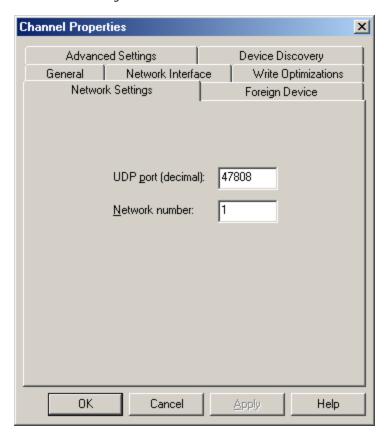
### **Channel Setup**

For more information on configuring a channel in the BACnet/IP Driver, select a link from the list below.

Network Settings
Foreign Device
Advanced Settings
Device Discovery

### **Network Settings**

The network settings are common to all devices on a channel.



Descriptions of the parameters are as follows:

• **UDP Port:** This parameter specifies the local UPD port that the driver will bind to for all communications on the channel. It is also the remote port to which all messages sent to devices on this channel will be addressed. The default setting is 47808 (0xBAC0).

Note: Typically, all BACnet/IP devices on an Ethernet network use the same port.

• **Network Number:** This parameter specifies the local BACnet/IP network number on which the driver will be located. It should be set to the same network number as the local devices. The network number may range from 1 to 65534. The default setting is 1.

### **Foreign Device**

A foreign device is a BACnet/IP device (or software application) that resides on an IP subnet that is not part of a BACnet/IP network. BACnet/IP subnets are considered part of a larger BACnet/IP network if both directed and broadcasted messages can be forwarded to and from the other subnets by IP routers and BACnet Broadcast Management Devices (BBMD).

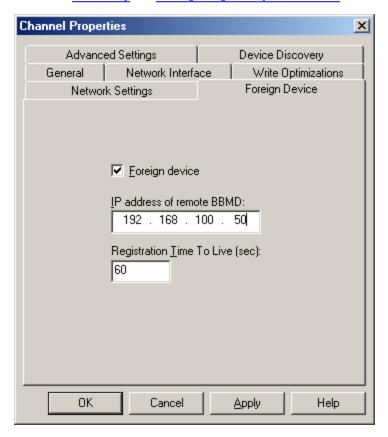
A foreign device may need to take special measures to discover devices on a BACnet network. For example, if the broadcast Who-Is/I-Am messages normally used for discovery will not be forwarded to and from the foreign device's subnet, the foreign device must work directly with a BBMD on the remote network to discover devices.

The foreign device will send broadcast Who-Is messages for the BBMD to then broadcast throughout its BACnet network. I-Am messages broadcasted on the BACnet network will be forwarded back to the foreign device if it has registered with the BBMD.

A channel using this driver becomes a foreign device if the selected network interface is not connected to a BACnet/IP subnet. The settings on the channel's Foreign Device must be set to permit the discovery of devices on (or accessible from) a remote BACnet/IP network.

**Note:** If none of the devices configured on the channel will be using the driver's Device Discovery feature, ignore the Foreign Device settings.

See Also: Discovery and Configuring Multiple Channels.

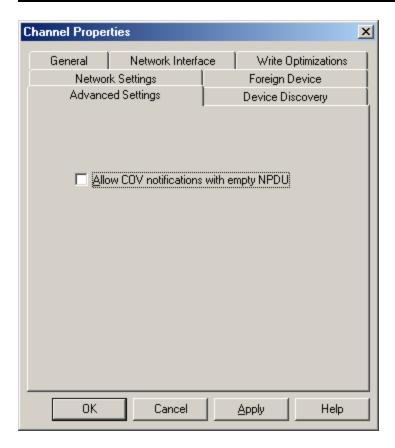


Descriptions of the parameters are as follows:

- **Foreign Device:** When checked, this parameter will enable the Device Discovery functionality. This box should be checked if the channel is not connected to a BACnet/IP subnet.
- IP Address of Remote BBMD: This parameter specifies the IP address of the remote BBMD with which the driver will work during Device Discovery.
- Registration Time To Live (Sec): This parameter specifies the length of time the BBMD should forward broadcast messages to the driver. The driver only requires an active registration during Device Discovery, and will automatically renew the registration as needed. Users should specify a time long enough for the driver to discover all configured devices (to eliminate the need for renewals and optimize startup performance). A few seconds is generally sufficient unless import on startup is enabled or discovery timeouts are anticipated. Very long times should be avoided to reduce the load on the driver and BBMD after discovery is complete. The valid range is 10 to 3600 seconds. The default setting is 60.

**Note:** For more information, refer to Connection Timeout under **Device Setup**.

### **Advanced Settings**



Description of the parameter is as follows:

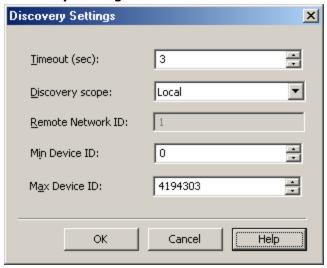
• Allow COV notifications with empty NPDU: When checked, this parameter allows COV notifications to be processed from a BACnet device on a different BACnet network (whose NPDUs do not contain the source address). The default setting is unchecked.

**Note:** This setting is not commonly used, and may decrease performance on BACnet networks with many COV notifications and/or broadcast requests.

### **Device Discovery**

This channel-level dialog is used to specify parameters for locating devices on the network. Once devices are found, they may be added to the channel. The maximum number of devices that can be discovered at once is 65535. For more information on device discovery, refer to the server help file.

#### **Discovery Settings**



Descriptions of the parameters are as follows:

- **Timeout:** This parameter specifies the length of time that the driver waits for all "I-Am" responses to the initial "Who-Is" discovery request. It is also used to timeout non-responsive devices when requesting device names. The default setting is 3 seconds.
- **Discovery Scope:** This parameter controls how the driver broadcasts "Who-Is" messages. It can also be used to limit the list of devices discovered. Options include Local, Global, Remote, and Direct. The default setting is Local. Descriptions of the options are as follows:
  - **Local:** When selected, "Who-Is" messages are broadcast over the local Ethernet subnet. Devices on remote Ethernet subnets cannot see these messages. BACnet gateways visible from local subnets can forward these messages to non-BACnet/IP subnets.
  - **Global:** When selected, "Who-Is" messages are broadcast over the entire Ethernet network. Devices on remote Ethernet subnets see these messages unless network routers are configured to block broadcasts between subnets. In this case, a BBMD must be placed on each Ethernet subnet to forward broadcast BACnet messages.
  - **Remote:** When selected, "Who-Is" messages are sent with the global broadcast IP 255.255.255, but contain information so that BACnet routers and BBMDs forward them to a single destination network. The destination BACnet network is given in the Remote Network ID.
  - Direct: When selected, "Who-Is" messages are sent directly to the specified IP address.
- Remote Network ID: This parameter specifies the remote Network ID to be used for remote discovery scope. The default setting is disabled. When enabled, the default value is 1.
- Min. Device ID: This parameter specifies the lower range for device discovery. It is used to reduce the number of discovered devices. The valid range is 0 to 4191302. The default setting is 0.
   Note: The specified value must be lower than the Max. Device ID.
- Max. Device ID: This parameter specifies the upper range for device discovery. It is used to reduce the number of discovered devices. The valid range is Min Device ID +1 to 4194303. The default setting is 4194303.

Note: The specified value must be higher than the Min. Device ID.

### **Device Setup**

#### **Supported Devices**

The BACnet/IP Driver can be used successfully with devices that use the BACnet protocol, are visible on an Ethernet network, and support the objects, properties, and services supported by this driver. For more information, refer to the Protocol Implementation Conformance Statement (PICS) that is available from the hardware vendor. Conformance data for this driver is provided in **Supported Objects and Services**.

#### **Communications Protocol**

BACnet/IP (Annex J)

Note: This driver requires Winsock V1.1 or higher.

#### **Maximum Number of Channels and Devices**

The maximum number of channels supported by this driver is 128. The maximum number of devices is 128.

#### **Connection Timeout**

For this driver, a connection is the process of verifying the presence of a BACnet/IP device on the network and successfully reading some basic communications parameters from its device object. This is accomplished by sending a "Who-Is" service request, and then processing the "I-Am" response. Since UDP is used, this does not involve the actual creation of a socket connection. The connection timeout setting is the amount of time that the driver will wait for the I-Am response. If an I-Am message is not received during this time, the driver will assume the local communications settings. Communication with the device may still be possible if the Who-Is/I-Am exchange fails. The valid range is 1 to 30 seconds. The default setting is 3 seconds. For more information, refer to APDU Settings.

#### **Request Timeout**

This parameter specifies the time that the driver will wait for an expected response from the device before retrying or going on to the next request. The valid range is 100 to 9999 milliseconds. The default setting is 1000 milliseconds.

#### **Retry Attempts**

This parameter specifies the number of times that the driver will retry a confirmed request before giving up. The valid range is 1 to 10. The default setting is 3 retries.

# **Device ID**

Each device on a BACnet inter-network is uniquely identified by its network number and device object instance. The Device ID has the form <network number>.<device instance>. For example, to communicate with device 100 on network 1, users would enter "1.100". The network number may range from 1 to 65534 and the device instance may range from 0 to 4194303. The IP address of the device or BACnet gateway/router device is discovered on communications startup by a Who-Is/I-Am exchange and is transparent to the user.

**Note:** Although each device on a channel must have a unique Device ID, users may address the same device from separate channels. If a device is configured with the same Device ID as another device already on that channel, a message box similar to the one shown below will be displayed. For more information, refer to **Configuring Multiple Channels**.



If an invalid Device ID is written to the "\_DeviceId" device System Tag, this message will not be received. Such configuration changes will cause communications with that device to fail.

### Supported Objects and Services

The following summarizes the portions of the BACnet protocol that are supported by this driver. It should be compared with the hardware's Protocol Implementation Conformance Statement (PICS) that is available from the hardware vendor.

### **Supported Objects**

Most properties of all of the standard object types are supported. For more information, select a link from the list below.

**Analog Input** 

**Analog Output** 

**Analog Value** 

**Averaging** 

**Binary Input** 

**Binary Output** 

**Binary Value** 

Calendar

Command

**Device** 

**Event Enrollment** 

File

Group

**Life Safety Point** 

Life Safety Zone

Loop

**Multi-state Input** 

**Multi-State Output** 

**Multi-State Value** 

**Notification Class** 

Program

Schedule

**Trend Log** 

### **Supported Services**

BACnet Service	BIBB*	Initiate	Execute
Who-Is	DM-DDB-A	Х	
I-Am	DM-DDB-A		Х
ReadProperty	DS-RP-A	Х	
ReadPropertyMultiple	DS-RPM-A	Х	
WriteProperty	DS-WP-A	Х	
WritePropertyMultiple	DS-WPM-A	Х	
SubscribeCOV	DS-COV-A	Х	
SubscribeCOVProperty	DS-COVP-A	Х	
ConfirmedCOVNotification	DS-COV-A		Х
UnconfirmedCOVNotification	DS-COV-A		X

**Note:** The BACnet Interoperability Building Block (BIBB) describes the services supported by a BACnet/IP device or application. For more information, refer to Annex K of the BACnet specification.

#### **Data Link Layer Support**

BACnet/IP (Annex J)

#### **Segmentation Support**

The BACnet/IP Driver supports both segmented requests and segmented responses. Both requests and responses support window sizes between 1 and 127 bytes.

### **Character Set Support**

ISO 10646 (UTF-8)

ISO 10646 (UCS-2)

ISO 8859-1

# **Cable Diagrams**

# Patch Cable (Straight Through)

TD + 1	OR/WHT	OR/WHT <sup>-</sup>	1 TD +
TD - 2	OR		2 TD -
RD + 3	GRN/WHT	GRN/WHT (	3 RD+
4	BLU	BLU	4
5	BLU/WHT	BLU/WHT (	5
RD - 6	GRN	GRN	6 RD-
7	BRN/WHT	BRN/WHT -	7
8	BRN	BRN 8	3
RJ45	-		RJ45

10 BaseT

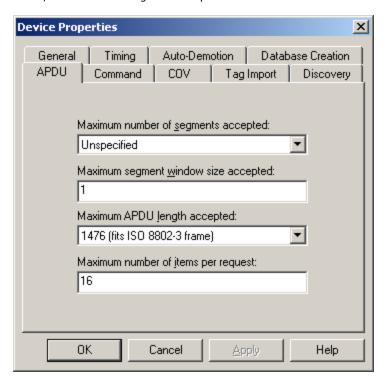
# Crossover Cable

TD + 1	OR/WHT	GRN/WHT[	1 TD+
TD - 2		GRN	2 TD-
RD + 3	GRN/WHT	OR/WHT	3 RD+
4	BLU	BLU	4
5	BLU/WHT	BLU/WHT	5
RD - 6	GRN	OR	6 RD-
7	BRN/WHT	BRN/WHT	7
8	BRN	BRN	8
RJ45			RJ45

8-pin RJ45

### **APDU Settings**

The Application Protocol Data Unit (APDU) settings affect message segmentation. These limits will be imposed by the driver, not the target device. Lower values will automatically be used if so constrained by the target device. It is generally beneficial to send messages using the largest frame and the fewest segments possible. In most cases, the default settings are acceptable.



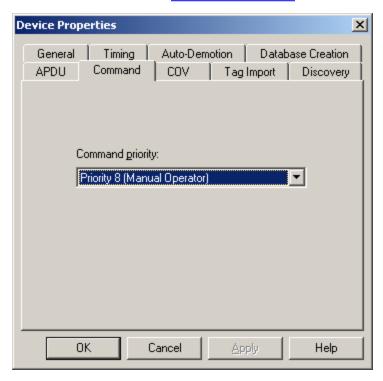
Descriptions of the parameters are as follows:

- **Maximum number of segments accepted:** Although the driver is not limited in the number of response message segments it can handle, it must specify a limit when making requests. Options include 2, 4, 8, 16, 32, 64, Unlimited, and Unspecified. The default setting is Unspecified.
- Maximum segment window size accepted: This parameter specifies the number of message segments that can be sent before a segment acknowledge message must be returned by the receiving party. The sender proposes a window size, and the receiver determines the actual size (which will be no larger than the proposed size). The driver uses this setting as the proposed window size for requests, and as the actual window size limit for responses from the device. Larger settings will likely increase performance on a reliable network, though smaller settings will allow communications problems to be detected earlier and corrected with fewer segments being resent. The valid range is 1 to 127.
- Maximum APDU length accepted: This parameter specifies the overall length or number of bytes of message segments that the driver will accept. The largest value is generally the best choice. The driver will attempt to read the maximum APDU length allowed by the target device on startup, and will use the smallest of the local or remote limits when sending requests. A smaller setting may be needed to accommodate the limitations of hardware between the driver and target device. The driver will not attempt to determine the framing limits of intermediate network devices such as routers and gateways. Options include 50, 128, 206 (fits LonTalk frame), 480 (fits ARCNET frame), 1024, and 1476 (fits ISO 8803-3 frame). The default setting is 1476 bytes, which is the largest length allowed for BACnet/IP.
- Maximum number of items per request: This parameter limits the number of items that can be packed into read property multiple and write property multiple service requests. The actual number of items packed into a request can vary depending on how many items are due for reads or writes at a given time. Generally, the higher the value, the better the performance. For large requests or responses, however, performance gain may be diminished by message segmentation. Unfortunately, there are no general rules for determining the optimum setting. To refine a particular application, users should experiment with this setting. Devices that do not support read property multiple or write property multiple services should be set to 1. The valid range is 1 to 16. The default setting is 16.

Note: For supported services, refer to the device's PICS statement.

### **Command Settings**

BACnet/IP devices prioritize write requests to certain command-able properties according to a command priority. Once a write to a command-able property has been executed, the sending application acquires command over that property. Write requests from other applications using a lower priority will not be executed until the commanding application relinquishes its command over the property. Writes from applications using a higher priority will be executed, and command transferred to the higher priority application. For more information on creating special tags, refer to **Address Descriptions**.



#### **Command Priority**

This setting specifies the priority level of write commands to the device. The priority level can range from 1 (highest) to 16 (lowest). The default setting is 8. The following priority levels have accepted uses as outlined in the BACnet specification:

- Priority 1: Manual-Life Safety
- Priority 2: Automatic-Life Safety
- Priority 5: Critical Equipment Control
- Priority 6: Minimum On/Off
- Priority 8: Manual Operator

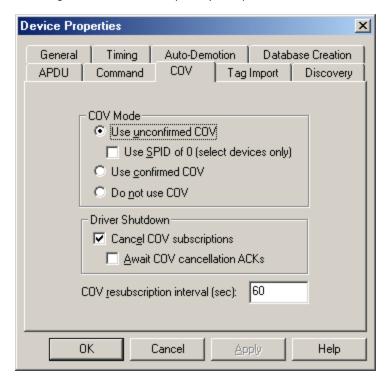
#### **Standard Command-able Properties and Objects**

Object	Command-able Property
Analog Output	Present Value
Analog Value	Present Value
Binary Output	Present Value
Binary Value	Present Value
Multi-state Output	Present Value
Multi-state Value	Present Value

**Note:** Devices may implement additional command-able properties. For more information, refer to the hardware's PICS statement.

#### **COV Settings**

BACnet allows applications to subscribe to change of value (COV) event notification for many properties. When COV notifications are used, the BACnet/IP Driver does not have to continuously poll the device for the current value of these properties. This reduces network traffic and the communications processing load. This driver can be configured to utilize this capability on a per-device level. For more information, refer to COV Notifications.



#### **COV Mode**

This setting tells the driver to subscribe to COV notifications for all properties that have implicit and explicit COV support. Descriptions of the parameters are as follows:

- Use Unconfirmed COV: When selected, this option specifies that the driver will receive COV
  notifications from the device. The device will not expect acknowledgment of those notifications. The
  default setting is checked.
- Use SPID of 0 (select devices only): When checked, this parameter sets the Subscriber Process
  Identifier (SPID) for all COV items to 0. When unchecked, a unique SPID will be used for each
  subscription. The default setting is unchecked. It is only available for Use Unconfirmed COV mode.

Note: ALC devices consider all subscriptions with an SPID of 0 to be one subscription.

**Important:** This option does not follow the ASHRAE Standard, and should only be used by select devices. For information on whether a specific device supports this option, refer to the device manufacturer.

- Use Confirmed COV: When selected, the driver will receive COV notifications and will acknowledge each
  one.
- **Do Not Use COV:** When selected, all of the device properties will be polled even if the COV address modifier is present.

**Note:** For more information, refer to **Address Descriptions**.

#### **Driver Shutdown**

Descriptions of the parameters are as follows:

• Cancel COV Subscriptions: When selected, the driver will send messages to the device on driver shutdown to cancel each of its COV subscriptions. Although this may slightly delay the driver's shutdown, it can be important if the device has limited resources for subscriptions (and if the subscription lifetime is long or permanent). The default setting is enabled.

Await COV Cancellation ACKs: When selected, this option will cancel subscriptions one at a time. It
will wait for the device to reply with an acknowledgment before canceling the next subscription. It also
prevents the Runtime from shutting down until all COV subscriptions have been canceled. This option is
only available when Cancel COV subscriptions is enabled. It may be helpful for a device that cannot
process multiple subscription cancellations at once.

**Note:** In large projects, this option may appear to hang the Runtime. The Runtime will recover once all subscriptions have been canceled.

#### **COV Resubscription Interval (Sec)**

An application can subscribe to COV notifications on a temporary or permanent basis. If 0 is specified, the driver will request permanent subscriptions. In this case, users should check **Cancel COV Subscriptions** to make sure the device can immediately reclaim resources that are no longer needed. Users may elect to subscribe to temporary subscriptions with a lifetime specified ranging from 1 to 3600 seconds. One second prior to the end of the subscription, the driver will automatically renew the subscription for active tags.

**Note:** If a COV subscription request fails for any reason, the driver will poll the device for the associated properties. A message will be placed in the server's Event Log indicating when this occurs.

### Tag Import Settings

This driver has the ability to automatically create tags for almost all of the supported device properties. The import (tag generation) can be from a device or from a Cimetrics OPC Server export file. The Tag Import tab can be used to specify the object types that tags will be generated in addition to other tag generation options. For information on creating a tag database from the device, refer to the instructions below.

**Note:** The Database Creation settings control when the automatic tag database generation occurs. For more information, refer to the server's help documentation.

- 1. Leave the default settings on the **Database Creation** tab.
- 2. Click **Tag Import**.
- 3. Select the desired **Tag Import Options**, and then click **Apply**.
- 4. Return to the **Database Creation** tab and click **Auto Create** to generate tags for the selected device immediately. For this to succeed, the device must be online and network visible to the driver.

**Note:** Tags must be generated for each device individually using this method. If there is large number of devices or if the configuration of the devices changes, users should specify one of the **Generate on startup** options on the Database Creation tab.



Descriptions of the parameters are as follows:

- Import Method: Tags can be imported in one of the following ways.
  - Select **Device** to import tags from the device. The device must be online (and network visible to the driver) at the time of import.
  - Select Cimetrics OPC Server CSV export file to import tags exported to a CSV file from the Cimetrics OPC Server. Although export files may contain data for multiple devices, the driver will only import data for this device.
- Import file: This parameter is used to specify the import file's path and file name. To browse for the import file, click on the Browse button (...).

Note: This parameter will be disabled if Device is the chosen the import method.

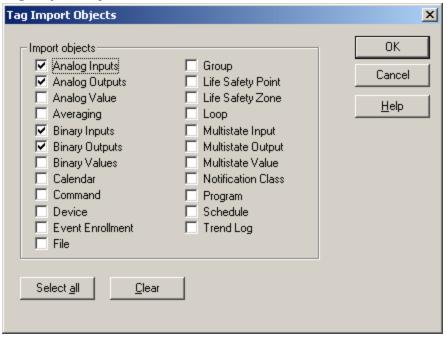
- Select Objects: When clicked, this button will invoke the Tag Import Objects dialog.
- **Filter Optional Properties:** When left at the default unchecked setting, the driver will generate tags for all the supported properties imported. This could result in a very large number of tags, many of which may not be needed. To reduce the number of tags that are generated, check **Filter Optional Properties** to generate tags for properties that are required by the BACnet specification only. Required properties are those with conformance code **R** (readable) or **W** (writable). Tags for non-standard properties and properties with conformance code **O** (optional) will not be generated.
- Create Tags as Read/Write If Allowed: Tags will be generated with read-only access for properties with a conformance code of R, or with Read/Write access if the conformance code is W. The default access for properties with a conformance code of O depends on the nature of the data. Some BACnet/IP devices allow writes to properties that are described as Read Only in the BACnet specification. The BACnet specification does not specifically forbid this for most properties. All tags may be generated with full Read/Write access to accommodate these non-standard implementations. For more information, refer to Address Descriptions.

**Note:** This parameter will be disabled if **Cimetrics OPC Server CSV Export File** has been selected as the import method, because the access level will be given in the file.

• **Use Object Names for Tag Group Names:** New tag groups will be given the name of the corresponding BACnet object. If the object name is not defined or is not unique, the driver will assign a default name to the group.

**Note:** This parameter will be disabled if **Cimetrics OPC Server CSV Export File** has been selected as the import method, because the name was not given in the file.

### **Tag Import Objects**

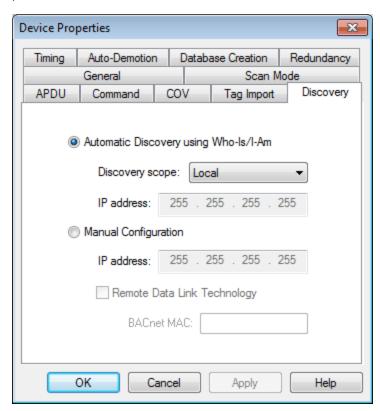


Descriptions of the parameters are as follows:

- **Import Objects:** The driver supports most properties of all of the standard BACnet object types. Select the object types for the driver to generate tags. The basic I/O object types are selected by default.
- **Select All:** When clicked, this button will automatically check all of the boxes. It does no harm to check an object type that does not exist in the device at the time of tag import.
- Clear: When clicked, this button will uncheck all of the selected boxes.

### **Discovery**

The device ID (set under the General tab in Device Properties) is sufficient to uniquely identify a device on a BACnet network. This driver requires additional information to establish communication with a device; such as IP address of the device or router, framing constraints, and the BACnet MAC (Medium Access Control) address of the device. The Discovery tab of Device Properties controls how the driver obtains the necessary communication parameters.



# Automatic Discovery Using Who-Is/I-Am

This setting allows the driver to automatically discover the required device properties. This is the default selection.

- Discovery Scope: controls how the driver broadcasts Who-Is messages. Four options are available:
  - Local: Who-Is messages are broadcast over the local Ethernet subnet. Devices on remote
    Ethernet subnets cannot see these messages. BACnet gateways visible from a local subnet can
    forward these messages to non-BACnet/IP subnets.
  - **Global**: Who-Is messages are broadcast over the entire Ethernet network. Devices on remote Ethernet subnets see these messages unless network routers have been configured to block broadcasts between subnets. In this fairly common scenario, a BBMD must be placed on each Ethernet subnet to forward broadcast BACnet messages.
  - **Remote**: Who-Is messages are sent with the global broadcast IP (255.255.255.255), but contain information for BACnet routers and BBMDs to forward them to a single destination network. The destination BACnet network is set in the device ID.
  - Direct: Who-Is messages are sent directly to a specified IP address. A BACnet gateway at the specified IP address can forward these messages to non-BACnet/IP subnets.
- **IP Address**: defines the network nodes to which the driver sends messages and from which it accepts responses. This is the IP address of the device if that device is on the local Ethernet network. If the destination device is on a remote network, this setting must be the IP address of the local router through which communications are conducted.

#### **Manual Configuration**

This option should be selected if the device does not support the I-Am and Who-Is services or if broadcasting messages on the network is undesired.

- **IP Address**: defines the network nodes to which the driver sends messages and from which it accepts responses. This is the IP address of the device if that device is on the local Ethernet network. If the destination device is on a remote network, this setting must be the IP address of the local router through which communications are conducted.
- Remote Data Link Technology: controls whether the driver automatically calculates the BACnet MAC for a BACnet/IP device, or if the driver uses a hex string in BACnet MAC. If a device is on a remote subnet that the uses a Data Link Technology that is not BACnet/IP (such as MS/TP, LonTalk, ARCNET); the BACnet MAC must be entered manually and the checkbox should be checked. The default setting is unchecked.

**BACnet MAC**: Although the driver communicates using the BACnet/IP protocol, it is possible to communicate with devices using other Data Link Technologies (such as MS/TP, LonTalk, ARCNET) if the driver is communicating through a gateway. In this case, the BACnet MAC of the underlying device must be entered. The BACnet MAC is a hex string.

#### Example:

An MS/TP device is connected to a gateway. The MS/TP has an MAC listed in the web configuration as 10. Since the web configuration displays the value in decimal, the value entered in "BACnet MAC" should be "0a".

**Note**: If the Network Interface selected for the channel is not connected to a BACnet/IP network, configure the channel to operate as a foreign device to discover devices. *For more information, refer to Foreign Device*.

#### See Also

**Configuring Multiple Channels** 

# **Optimizing BACnet/IP Communications**

### **Use Multiple Channels**

Although this driver has been designed to service read and write requests to multiple devices simultaneously, all pending requests on a channel must be completed before the next set of requests for that channel's devices can be issued. If one device is slow or not responding, it will degrade the performance of all devices on that channel. Each channel operates independently; therefore, it is recommended that users separate devices into several channels for optimum performance. For more information on the special system requirements for a multi-channel configuration, refer to **Configuring Multiple Channels**.

#### **Maximize Frame Size**

Messages will be sent in multiple segments if necessary. To reduce the overhead incurred by message segmentation, use the largest frame size possible. Before the driver begins reading and writing data to a device, it will read the APDU length limit of that device. From that point on, the driver will use its maximum APDU length or the devices maximum APDU length, whichever is smallest. Selecting the largest APDU length option on the APDU Settings Device Properties will result in the optimum frame size. However, the driver does not try to see if any network hardware between it and the device (such as BACnet routers and gateways) has more restrictive limits. It may be necessary to reduce the driver's limit to accommodate.

#### **Maximize Window Size**

The window size is the number of message segments that can be sent before the receiving party must return a segment acknowledgment. The sender must wait for this acknowledgment before sending the next series of message segments. Maximizing the window size will reduce the amount of time consumed waiting for acknowledgments; however, this must be done with the knowledge that communication errors will not be detected as quickly and that more data will have to be resent to correct the problem. For more information on configuring the driver's window size, refer to **APDU Settings**.

### Utilize ReadPropertyMultiple and WritePropertyMultiple Services

Packing multiple Read/Write operations into a single request can greatly improve performance by reducing the number of transactions required for a given number of tag reads or writes. Check the hardware's PICS document to see if these services are supported. As more items are added to a request, the larger the request and/or response messages will become. Large messages may need to be segmented. While it is unlikely that the increased overhead required to send segmented messages would completely negate the performance advantage of using multiple property requests, it is a consideration. Also, when using multiple property requests, the frame and window size issues described above become more relevant. For more information on how to enable multiple property requests, refer to **APDU Settings**.

#### **Use COV Reporting**

The amount of network traffic and request processing load can be reduced by using Change Of Value (COV) reporting wherever possible. For more information, refer to **COV Notifications**.

### **Configuring Multiple Channels**

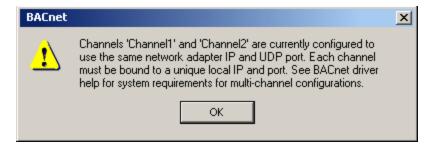
Multiple channels can increase the driver's performance; however, unlike most Ethernet drivers for the OPC server, the BACnet/IP Driver requires that each channel bind to a unique local address. The address is the combination of IP and port. The local IP used is associated with a Network Adapter Card (NIC) installed on the system, and can be selected with the Network Interface. For more information on setting the local port, refer to **Network Settings**.

See Also: Optimizing Your BACnet Communications



Selecting **Default** will allow the driver to use the operating system's normal bind order to set the NIC that will be used. This is the recommended selection for a single channel BACnet/IP Driver project because it may be run on another computer without modification. For clarity of the actual local IP usage, it is not recommended that Default be selected in any of the channels in a multi-channel project.

**Note:** If a channel is configured with an IP and port combination that is already in use by another BACnet/IP Driver on the channel, a message will be displayed that is similar to the image below.



This message will not be displayed if an invalid adapter selection is written to the "\_NetworkAdapter" channel System Tag; however, such configuration changes will cause communications with all devices on that channel to fail.

#### **Using Multiple Local IP Addresses**

To create a BACnet/IP driver project with multiple channels while using the same UDP port on each, the project will need to be run on a multihomed computer, which is a computer that has multiple IP addresses associated

with it. Each BACnet/IP driver channel will then bind to a different local IP. A computer can be multihomed by installing multiple NICs, or by associating multiple IP addresses with a single NIC. The process of adding IP addresses to a single NIC system is easy, but differs slightly depending on the version of Windows being used.

### Adding IP Addresses to a Single NIC on Windows NT

- 1. Click the My Computer icon and then select Control Panel.
- 2. Click the **Network** icon and then click on the **Protocols** tab.
- 3. Select TCP/IP Protocol.
- 4. Click **Properties** and then select the **IP Address** tab.
- 5. Click Advanced | Add.
- 6. Enter the additional IP address and subnet mask.
- 7. Click OK.
- 8. Restart the computer.

#### Adding IP Addresses to a Single NIC on Windows XP and 2003

- 1. Click the My Computer icon and then select Control Panel.
- 2. Click the **Network** and **Dial-Up Connections** icon.
- 3. Click the Local Area Connection icon (or other icon associated with NIC of interest).
- 4. Click the Properties button and then select Internet Protocol (TCP/IP).
- 5. Click **Properties | Advanced**.
- 6. Select the IP Settings tab and then click Add.
- 7. Enter the additional IP address and subnet mask.
- 8. Click OK.

#### Adding IP Addresses to Windows Vista, 2008, and 7

- 1. Click Start and then open Network Connections.
- 2. Next, click Control Panel | Network and Internet. Then, select the connection that will be changed.
- 3. Click **Properties**, and then provide the administrator password or confirmation (if prompted).
- 4. Click the **Networking** tab. Beneath **This connection uses the following items**, click **Internet Protocol Version 4 (TCP/IPv4)**.
- Next, click Properties. Ensure that the connection is set to use an IP address by clicking Use the following IP address.
- 6. Next, specify the IP address settings in the IP Address, Subnet Mask, and Default Gateway fields.
- 7. To add a second IP address click **Advanced** | **IP Settings**. Beneath **IP Address**, click **Add**. Then enter a new IP address and subnet mask.

#### **Multihoming Notes**

- 1. Multihoming is not supported under Windows 95 or 98.
- 2. Users can only multihome a network card that is configured to use static IP addresses.
- 3. Windows NT can be used to add up to five IP addresses for each NIC via the control panel. If more IP addresses are required, add them to the registry manually. To browse, look under HEKY\_LOCAL\_MACHINE\SYSTEM\CurrentControlSet\Services. Select the service associated with the adapter card in question. Under the service, go to the Parameters\Tcpip subkey. Then add the IP addresses to IPAddress. Edit SubnetMask and add an entry for each new IP address.

- 4. Windows XP does not impose a limit on the number of IP addresses that may be added via the control panel.
- 5. Although there will be additional operating system overhead when running on a multihomed system, it will typically be negligible when compared to the performance gained from the use of multiple channels.

#### **COV Notifications**

BACnet provides for unsolicited Change Of Value (COV) reporting of critical properties. The advantage of COV is that the driver does not have to continuously poll the device for these values. Depending on the application, this can result in a significant reduction in network traffic as well as reducing the request processing load on the device and driver.

#### **Implicit vs. Explicit COV**

The BACnet specification requires that devices support COV reporting for certain properties. The device may also support COV reporting for other properties, depending on the implementation. Tag addresses to those properties that are required to support COV, are said to have implicit COV support. To take advantage of COV capability of other properties, if implemented, users must add the COV modifier to the tag's address. These tags are said to have explicit COV support. For more information on address syntax, refer to **Address Descriptions**.

#### **COV Subscription**

Before the driver can receive COV notifications for a particular property, it must first issue a COV subscription request. If the subscription request succeeds, the driver will receive the initial value of the property and COV notifications whenever necessary for as long as the subscription is in effect. The driver will re-subscribe as needed. If a subscription attempt fails, the driver will issue a message to that effect in the server's Event Log. Users may choose to configure the driver to begin polling that property if the subscription request fails. For configuration details, refer to COV Settings.

#### **COV Mode**

COV notifications can be confirmed or unconfirmed. Confirmed notifications require the driver to acknowledge the notification. Unconfirmed notifications are not acknowledged. The driver supports both modes of operations, along with a COV disabled mode where all tags are polled.

### **COV Watchdog Tags**

The OPC quality of tags updated by COV notifications may be GOOD, even if the device has momentarily gone offline. Polled tags, by comparison, can quickly reveal a communications problem when an expected read response fails to arrive. When a poll fails, the driver will flag the device as being in an error state. The driver uses the device error state to set the quality of COV data. Therefore, users interested in monitoring just COV properties should consider polling for one additional property in the device. That polled tag will act as a watchdog for all COV data from that device.

#### Notes:

- The BACnet SubscribeCOV service will be used for properties with implicit COV support. The BACnet SubscribeCOVProperty service will be used for all other properties addressed with the COV address modifier.
- 2. If a COV subscription request fails for any reason, the driver will poll the device for the associated properties. A message will be placed in the server's Event Log indicating when this occurs.

# **Data Types Description**

Data Type	Description
Boolean	Single bit
Word	Unsigned 16-bit value
	bit 0 is the least significant bit
	bit 15 the most significant bit
Short	Signed 16-bit value
	h:h 0 :- hh - lh -:: f:h -: h
	bit 0 is the least significant bit
	bit 14 the most significant bit
	bit 15 is the sign bit
DWord	Unsigned 32-bit value
	bit 0 is the least significant bit
	bit 31 the most significant bit
Long	Signed 32 -bit value
	bit 0 is the least significant bit
	bit 30 the most significant bit
	bit 31 is the sign bit
Float	32-bit Floating point value
	bit 0 is the low bit
	bit 31 is the high bit
String	Null terminated ASCII string

# **Enumerated Data Types**

This driver expresses property values with enumerated BACnet data types as integers. The standard enumeration definitions given in the BACnet protocol specification are displayed below.

# **Enumerated BACnet Data Types**

**BACnetAction** 

**BACnetBackupState** 

**BACnetBinaryPV** 

**BACnetDeviceStatus** 

**BACnetEngineeringUnits** 

**BACnetEventState** 

**BACnetEventType** 

**BACnetFileAccessMethod** 

**BACnetLifeSafetyMode** 

**BACnetLifeSafetyOperation** 

 ${\color{red} \textbf{BACnetLifeSafetyState}}$ 

**BACnetMaintenance** 

**BACnetNotifyType** 

**BACnetObjectType** 

**BACnetPolarity** 

**BACnetProgramError** 

**BACnetProgramRequest** 

**BACnetProgramState** 

**BACnetReliability** 

**BACnetSegmentation** 

BACnetSilencedState

**BACnetVTClass** 

# **BACnetAction**

Value	Action
0	Direct
1	Reverse

# **BACnetBackupState**

Value	Event Type
0	Idle
1	Preparing for backup
2	Preparing for restore
3	Performing a backup
4	Performing a restore
5	Backup failure
6	Restore failure

# **BACnetBinaryPV**

Value	Binary Present Value
0	Inactive
1	Active

# **BACnetDeviceStatus**

Value	Device Status
0	Operational
1	Operational-Read Only
2	Download-required
3	Download-in-progress
4	Non-operational
5	Backup-in-progress

# ${\bf BACnetEngineeringUnits}$

# Acceleration

Value	Unit
166	Meters-per-second-per-second

### Area

Value	Unit
0	Square-meters
1	Square-feet
115	Square-inches
116	Square-centimeters

# Currency

Value	Unit
105	Currency1
106	Currency2
107	Currency3
108	Currency4
109	Currency5
110	Currency6
111	Currency7
112	Currency8
113	Currency9
114	Currency10

# Electrical

Value	Unit
2	Milliamperes
3	Amperes
4	Ohms
5	Volts

Value	Unit
6	Kilo-volts
7	Mega-volts
8	Volt-amperes
9	Kilo-volt-amperes
10	Mega-volt-amperes
11	Volt-amperes-reactive
12	Kilo-volt-amperes-reactive
13	Mega-volt-amperes-reactive
14	Degrees-phase
15	Power-factor
122	Kilohms
123	Megohms
124	Millivolts
145	Milliohms
167	Amperes-per-meter
168	Amperes-per-square-meter
169	Ampere-square-meters
170	Farads
171	Henrys
172	Ohm-meters
173	Siemens
174	Siemens-per-meter
175	Teslas
176	Volts-per-degree-Kelvin
177	Volts-per-meter
178	Webers

# Energy

Value	Unit
16	Joules
17	Kilojoules
18	Watt-hours
19	Kilowatt-hours
20	Btus
21	Therms
22	Ton-hours
125	Kilojoules-per-kilogram
126	Megajoules
146	Megawatt-hours
147	Kilo-btus
148	Mega-btus

# Enthalpy

Value	Unit
23	Joules-per-kilogram-dry-air
24	Btus-per-pound-dry-air
117	Btus-per-pound
149	Kilojoules-per-kilogram-dry-air
150	Megajoules-per-kilogram-dry-air

# Entrophy

Value	Unit
127	Joules-per-degree-Kelvin
128	Joules-per-kilogram-degree-Kelvin
151	Kilojoules-per-degree-Kelvin

Value	Unit
152	Megajoules-per-degree-Kelvin

### **Force**

	Value	Unit
ſ	153	Newton

### Frequency

4	
Value	Unit
25	Cycles-per-hour
26	Cycles-per-minute
27	Hertz
129	Kilohertz
130	Megahertz
131	Per-hour

# Humidity

Value	Unit
28	Grams-of-water-per-kilogram-dry-air
29	Percent-relative-humidity

# Length

Value	Unit
30	Millimeters
31	Meters
32	Inches
33	Feet
118	Centimeters

# Light

· <del>9···</del>	
Value	Unit
34	Watts-per-square-foot
35	Watts-per-square-meter
36	Lumens
37	Luxes
38	Foot-candles
179	Candelas
180	Candelas-per-square-meter

# Mass

Value	Unit
39	Kilograms
40	Pounds-mass
41	Tons

# **Mass Flow**

Value	Unit
42	Kilograms-per-second
43	Kilograms-per-minute
44	Kilograms-per-hour
45	Pounds-mass-per-minute
46	Pounds-mass-per-hour
119	Pounds-mass-per-second
154	Grams-per-second
155	Grams-per-minute
156	Tons-per-hour

# Power

Value	Unit
47	Watts
48	Kilowatts
49	Megawatts
50	BTUs-per-hour
51	Horsepower
52	Tons-refrigeration
132	Milliwatts
157	Kilo-BTUs-per-hour

# Pressure

Value	Unit
53	Pascals
54	Kilopascals
55	Bars
56	Pounds-force-per-square-inch
57	Centimeters-of-water
58	Inches-of-water
59	Millimeters-of-mercury
60	Centimeters-of-mercury
61	Inches-of-mercury
133	Hectopascals
134	Millibars

# **Temperature**

Value	Unit
62	Degrees-Celsius
63	Degrees-Kelvin
64	Degrees-Fahrenheit
65	Degree-days-Celsius
66	Degree-days-Fahrenheit
120	Delta-Degrees-Fahrenheit
121	Delta-Degrees-Kelvin
181	Kelvins-per-hour
182	Kelvins-per-minute

# Time

Value	Unit
67	Years
68	Months
69	Weeks
70	Days
71	Hours
72	Minutes
73	Seconds
158	Hundredths-seconds
159	Milliseconds

# Torque

Value	Unit
160	Newton-meters

# Velocity

Value	Unit
74	Meters-per-second

Value	Unit
75	Kilometers-per-hour
76	Feet-per-second
77	Feet-per-minute
78	Miles-per-hour
161	Millimeters-per-second
162	Millimeters-per-minute
163	Meters-per-minute
164	Meters-per-hour

# Volume

Value	Unit
79	Cubic-feet
80	Cubic-meters
81	Imperial-gallons
82	Liters
83	Us-gallons

### **Volumetric Flow**

Value	Unit
84	Cubic-feet-per-minute
85	Cubic-meters-per-second
86	Imperial-gallons-per-minute
87	Liters-per-second
88	Liters-per-minute
89	Us-gallons-per-minute
135	Cubic-meters-per-hour
136	Liters-per-hour
142	Cubic-feet-per-second
165	Cubic-meters-per-minute

### Other

Value	Unit
90	Degrees-angular
91	Degrees-Celsius-per-hour
92	Degrees-Celsius-per-minute
93	Degrees-Fahrenheit-per-hour
94	Degrees-Fahrenheit-per-minute
95	No-units
96	Parts-per-million
97	Parts-per-billion
98	Percent
99	Percent-per-second
100	Per-minute
101	Per-second
102	Psi-per-Degree-Fahrenheit
103	Radians
104	Revolutions-per-minute
137	Kilowatt-hours-per-square-meter
138	Kilowatt-hours-per-square-foot
139	Megajoules-per-square-meter
140	Megajoules-per-square-foot
141	Watts-per-square-meter-Degree-Kelvin
143	Percent-obscuration-per-foot
144	Percent-obscuration-per-meter
183	Joule-seconds

Value	Unit
185	Square-meters-per-Newton
186	Kilogram-per-cubic-meter
187	Newton-seconds
188	Newtons-per-meter
189	Watts-per-meter-per-degree-Kelvin

# **BACnetEventState**

Value	Event State
0	Normal
1	Fault
2	Off-normal
3	High-limit
4	Low-limit Low-limit
5	Life-safety-alarm

# **BACnetEventType**

Value	Event Type
0	Change-of-bitstring
1	Change-of-state
2	Change-of-value
3	Command-failure
4	Floating-limit
5	Out-of-range
6	Complex-event-type
7	Buffer-ready
8	Change-of-life-safety

# **BACnetFileAccessMethod**

Value	Access Method
0	Record-access
1	Stream-access

# ${\bf BACnetLifeSafetyMode}$

Value	Life Safety Mode
0	Off
1	On
2	Test
3	Manned
4	Unmanned
5	Armed
6	Disarmed
7	Prearmed
8	Slow
9	Fast
10	Disconnected
11	Enabled
12	Disabled
13	Automatic-release-disabled
14	Default

# **BACnetLifeSafetyOperation**

Value	Life Safety Operation
0	None
1	Silence

Value	Life Safety Operation
2	Silence-audible
3	Silence-visible
4	Reset
5	Reset-alarm
6	Reset-fault
7	Unsilence
8	Unsilence-audible
9	Unsilence-visual

# ${\bf BACnetLifeSafetyState}$

Value	Life Safety State
0	Quiet
1	Pre-alarm
2	Alarm
3	Fault
4	Fault-pre-alarm
5	Fault-alarm
6	Not-ready
7	Active
8	Tamper
9	Test-alarm
10	Test-active
11	Test-fault
12	Test-fault-alarm
13	Holdup
14	Duress
15	Tamper-alarm
16	Abnormal
17	Emergency-power
18	Delayed
19	Blocked
20	Local-alarm
21	General-alarm
22	Supervisory
23	Test-supervisory

# **BACnetMaintenance**

Value	Maintenance
0	None
1	Periodic-test
2	Need-service-operational
3	Need-service-inoperative

# **BACnetNotifyType**

Value	Notify Type
0	Alarm
1	Event
2	Lack-notification

# BACnetObjectType

Value	Object Type
0	Analog-input
1	Analog-output
2	Analog-value

Value	Object Type
3	Binary-input
4	Binary-output
5	Binary-value
6	Calendar
7	Command
8	Device
9	Event-enrollment
10	File
11	Group
12	Loop
13	Multi-state-input
14	Multi-state-output
15	Notification-class
16	Program
17	Schedule
18	Averaging
19	Multi-state-value
20	Trend-log
21	Life-safety-point
22	Life-safety-zone

# **BACnetPolarity**

Value	Polarity
0	Normal
1	Reverse

# **BACnetProgramError**

Value	Program Error
0	Normal
1	Load-failed
2	Internal
3	Program
4	Other

# **BACnetProgramRequest**

Value	Program Request
0	Ready
1	Load
2	Run
3	Halt
4	Restart
5	Unload

# **BACnetProgramState**

Value	Program State
0	Idle
1	Loading
2	Running
3	Waiting
4	Halted
5	Unloading

# **BACnetReliability**

Value	Reliability
0	No-fault-detected
1	No-sensor
2	Over-range
3	Under-range
4	Open-loop
5	Shorted-loop
6	No-output
7	Unreliable-other
8	Process-error
9	Multi-state-fault
10	Configuration-error
12	Communication-failure

# **BACnetSegmentation**

Value	Segmentation
0	Segmented-both
1	Segmented-transmit
2	Segmented-receive
3	No-segmentation

# **BACnetSilencedState**

Value	Silenced State
0	Unsilenced
1	Audible-silenced
2	Visible-silenced
3	All-silenced

# **BACnetVTClass**

Value	VT Class
0	Default-terminal
1	Ansi-x3-64
2	Dec-vt52
3	Dec-vt100
4	Dec-vt220
5	Hp-700-94
6	Ibm-3130

### **Address Descriptions**

All addresses have three required files consisting of object type, object instance, and property identifier. Additional fields may be required for some properties. Many addresses may take optional fields.

#### **Basic Addresses (Primitive Data Types)**

Properties with primitive data types are addressed using the following format:

<object type>. <object instance>. <property identifier>

- The **object type** field contains a mnemonic from the list of supported BACnet objects.
- The **object instance** field is the numerical object instance. Object instances may range from 0 to 4194303.
- The **property identifier** field contains the mnemonic for a property that is a member of the selected object type.

See Also: BACnet/IP Objects

#### **BACnet Array and List Addresses**

Elements of arrays and lists are addressed using the following format:

<object type>.<object instance>.cproperty identifier>[index]

This data exists in array or list form in the BACnet/IP device, and not the OPC server. One tag must be configured for each array or list element. The data will not be presented to the OPC clients in array form because BACnet array and list elements may not have primitive data types. The driver will attempt to optimize reads of array data, meaning that it will generally read data for all referenced elements in a single transaction. BACnet lists must be read in their entirety, regardless of the number of elements needed. Element indices start at 1. The upper limit depends on both the property for arrays and the device configuration for lists.

### **Complex Addresses (Structured Data Types)**

Elements of structured data types are addressed using the following format:

 $<\!\!object\ type>.<\!\!object\ instance>.<\!\!property\ identifier>.<\!\!sub\ property\ 1>.<\!\!sub\ property\ 2>\dots$ 

• The **sub property n** fields are one of the mnemonics given in the links from the supported object types. For more information, refer to **BACnet/IP Objects**.

# **Address Modifiers**

Optional address modifiers may be added to alter the behavior of the driver. The property address and modifier must be separated by a single space character. The available address modifiers are as follows:

- **COV:** If this modifier is present, the driver will attempt to subscribe to change of value (COV) notifications for the addressed property. Use of COV notifications over polling can greatly reduce network traffic. The BACnet specification requires that certain properties must support COV, but does not demand that others cannot. A particular device may offer COV support for any property. This modifier is primarily for these non-standard COV properties. The driver can be configured to assume COV is to be used for certain standard COV properties, regardless of the presence of this modifier. This behavior can be turned on or off with the COV mode device setting. For more information, refer to the device's PICS statement.
- **RELINQUISH:** BACnet requires that a device execute writes according to a command priority. Once a write has been executed, the issuing application retains "command" over that property. That is, no other application can write to that property unless it uses a higher priority, or the "commanding" application "relinquishes" its command over the property. A tag with this address modifier can be used to relinquish command over the addressed property. Such tags are Write Only, and have a default data type of Boolean. The driver will issue a relinquish command request when any value is written to this tag. Command over other properties will not be affected.

See Also: BACnet/IP Objects

# **Addressing Examples**

The following examples assume an analog value object with instance number 100. For more information on the object, refer to **Analog Value**.

- AnalogValue.100.PresentValue addresses the Present Value property. Since this property has
   "implicit COV," the driver may subscribe to COV notifications of this property or continuously poll for its
   current value.
- 2. **AnalogValue.100.OutOfService COV** addresses the **Out Of Service** property. The COV address modifier is used to tell the driver that COV reporting can be used for this property, even though this property does not normally support COV.
- AnalogValue.100.PresentValue RELINQUISH address is used to create a Write Only tag for relinquishing the driver's command over the Present Value property. For more information, refer to Command Settings.
- 4. AnalogValue.100.PriorityArray [4] addresses element 4 of the Priority Array.
- 5. **AnalogValue.100.EventEnable.ToFault** addresses the **To Fault** element of the **Event Enable** bit string property.
- 6. **AnalogValue.100.EventEnable** addresses all bits of the Event Enable bit string property, packed as Word value. Only the lowest 3 bits of the Word will be meaningful in this case. These will be **ToOffNormal**, **ToFault**, and **ToNormal** respectively.
- 7. **AnalogValue.100.ObjectIdentifier.ObjectInstance** addresses the **Object Instance** member of the **Object Identifier** property structure.
- 8. **AnalogValue.100.ObjectIdentifier**addresses the Object Identifier property structure, and packs its member values into a single DWord value. The high 10 bits will be the **Object Type** member, and the low 22 bits will be the Object Instance member.

**Note:** For more information on enabling COV in the BACnet/IP Driver, refer to **COV Notifications** and **COV Settings**.

#### **BACnet/IP Objects**

For more information on a specific BACnet/IP object, select a link from the list below.

**Analog Input** 

Analog Output

**Analog Value** 

Averaging

**Binary Input** 

**Binary Output** 

**Binary Value** 

Calendar

Command Device

**Event Enrollment** 

File

Group

Life Safety Point

Life Safety Zone

Loop

**Multi-State Input** 

Multi-State Output

Multi-State Value Notification Class

Program

**Schedule** 

Trend Log

# **Analog Input**

The following table describes the object's supported properties. The Access column specifies the default access permission for tags. To accommodate non-standard implementations of BACnet, tags may be given Read/Write access unless noted otherwise. The COV column specifies whether the driver considers the property to have implicit Change Of Value (COV) notification capability; that is, whether the BACnet specification requires the property to support COV. For some properties, COV support depends on implementation. The "COV" modifier must be added to the tag's address for use. For more information, refer to COV Settings.

**Note:** The length of the array property will be specified by [m], where m is the number of supported elements (according to the BACnet specification). The BACnet array properties that do not have a length specified by the BACnet standard will be designated by [N]. This means the length of the property array depends on the BACnet device. For more information, refer to **Addressing Examples**.

<b>Property Mnemonic</b>	BACnet Data Type	OPC Data Type	Access	cov
AckedTransitions**	BACnetEventTransitionBits	Word, Short	Read Only	No
.ToFault		Boolean		
.ToNormal		Boolean		
.ToOffNormal	last.	Boolean	5 104/ 11	<u> </u>
COVIncrement	REAL	Float	Read/Write	No
Deadband	REAL	Float	Read/Write	No
Description	CharacterString	String	Read Only	No
DeviceType	CharacterString	String	Read Only	No
EventEnable**	BACnetEventTransitionBits	Word, Short	Read/Write	No
.ToFault		Boolean		
.ToNormal		Boolean		
.ToOffNormal		Boolean		
EventState	BACnetEventState***	<b>DWord</b> , Long	Read Only	No
EventTimeStamps[3]	Array of Timestamp	String	Read Only*	No
HighLimit	REAL	Float	Read Only	No
LimitEnable**	BACnetLimitEnable	Word, Short	Read/Write	No
.HighLimitEnable		Boolean		
.LowLimitEnable		Boolean		
LowLimit	REAL	Float	Read Only	No
MaxPresValue	REAL	Float	Read Only	No
MinPresValue	REAL	Float	Read Only	No
NotificationClass	Unsigned	<b>DWord</b> , Long	Read Only	No
NotifyType	BACnetNotifyType***	<b>DWord</b> , Long	Read Only	No
ObjectIdentifier	BACnetObjectIdentifier	<b>DWord</b> , Long	Read Only*	No
.ObjectInstance		<b>DWord</b> , Long		
.ObjectType		<b>DWord</b> , Long		
ObjectName	CharacterString	String	Read Only	No
ObjectType	BACnetObjectType***	DWord, Long	Read Only*	No
OutOfService	Boolean	Boolean	Read/Write	No
PresentValue	REAL	Float	Read/Write	Yes
ProfileName	CharacterString	String	Read Only	No
Reliability	BACnetReliability***	DWord, Long	Read Only	No
Resolution	REAL	Float	Read Only	No
StatusFlags**	BACnetStatusFlags	Word, Short	Read Only	Yes
Statusi iags · ·	DACHELStatusi lays	word, Short	Keau Offig	165
.Fault		Boolean		
.InAlarm		Boolean		
.OutOfService		Boolean		
.Overridden		Boolean		

Property Mnemonic	BACnet Data Type	OPC Data Type	Access	cov
TimeDelay	Unsigned	<b>DWord</b> , Long	Read/Write	No
Units	BACnetEngineeringUnits***	DWord, Long	Read Only	No
UpdateInterval	Unsigned	<b>DWord</b> , Long	Read/Write	No

<sup>\*</sup>May not be made writable.

**Note:** Object Identifier may be viewed as a packed DWord value (high 10 bits are the object type and low 22 bits are the object instance) or as individual tags for object type and instance using optional sub-property fields.

#### **Priority Array Elements**

Priority Array elements may be "NULL" or the numerical command value currently in effect. The array element index may range from 1 to 16, inclusive.

# **Analog Output**

The following table describes the object's supported properties. The Access column specifies the default access permission for tags. To accommodate non-standard implementations of BACnet, tags may be given Read/Write access unless noted otherwise. The COV column specifies whether the driver considers the property to have implicit Change Of Value (COV) notification capability; that is, whether the BACnet specification requires the property to support COV. For some properties, COV support depends on implementation. The "COV" modifier must be added to the tag's address for use. For more information, refer to COV Settings.

**Note:** The length of the array property will be specified by [m], where m is the number of supported elements (according to the BACnet specification). The BACnet array properties that do not have a length specified by the BACnet standard will be designated by [N]. This means the length of the property array depends on the BACnet device. For more information, refer to **Addressing Examples**.

Property Mnemonic	BACnet Data Type	OPC Data Type	Access	cov
AckedTransitions***	BACnetEventTransitionBits	Word, Short	Read Only	No
.ToFault		Boolean		
.ToNormal		Boolean		
.ToOffNormal		Boolean		
COVIncrement	REAL	Float	Read/Write	No
Deadband	REAL	Float	Read/Write	No
Description	CharacterString	String	Read Only	No
DeviceType	CharacterString	String	Read Only	No
EventEnable***	BACnetEventTransitionBits	Word, Short	Read/Write	No
.ToFault		Boolean		
.ToNormal		Boolean		
.ToOffNormal		Boolean		
EventState	BACnetEventState****	<b>DWord</b> , Long	Read Only	No
EventTimestamps[3]	Array of Timestamp	String	Read Only*	No
HighLimit	REAL	Float	Read Only	No
LimitEnable***	BACnetLimitEnable	Word, Short	Read/Write	No
.HighLimitEnable		Boolean		
.LowLimitEnable		Boolean		
LowLimit	REAL	Float	Read Only	No
MaxPresValue	REAL	Float	Read Only	No
MinPresValue	REAL	Float	Read Only	No
NotificationClass	Unsigned	<b>DWord</b> , Long	Read Only	No

<sup>\*\*</sup>Bit string types may be viewed as a packed Word value, whose actual number of meaningful bits will depend on specific property. They may also be viewed as individual bits using optional sub-property fields.

<sup>\*\*\*</sup>Properties with enumerated BACnet Data Types are expressed as integer values. For standard interpretations, refer to **Enumerated Data Types**.

Property Mnemonic	BACnet Data Type	OPC Data Type	Access	cov
NotifyType	BACnetNotifyType****	<b>DWord</b> , Long	Read Only	No
ObjectIdentifier**	BACnetObjectIdentifier	<b>DWord</b> , Long	Read Only*	No
.ObjectInstance .ObjectType		<b>DWord</b> , Long <b>DWord</b> , Long		
ObjectName	CharacterString	String	Read Only	No
ObjectType	BACnetObjectType****	<b>DWord</b> , Long	Read Only*	No
OutOfService	Boolean	Boolean	Read/Write	No
PresentValue	REAL	Float	Read/Write	Yes
PriorityArray[16]	Array of BACnetPriorityArray	String	Read Only*	No
ProfileName	CharacterString	String	Read Only	No
Reliability	BACnetReliability****	<b>DWord</b> , Long	Read Only	No
RelinquishDefault	REAL	Float	Read/Write	No
Resolution	REAL	Float	Read Only	No
StatusFlags***	BACnetStatusFlags	Word, Short	Read Only	Yes
.Fault .InAlarm .OutOfService .Overridden		Boolean Boolean Boolean Boolean		
TimeDelay	Unsigned	<b>DWord</b> , Long	Read/Write	No
Units	BACnetEngineeringUnits****	<b>DWord</b> , Long	Read Only	No

<sup>\*</sup>May not be made writable.

Priority Array elements may be "NULL" or the numerical command value currently in effect. The array element index may range from 1 to 16, inclusive.

# **Analog Value**

The following table describes the object's supported properties. The Access column specifies the default access permission for tags. To accommodate non-standard implementations of BACnet, tags may be given Read/Write access unless noted otherwise. The COV column specifies whether the driver considers the property to have implicit Change Of Value (COV) notification capability; that is, whether the BACnet specification requires the property to support COV. For some properties, COV support depends on implementation. The "COV" modifier must be added to the tag's address for use. For more information, refer to COV Settings.

**Note:** The length of the array property will be specified by [m], where m is the number of supported elements (according to the BACnet specification). The BACnet array properties that do not have a length specified by the BACnet standard will be designated by [N]. This means the length of the property array depends on the BACnet device. For more information, refer to **Addressing Examples**.

<b>Property Mnemonic</b>	BACnet Data Type	OPC Data Type	Access	COV
AckedTransitions***	BACnetEventTransitionBits	Word, Short	Read Only	No
.ToFault .ToNormal .ToOffNormal		Boolean Boolean Boolean		

<sup>\*\*</sup>Object Identifier may be viewed as a packed DWord value (high 10 bits are the object type and low 22 bits are the object instance) or as individual tags for object type and instance using optional sub-property fields.

<sup>\*\*\*</sup>Bit string types may be viewed as a packed Word value, whose actual number of meaningful bits will depend on specific property. They may also be viewed as individual bits using optional sub-property fields.

<sup>\*\*\*\*</sup>Properties with enumerated BACnet Data Types are expressed as integer values. For standard interpretations, refer to **Enumerated Data Types**.

Property Mnemonic	BACnet Data Type	OPC Data Type	Access	cov
COVIncrement	REAL	Float	Read/Write	No
Deadband	REAL	Float	Read/Write	No
Description	CharacterString	String	Read Only	No
EventEnable***	BACnetEventTransitionBits	Word, Short	Read/Write	No
.ToFault .ToNormal .ToOffNormal		Boolean Boolean Boolean		
EventState	BACnetEventState****	<b>DWord</b> , Long	Read Only	No
EventTimeStamps[3]	Array of TimeStamp	String	Read Only*	No
HighLimit	REAL	Float	Read Only	No
LimitEnable***	BACnetLimitEnable	Word, Short	Read/Write	No
.HighLimitEnable .LowLimitEnable		Boolean Boolean		
LowLimit	REAL	Float	Read Only	No
NotificationClass	Unsigned	<b>DWord</b> , Long	Read Only	No
NotifyType	BACnetNotifyType****	<b>DWord</b> , Long	Read Only	No
ObjectIdentifier**	BACnetObjectIdentifier	<b>DWord</b> , Long	Read Only*	No
.ObjectInstance .ObjectType		<b>DWord</b> , Long <b>DWord</b> , Long		
ObjectName	CharacterString	String	Read Only	No
ObjectType	BACnetObjectType****	<b>DWord</b> , Long	Read Only*	No
OutOfService	Boolean	Boolean	Read/Write	No
PresentValue	REAL	Float	Read/Write	Yes
PriorityArray[16]	Array of BACnetPriorityArray	String	Read Only*	No
ProfileName	CharacterString	String	Read Only	No
Reliability	BACnetReliability****	<b>DWord</b> , Long	Read Only	No
RelinquishDefault	REAL	Float	Read/Write	No
StatusFlags***	BACnetStatusFlags	Word, Short	Read Only	Yes
.Fault .InAlarm .OutOfService .Overridden		Boolean Boolean Boolean Boolean		
TimeDelay	Unsigned	<b>DWord</b> , Long	Read/Write	No
Units	BACnetEngineeringUnits****	<b>DWord</b> , Long	Read Only	No

<sup>\*</sup>May not be made writable.

Priority Array elements may be "NULL" or the numerical command value currently in effect. The array element index may range from 1 to 16, inclusive.

# **Averaging**

The following table describes the object's supported properties. The Access column specifies the default access permission for tags. To accommodate non-standard implementations of BACnet, tags may be given Read/Write access unless noted otherwise.

<sup>\*\*</sup>Object Identifier may be viewed as a packed DWord value (high 10 bits are the object type and low 22 bits are the object instance) or as individual tags for object type and instance using optional sub-property fields.

<sup>\*\*\*</sup>Bit string types may be viewed as a packed Word value, whose actual number of meaningful bits will depend on specific property. They may also be viewed as individual bits using optional sub-property fields.

<sup>\*\*\*\*</sup>Properties with enumerated BACnet Data Types are expressed as integer values. For standard interpretations, refer to **Enumerated Data Types**.

#### Notes:

- 1. The length of the array property will be specified by [m], where m is the number of supported elements (according to the BACnet specification). The BACnet array properties that do not have a length specified by the BACnet standard will be designated by [N]. This means the length of the property array depends on the BACnet device. For more information, refer to **Addressing Examples**.
- 2. Implicit Change of Value (COV) notifications are not supported for this object. For more information on devices with explicit COV support, refer to **COV Notifications**.

See Also: Address Descriptions

Property Mnemonic	BACnet Data Type	OPC Data Type	Access
AttemptedSamples	Unsigned	<b>DWord</b> , Long	Read Only
AverageValue	REAL	Float	Read Only
Description	CharacterString	String	Read Only
MaximumValue	REAL	Float	Read Only
MaximumValueTimestamp	BACnetDateTime	String	Read Only*
MinimumValue	REAL	Float	Read Only
MinimumValueTimestamp	BACnetDateTime	String	Read Only*
ObjectIdentifier**	BACnetObjectIdentifier	<b>DWord</b> , Long	Read Only*
.ObjectInstance .ObjectType		<b>DWord</b> , Long <b>DWord</b> , Long	
ObjectName	CharacterString	String	Read Only
ObjectType	BACnetObjectType***	<b>DWord</b> , Long	Read Only*
ProfileName	CharacterString	String	Read Only
ValidSamples	Unsigned	<b>DWord</b> , Long	Read Only
VarianceValue	REAL	Float	Read Only
WindowInterval	Unsigned	<b>DWord</b> , Long	Read/Write
WindowSamples	Unsigned	<b>DWord</b> , Long	Read/Write

<sup>\*</sup>May not be made writable.

**Note:** Bit string types may be viewed as a packed Word value, whose actual number of meaningful bits will depend on specific property. They may also be viewed as individual bits using optional sub-property fields.

### **Priority Array Elements**

Priority Array elements may be "NULL" or the numerical command value currently in effect. The array element index may range from 1 to 16, inclusive.

## **Binary Input**

The following table describes the object's supported properties. The Access column specifies the default access permission for tags. To accommodate non-standard implementations of BACnet, tags may be given Read/Write access unless noted otherwise. The COV column specifies whether the driver considers the property to have implicit Change Of Value (COV) notification capability; that is, whether the BACnet specification requires the property to support COV. For some properties, COV support depends on implementation. The "COV" modifier must be added to the tag's address for use. For more information, refer to COV Settings.

**Note:** The length of the array property will be specified by [m], where m is the number of supported elements (according to the BACnet specification). The BACnet array properties that do not have a length specified by the BACnet standard will be designated by [N]. This means the length of the property array depends on the BACnet device. For more information, refer to **Addressing Examples**.

<sup>\*\*</sup>Object Identifier may be viewed as a packed DWord value (high 10 bits are the object type and low 22 bits are the object instance) or as individual tags for object type and instance using optional sub-property fields.

<sup>\*\*\*</sup>Properties with enumerated BACnet Data Types are expressed as integer values. For standard interpretations, refer to **Enumerated Data Types**.

Property Mnemonic	BACnet Data Type	OPC Data Type	Access	COV
AckedTransitions***	BACnetEventTransitionBits	Word, Short	Read Only	No
u				
.ToFault		Boolean		
.ToNormal .ToOffNormal		Boolean Boolean		
ActiveText	CharacterString	String	Read Only	No
AlarmValue	BACnetBinaryPV****	Boolean	Read/Write	No
ChangeOfStateCount	Unsigned	DWord, Long	Read/Write	No
ChangeOfStateTime	BACnetDataTime	String	Read Only*	No
			<u>'</u>	
Description	CharacterString	String	Read Only	No
DeviceType	CharacterString	String	Read Only	No
ElapsedActiveTime	Unsigned	<b>DWord</b> , Long	Read Only	No
EventEnable***	BACnetEventTransitionBits	Word, Short	Read/Write	No
.ToFault		Boolean		
.ToNormal		Boolean		
.ToOffNormal		Boolean		
EventState	BACnetEventState****	<b>DWord</b> , Long	Read Only	No
EventTimeStamps[3]	Array of TimeStamp	String	Read Only*	No
InactiveText	CharacterString	String	Read Only	No
NotificationClass	Unsigned	<b>DWord</b> , Long	Read Only	No
NotifyType	BACnetNotifyType****	<b>DWord</b> , Long	Read Only	No
ObjectIdentifier**	BACnetObjectIdentifier	DWord, Long	Read Only*	No
			'	
.ObjectInstance		<b>DWord</b> , Long		
.ObjectType		<b>DWord</b> , Long		
ObjectName	CharacterString	String	Read Only	No
ObjectType	BACnetObjectType****	<b>DWord</b> , Long	Read Only*	No
OutOfService	Boolean	Boolean	Read/Write	No
Polarity	BACnetPolarity****	Boolean	Read/Write	No
PresentValue	BACnetBinaryPV****	Boolean	Read/Write	Yes
ProfileName	CharacterString	String	Read Only	No
Reliability	BACnetReliability****	<b>DWord</b> , Long	Read Only	No
StatusFlags***	BACnetStatusFlags	Word, Short	Read Only	Yes
.Fault		Boolean		
.InAlarm		Boolean		
.OutOfService		Boolean		
.Overridden		Boolean		
TimeDelay	Unsigned	<b>DWord</b> , Long	Read/Write	No
TimeOfActiveTimeReset	BACnetDateTime	String	Read Only*	No
TimeOfStateCountReset	BACnetDateTime	String	Read Only*	No

<sup>\*</sup>May not be made writable.

Priority Array elements may be "NULL" or the numerical command value currently in effect. The array element index may range from 1 to 16, inclusive.

<sup>\*\*</sup>Object Identifier may be viewed as a packed DWord value (high 10 bits are the object type and low 22 bits are the object instance) or as individual tags for object type and instance using optional sub-property fields.

<sup>\*\*\*</sup>Bit string types may be viewed as a packed Word value, whose actual number of meaningful bits will depend on specific property. They may also be viewed as individual bits using optional sub-property fields.

<sup>\*\*\*\*</sup>Properties with enumerated BACnet Data Types are expressed as integer values. For standard interpretations, refer to **Enumerated Data Types**.

# **Binary Output**

The following table describes the object's supported properties. The Access column specifies the default access permission for tags. To accommodate non-standard implementations of BACnet, tags may be given Read/Write access unless noted otherwise. The COV column specifies whether the driver considers the property to have implicit Change Of Value (COV) notification capability; that is, whether the BACnet specification requires the property to support COV. For some properties, COV support depends on implementation. The "COV" modifier must be added to the tag's address for use. For more information, refer to COV Settings.

**Note:** The length of the array property will be specified by [m], where m is the number of supported elements (according to the BACnet specification). The BACnet array properties that do not have a length specified by the BACnet standard will be designated by [N]. This means the length of the property array depends on the BACnet device. For more information, refer to **Addressing Examples**.

Property Mnemonic	BACnet Data Type	OPC Data Type	Access	COV
AckedTransitions***	BACnetEventTransitionBits	Word, Short	Read Only	No
.ToFault		Boolean		
.ToNormal		Boolean		
.ToOffNormal		Boolean	D 101	<u> </u>
ActiveText	CharacterString	String	Read Only	No
ChangeOfStateCount	Unsigned	<b>DWord</b> , Long	Read/Write	No
ChangeOfStateTime	BACnetDateTime	String	Read Only*	No
Description	CharacterString	String	Read Only	No
DeviceType	CharacterString	String	Read Only	No
ElapsedActiveTime	Unsigned	<b>DWord</b> , Long	Read Only	No
EventEnable***	BACnetEventTransitionBits	Word, Short	Read/Write	No
.ToFault		Boolean		
.ToNormal		Boolean		
.ToOffNormal		Boolean		
EventState	BACnetEventState****	<b>DWord</b> , Long	Read Only	No
EventTimeStamps[3]	Array of TimeStamp	String	Read Only*	No
FeedbackValue	BACnetBinaryPV****	Boolean	Read/Write	No
InactiveText	CharacterString	String	Read Only	No
MinimumOffTime	Unsigned	<b>DWord</b> , Long	Read Only	No
MinimumOnTime	Unsigned	<b>DWord</b> , Long	Read Only	No
NotificationClass	Unsigned	<b>DWord</b> , Long	Read Only	No
NotifyType	BACnetNotifyType****	<b>DWord</b> , Long	Read Only	No
ObjectIdentifier**	BACnetObjectIdentifier	<b>DWord</b> , Long	Read Only*	No
.ObjectInstance		<b>DWord</b> , Long		
.ObjectType		<b>DWord</b> , Long		
ObjectName	CharacterString	String	Read Only	No
ObjectType	BACnetObjecType****	DWord, Long	Read Only*	No
OutOfService	Boolean	Boolean	Read/Write	No
Polarity	BACnetPolarity****	Boolean	Read/Write	No
PresentValue	BACnetBinaryPV****	Boolean	Read/Write	Yes
PriorityArray[16]	Array of BACnetPriorityArray	String	Read Only*	No
ProfileName	CharacterString			No
		String	Read Only	
Reliability	BACnetReliability****	DWord, Long	Read Only	No
RelinquishDefault	BACnetBinaryPV****	Boolean	Read/Write	No
StatusFlags***	BACnetStatusFlags	Word, Short	Read Only	Yes
.Fault		Boolean		
.InAlarm		Boolean		
.OutOfService		Boolean		
.Overridden		Boolean		
TimeDelay	Unsigned	<b>DWord</b> , Long	Read/Write	No

Property Mnemonic	BACnet Data Type	OPC Data Type	Access	cov
TimeOfActiveTimeReset	BACnetDateTime	String	Read Only*	No
TimeOfStateCountReset	BACnetDateTime	String	Read Only*	No

<sup>\*</sup>May not be made writable.

- \*\*Object Identifier may be viewed as a packed DWord value (high 10 bits are the object type and low 22 bits are the object instance) or as individual tags for object type and instance using optional sub-property fields.
- \*\*\*Bit string types may be viewed as a packed Word value, whose actual number of meaningful bits will depend on specific property. They may also be viewed as individual bits using optional sub-property fields.
- \*\*\*\*Properties with enumerated BACnet Data Types are expressed as integer values. For standard interpretations, refer to **Enumerated Data Types**.

Priority Array elements may be "NULL" or the numerical command value currently in effect. The array element index may range from 1 to 16, inclusive.

# **Binary Value**

The following table describes the object's supported properties. The Access column specifies the default access permission for tags. To accommodate non-standard implementations of BACnet, tags may be given Read/Write access unless noted otherwise. The COV column specifies whether the driver considers the property to have implicit Change Of Value (COV) notification capability; that is, whether the BACnet specification requires the property to support COV. For some properties, COV support depends on implementation. The "COV" modifier must be added to the tag's address for use. For more information, refer to COV Settings.

**Note:** The length of the array property will be specified by [m], where m is the number of supported elements (according to the BACnet specification). The BACnet array properties that do not have a length specified by the BACnet standard will be designated by [N]. This means the length of the property array depends on the BACnet device. For more information, refer to **Addressing Examples**.

Property Mnemonic	BACnet Data Type	OPC Data Type	Access	cov
AckedTransitions***	BACnetEventTransitionBits	Word, Short	Read Only	No
.ToFault		Boolean		
.ToNormal		Boolean		
.ToOffNormal		Boolean		
ActiveText	CharacterString	String	Read Only	No
AlarmValue	<b>BACnetBinaryPV</b> ****	Boolean	Read/Write	No
ChangeOfStateCount	Unsigned	<b>DWord</b> , Long	Read/Write	No
ChangeOfStateTime	BACnetDateTime	String	Read Only*	No
Description	CharacterString	String	Read Only	No
ElapsedActiveTime	Unsigned	<b>DWord</b> , Long	Read Only	No
EventEnable***	BACnetEventTransitionBits	Word, Short	Read/Write	No
.ToFault		Boolean		
.ToNormal		Boolean		
.ToOffNormal		Boolean		
EventState	<b>BACnetEventState</b> ****	<b>DWord</b> , Long	Read Only	No
EventTimeStamps[3]	Array of TimeStamp	String	Read Only*	No
InactiveText	CharacterString	String	Read Only	No
MinimumOffTime	Unsigned	<b>DWord</b> , Long	Read Only	No
MinimumOnTime	Unsigned	<b>DWord</b> , Long	Read Only	No
NotificationClass	Unsigned	<b>DWord</b> , Long	Read Only	No
NotifyType	BACnetNotifyType****	<b>DWord</b> , Long	Read Only	No
ObjectIdentifier**	BACnetObjectIdentifier	<b>DWord</b> , Long	Read Only*	No

Property Mnemonic	BACnet Data Type	OPC Data Type	Access	cov
.ObjectInstance		<b>DWord</b> , Long		
.ObjectType		<b>DWord</b> , Long		
ObjectName	CharacterString	String	Read Only	No
ObjectType	BACnetObjectType****	<b>DWord</b> , Long	Read Only*	No
OutOfService	Boolean	Boolean	Read/Write	No
PresentValue	BACnetBinaryPV****	Boolean	Read/Write	Yes
PriorityArray[16]	Array of BACnetPriorityArray	String	Read Only*	No
ProfileName	CharacterString	String	Read Only	No
Reliability	BACnetReliability****	<b>DWord</b> , Long	Read Only	No
RelinquishDefault	BACnetBinaryPV****	Boolean	Read/Write	No
StatusFlags***	BACnetStatusFlags	Word, Short	Read Only	Yes
.Fault .InAlarm .OutOfService .Overridden		Boolean Boolean Boolean Boolean		
TimeDelay	Unsigned	<b>DWord</b> , Long	Read/Write	No
TimeOfActiveTimeReset	BACnetDateTime	String	Read Only*	No
TimeOfStateCountReset	BACnetDateTime	String	Read Only*	No

<sup>\*</sup>May not be made writable.

Priority Array elements may be "NULL" or the numerical command value currently in effect. The array element index may range from 1 to 16, inclusive.

### Calendar

The following table describes the object's supported properties. The Access column specifies the default access permission for tags. To accommodate non-standard implementations of BACnet, tags may be given Read/Write access unless noted otherwise.

#### Notes:

- 1. The length of the array property will be specified by [m], where m is the number of supported elements (according to the BACnet specification). The BACnet array properties that do not have a length specified by the BACnet standard will be designated by [N]. This means the length of the property array depends on the BACnet device. For more information, refer to **Addressing Examples**.
- 2. Implicit Change of Value (COV) notifications are not supported for this object. For more information on devices with explicit COV support, refer to **COV Notifications**.

Property Mnemonic	BACnet Data Type	OPC Data Type	Access
DateList[N]	CalendarEntry	String	Read Only*
DateList**	List of CalendarEntry	String	Read/Write
Description	CharacterString	String	Read Only
ObjectIdentifier***	BACnetObjectIdentifier	<b>DWord</b> , Long	Read Only*
.ObjectInstance		<b>DWord</b> , Long	

<sup>\*\*</sup>Object Identifier may be viewed as a packed DWord value (high 10 bits are the object type and low 22 bits are the object instance) or as individual tags for object type and instance using optional sub-property fields.

<sup>\*\*\*</sup>Bit string types may be viewed as a packed Word value, whose actual number of meaningful bits will depend on specific property. They may also be viewed as individual bits using optional sub-property fields.

<sup>\*\*\*\*</sup>Properties with enumerated BACnet Data Types are expressed as integer values. For standard interpretations, refer to **Enumerated Data Types**.

Property Mnemonic	BACnet Data Type	OPC Data Type	Access
.ObjectType		<b>DWord</b> , Long	
ObjectName	CharacterString	String	Read Only
ObjectType	BACnetObjectType****	<b>DWord</b> , Long	Read Only*
PresentValue	Boolean	Boolean	Read/Write
ProfileName	CharacterString	String	Read Only

<sup>\*</sup>May not be made writable.

**Note:** Bit string types may be viewed as a packed Word value, whose actual number of meaningful bits will depend on specific property. They may also be viewed as individual bits using optional sub-property fields.

#### **Priority Array Elements**

Priority Array elements may be "NULL" or the numerical command value currently in effect. The array element index may range from 1 to 16, inclusive.

### Command

The following table describes the object's supported properties. The Access column specifies the default access permission for tags. To accommodate non-standard implementations of BACnet, tags may be given Read/Write access unless noted otherwise.

### Notes:

- The length of the array property will be specified by [m], where m is the number of supported elements
  (according to the BACnet specification). The BACnet array properties that do not have a length specified
  by the BACnet standard will be designated by [N]. This means the length of the property array depends
  on the BACnet device. For more information, refer to Addressing Examples.
- 2. Implicit Change of Value (COV) notifications are not supported for this object. For more information on devices with explicit COV support, refer to **COV Notifications**.

Property Mnemonic	BACnet Data Type	OPC Data Type	Access
ActionText[N]	Array of CharacterString	String	Read/Write
AllWritesSuccessful	Boolean	Boolean	Read Only
Description	CharacterString	String	Read Only
InProcess	Boolean	Boolean	Read Only
ObjectIdentifier**	BACnetObjectIdentifier	<b>DWord</b> , Long	Read Only*
.ObjectInstance .ObjectType		<b>DWord</b> , Long <b>DWord</b> , Long	
ObjectName	CharacterString	String	Read Only
ObjectType	BACnetObjectType***	<b>DWord</b> , Long	Read Only*
PresentValue	Unsigned	<b>DWord</b> , Long	Read/Write
ProfileName	CharacterString	String	Read Only

<sup>\*</sup>May not be made writable.

<sup>\*\*</sup>When without an array specifier, the DateList property represents the entire DateList as a formatted string. When with an array specifier, the DateList property is deprecated and included for legacy server project support. New projects should use the DateList property without an array specifier. For more information, refer to <a href="DateListString">DateList String Format</a>.

<sup>\*\*\*</sup>Object Identifier may be viewed as a packed DWord value (high 10 bits are the object type and low 22 bits are the object instance) or as individual tags for object type and instance using optional sub-property fields.

<sup>\*\*\*\*</sup>Properties with enumerated BACnet Data Types are expressed as integer values. For standard interpretations, refer to **Enumerated Data Types**.

\*\*Object Identifier may be viewed as a packed DWord value (high 10 bits are the object type and low 22 bits are the object instance) or as individual tags for object type and instance using optional sub-property fields.

\*\*\*Properties with enumerated BACnet Data Types are expressed as integer values. For standard interpretations, refer to **Enumerated Data Types**.

**Note:** Bit string types may be viewed as a packed Word value, whose actual number of meaningful bits will depend on specific property. They may also be viewed as individual bits using optional sub-property fields.

#### **Priority Array Elements**

Priority Array elements may be "NULL" or the numerical command value currently in effect. The array element index may range from 1 to 16, inclusive.

### **Device**

The following table describes the object's supported properties. The Access column specifies the default access permission for tags. To accommodate non-standard implementations of BACnet, tags may be given Read/Write access unless noted otherwise.

#### Notes:

- 1. The length of the array property will be specified by [m], where m is the number of supported elements (according to the BACnet specification). The BACnet array properties that do not have a length specified by the BACnet standard will be designated by [N]. This means the length of the property array depends on the BACnet device. For more information, refer to **Addressing Examples**.
- 2. Implicit Change of Value (COV) notifications are not supported for this object. For more information on devices with explicit COV support, refer to **COV Notifications**.

Property Mnemonic	BACnet Data Type	OPC Data Type	Access
APDUSegmentTimeout	Unsigned	<b>DWord</b> , Long	Read/Write
APDUTimeout	Unsigned	<b>DWord</b> , Long	Read/Write
ApplicationSoftwareVersion	CharacterString	String	Read Only
BackupFailureTimeout	Unsigned	Word, Short	Read Only
ConfigurationFiles[N]	Array of ObjectIdentifier	<b>DWord</b> , Long	Read Only
DatabaseRevision	Unsigned	<b>DWord</b> , Long	Read Only
DaylightSavingsStatus	Boolean	Boolean	Read Only
Description	CharacterString	String	Read Only
FirmwareRevision	CharacterString	String	Read Only
LastRestoreTime	BACnetDateTime	String	Read Only*
LocalDate	Date	String	Read Only*
LocalTime	Time	String	Read Only*
Location	CharacterString	String	Read Only
MaxAPDULengthAccepted	Unsigned	<b>DWord</b> , Long	Read/Write
MaxInfoFrames	Unsigned	<b>DWord</b> , Long	Read Only
MaxMaster	Unsigned	<b>DWord</b> , Long	Read Only
MaxSegmentsAccepted	Unsigned	<b>DWord</b> , Long	Read Only
ModelName	CharacterString	String	Read Only
NumberOfAPDURetries	Unsigned	<b>DWord</b> , Long	Read/Write
ObjectIdentifier**	BACnetObjectIdentifier	<b>DWord</b> , Long	Read Only*
.ObjectInstance .ObjectType		<b>DWord</b> , Long <b>DWord</b> , Long	
ObjectList[N]	Array of ObjectIdentifier	<b>DWord</b> , Long	Read Only*
ObjectName	CharacterString	String	Read Only
ObjectType	BACnetObjectType***	<b>DWord</b> , Long	Read Only*
ProfileName	CharacterString	String	Read Only
ProtocolRevision	Unsigned	<b>DWord</b> , Long	Read Only

Property Mnemonic	BACnet Data Type	OPC Data Type	Access
ProtocolVersion	Unsigned	<b>DWord</b> , Long	Read Only
SegmentationSupported	BACnetSegmentation ***	DWord, Long	Read Only
SystemStatus	BACnetDeviceStatus***	<b>DWord</b> , Long	Read/Write
UTCOffset	INTEGER	Long, Word	Read Only
VendorIdentifier	Unsigned	Word, Short	Read Only
VendorName	CharacterString	String	Read Only

<sup>\*</sup>May not be made writable.

**Note:** Bit string types may be viewed as a packed Word value, whose actual number of meaningful bits will depend on specific property. They may also be viewed as individual bits using optional sub-property fields.

### **Priority Array Elements**

Priority Array elements may be "NULL" or the numerical command value currently in effect. The array element index may range from 1 to 16, inclusive.

### **Event Enrollment**

The following table describes the object's supported properties. The Access column specifies the default access permission for tags. To accommodate non-standard implementations of BACnet, tags may be given Read/Write access unless noted otherwise.

#### Notes:

- 1. The length of the array property will be specified by [m], where m is the number of supported elements (according to the BACnet specification). The BACnet array properties that do not have a length specified by the BACnet standard will be designated by [N]. This means the length of the property array depends on the BACnet device. For more information, refer to **Addressing Examples**.
- 2. Implicit Change of Value (COV) notifications are not supported for this object. For more information on devices with explicit COV support, refer to **COV Notifications**.

Property Mnemonic	BACnet Data Type	OPC Data Type	Access
AckedTransitions***	BACnetEventTransitionBits	Word, Short	Read Only
.ToFault .ToNormal .ToOffNormal		Boolean Boolean Boolean	
Description	CharacterString	String	Read Only
EventEnable***	BACnetEventTransitionBits	Word, Short	Read/Write
.ToFault .ToNormal .ToOffNormal		Boolean Boolean Boolean	
EventState	BACnetEventState****	<b>DWord</b> , Long	Read Only
EventTimeStamps[3]	Array of TimeStamp	String	Read Only*
EventType	BACnetEventType****	<b>DWord</b> , Long	Read Only
IssueConfirmedNotifications	Boolean	Boolean	Read/Write
NotificationClass	Unsigned	Word, Short	Read Only
NotifyType	BACnetNotifyType****	<b>DWord</b> , Long	Read Only
ObjectIdentifier**	BACnetObjectIdentifier	<b>DWord</b> , Long	Read Only*

<sup>\*\*</sup>Object Identifier may be viewed as a packed DWord value (high 10 bits are the object type and low 22 bits are the object instance) or as individual tags for object type and instance using optional sub-property fields.

<sup>\*\*\*</sup>Properties with enumerated BACnet Data Types are expressed as integer values. For standard interpretations, refer to **Enumerated Data Types**.

Property Mnemonic	BACnet Data Type	OPC Data Type	Access
.ObjectInstance		<b>DWord</b> , Long	
.ObjectType		<b>DWord</b> , Long	
ObjectName	CharacterString	String	Read Only
ObjectType	BACnetObjectType****	<b>DWord</b> , Long	Read Only*
Priority	Unsigned	<b>DWord</b> , Long	Read Only
ProcessIdentifier	Unsigned	<b>DWord</b> , Long	Read/Write
ProfileName	CharacterString	String	Read Only

<sup>\*</sup>May not be made writable.

Priority Array elements may be "NULL" or the numerical command value currently in effect. The array element index may range from 1 to 16, inclusive.

### File

The following table describes the object's supported properties. The Access column specifies the default access permission for tags. To accommodate non-standard implementations of BACnet, tags may be given Read/Write access unless noted otherwise.

## Notes:

- 1. The length of the array property will be specified by [m], where m is the number of supported elements (according to the BACnet specification). The BACnet array properties that do not have a length specified by the BACnet standard will be designated by [N]. This means the length of the property array depends on the BACnet device. For more information, refer to **Addressing Examples**.
- 2. Implicit Change of Value (COV) notifications are not supported for this object. For more information on devices with explicit COV support, refer to **COV Notifications**.

Property Mnemonic	BACnet Data Type	OPC Data Type	Access
Archive	Boolean	Boolean	Read Only
Description	CharacterString	String	Read Only
FileAccessMethod	BACnetFileAccessMethod***	<b>DWord</b> , Long	Read Only
FileSize	Unsigned	<b>DWord</b> , Long	Read Only
FileType	CharacterString	String	Read Only
ModificationDate	BACnetDateTime	String	Read Only*
ObjectIdentifier**	BACnetObjectIdentifier	<b>DWord</b> , Long	Read Only*
.ObjectInstance .ObjectType		<b>DWord</b> , Long <b>DWord</b> , Long	
ObjectName	CharacterString	String	Read Only
ObjectType	BACnetObjectType***	<b>DWord</b> , Long	Read Only*
ProfileName	CharacterString	String	Read Only
ReadOnly	Boolean	Boolean	Read Only
RecordCount	Unsigned	<b>DWord</b> , Long	Read/Write

<sup>\*</sup>May not be made writable.

<sup>\*\*</sup>Object Identifier may be viewed as a packed DWord value (high 10 bits are the object type and low 22 bits are the object instance) or as individual tags for object type and instance using optional sub-property fields.

<sup>\*\*\*</sup>Bit string types may be viewed as a packed Word value, whose actual number of meaningful bits will depend on specific property. They may also be viewed as individual bits using optional sub-property fields.

<sup>\*\*\*\*</sup>Properties with enumerated BACnet Data Types are expressed as integer values. For standard interpretations, refer to **Enumerated Data Types**.

\*\*Object Identifier may be viewed as a packed DWord value (high 10 bits are the object type and low 22 bits are the object instance) or as individual tags for object type and instance using optional sub-property fields.

\*\*\*Properties with enumerated BACnet Data Types are expressed as integer values. For standard interpretations, refer to **Enumerated Data Types**.

**Note:** Bit string types may be viewed as a packed Word value, whose actual number of meaningful bits will depend on specific property. They may also be viewed as individual bits using optional sub-property fields.

#### **Priority Array Elements**

Priority Array elements may be "NULL" or the numerical command value currently in effect. The array element index may range from 1 to 16, inclusive.

# Group

The following table describes the object's supported properties. The Access column specifies the default access permission for tags. To accommodate non-standard implementations of BACnet, tags may be given Read/Write access unless noted otherwise.

#### Notes:

- 1. The length of the array property will be specified by [m], where m is the number of supported elements (according to the BACnet specification). The BACnet array properties that do not have a length specified by the BACnet standard will be designated by [N]. This means the length of the property array depends on the BACnet device. For more information, refer to Addressing Examples.
- Implicit Change of Value (COV) notifications are not supported for this object. For more information on devices with explicit COV support, refer to COV Notifications.

### See Also: Address Descriptions

Property Mnemonic	BACnet Data Type	OPC Data Type	Access
Description	CharacterString	String	Read Only
ObjectIdentifier**	BACnetObjectIdentifier	<b>DWord</b> , Long	Read Only*
.ObjectInstance .ObjectType		<b>DWord</b> , Long <b>DWord</b> , Long	
ObjectName	CharacterString	String	Read Only
ObjectType	BACnetObjectType***	<b>DWord</b> , Long	Read Only*
ProfileName	CharacterString	String	Read Only

<sup>\*</sup>May not be made writable.

**Note:** Bit string types may be viewed as a packed Word value (actual number of meaningful bits will depend on specific property), or as individual bits using optional sub-property fields

# **Priority Array Elements**

Priority Array elements may be "NULL" or the numerical command value currently in effect. The array element index may range from 1 to 16, inclusive.

# **Life Safety Point**

The following table describes the object's supported properties. The Access column specifies the default access permission for tags. To accommodate non-standard implementations of BACnet, tags may be given Read/Write access unless noted otherwise. The COV column specifies whether the driver considers the property to have implicit Change Of Value (COV) notification capability; that is, whether the BACnet specification requires the property to support COV. For some properties, COV support depends on implementation. The "COV" modifier must be added to the tag's address for use. For more information, refer to COV Settings.

<sup>\*\*</sup>Object Identifier may be viewed as a packed DWord value (high 10 bits are the object type and low 22 bits are the object instance) or as individual tags for object type and instance using optional sub-property fields.

<sup>\*\*\*</sup>Properties with enumerated BACnet Data Types are expressed as integer values. For standard interpretations, refer to **Enumerated Data Types**.

**Note:** The length of the array property will be specified by [m], where m is the number of supported elements (according to the BACnet specification). The BACnet array properties that do not have a length specified by the BACnet standard will be designated by [N]. This means the length of the property array depends on the BACnet device. For more information, refer to **Addressing Examples**.

Property Mnemonic	BACnet Data Type	OPC Data Type	Access	COV
AcceptedModes	List of BACnetLifeSafetyMode	<b>DWord</b> , Long	Read Only*	No
AckedTransitions***  .ToFault	BACnetEventTansitionBits	<b>Word</b> , Short Boolean	Read Only	No
.ToNormal		Boolean		
.ToOffNormal		Boolean		
AlarmValues	List of BACnetLifeSafetyState	<b>DWord</b> , Long	Read Only*	No
Description	CharacterString	String	Read Only	No
DeviceType	CharacterString	String	Read Only	No
DirectReading	REAL	Float	Read Only	No
EventEnable***	BACnetEventTransitionBits	Word, Short	Read/Write	No
.ToFault		Boolean		
.ToNormal		Boolean		
.ToOffNormal		Boolean		
EventState	BACnetEventState****	<b>DWord</b> , Long	Read Only	No
EventTimeStamps[3]	Array of TimeStamp	String	Read Only*	No
FaultValues	List of <b>BACnetLifeSafetyState</b>	<b>DWord</b> , Long	Read Only*	No
LifeSafetyAlarmValues	List of <b>BACnetLifeSafetyState</b>	<b>DWord</b> , Long	Read Only*	No
MaintenanceRequired	BACnetMaintenance****	<b>DWord</b> , Long	Read/Write	No
Mode	BACnetLifeSafetyMode****	<b>DWord</b> , Long	Read/Write	No
NotificationClass	Unsigned	<b>DWord</b> , Long	Read Only	No
NotifyType	BACnetNotifyType****	<b>DWord</b> , Long	Read Only	No
ObjectIdentifier**	BACnetObjectIdentifier	<b>DWord</b> , Long	Read Only*	No
.ObjectInstance .ObjectType		<b>DWord</b> , Long <b>DWord</b> , Long		
ObjectName	CharacterString	String	Read Only	No
ObjectType	BACnetObjectType****	<b>DWord</b> , Long	Read Only*	No
OperationExpected	BACnetLifeSafetyOperation****	<b>DWord</b> , Long	Read Only	No
OutOfService	Boolean	Boolean	Read/Write	No
PresentValue	BACnetLifeSafetyState****	<b>DWord</b> , Long	Read/Write	Yes
ProfileName	CharacterString	String	Read Only	No
Reliability	BACnetReliability****	<b>DWord</b> , Long	Read Only	No
Setting	Unsigned	Byte, Char	Read/Write	No
Silenced	BACnetSilencedState****	<b>DWord</b> , Long	Read Only	No
StatusFlags***	BACnetStatusFlags	Word, Short	Read Only	Yes
.Fault		Boolean		
.InAlarm		Boolean		
.OutOfService		Boolean		
.Overridden		Boolean		
TimeDelay	Unsigned	<b>DWord</b> , Long	Read/Write	No
TrackingValue	BACnetLifeSafetyState****	<b>DWord</b> , Long	Read Only	No
Units	BACnetEngineeringUnits****	<b>DWord</b> , Long	Read Only	No

<sup>\*</sup>May not be made writable.

<sup>\*\*</sup>Object Identifier may be viewed as a packed DWord value (high 10 bits are the object type and low 22 bits are the object instance) or as individual tags for object type and instance using optional sub-property fields.

\*\*\*Bit string types may be viewed as a packed Word value, whose actual number of meaningful bits will depend on specific property. They may also be viewed as individual bits using optional sub-property fields.

\*\*\*\*Properties with enumerated BACnet Data Types are expressed as integer values. For standard interpretations, refer to **Enumerated Data Types**.

#### **Priority Array Elements**

Priority Array elements may be "NULL" or the numerical command value currently in effect. The array element index may range from 1 to 16, inclusive.

# Life Safety Zone

The following table describes the object's supported properties. The Access column specifies the default access permission for tags. To accommodate non-standard implementations of BACnet, tags may be given Read/Write access unless noted otherwise. The COV column specifies whether the driver considers the property to have implicit Change Of Value (COV) notification capability; that is, whether the BACnet specification requires the property to support COV. For some properties, COV support depends on implementation. The "COV" modifier must be added to the tag's address for use. For more information, refer to COV Settings.

**Note:** The length of the array property will be specified by [m], where m is the number of supported elements (according to the BACnet specification). The BACnet array properties that do not have a length specified by the BACnet standard will be designated by [N]. This means the length of the property array depends on the BACnet device. For more information, refer to **Addressing Examples**.

Property Mnemonic	BACnet Data Type	OPC Data Type	Access	cov
AcceptedModes	List of BACnetLifeSafetyMode	<b>DWord</b> , Long	Read Only*	No
AckedTransitions***	BACnetEventTransitionBits	Word, Short	Read Only	No
.ToFault .ToNormal .ToOffNormal		Boolean Boolean Boolean		
AlarmValues	List of BACnetLifeSafetyState	<b>DWord</b> , Long	Read Only*	No
Description	CharacterString	String	Read Only	No
DeviceType	CharacterString	String	Read Only	No
EventEnable***	BACnetEventTransitionBits	Word, Short	Read/Write	No
.ToFault .ToNormal .ToOffNormal		Boolean Boolean Boolean		
EventState	BACnetEventState****	<b>DWord</b> , Long	Read Only	No
EventTimeStamps[3]	Array of TimeStamp	String	Read Only*	No
FaultValues	List of BACnetLifeSafetyState	<b>DWord</b> , Long	Read Only*	No
LifeSafetyAlarmValues	List of BACnetLifeSafetyState	<b>DWord</b> , Long	Read Only*	No
MaintenanceRequired	Boolean	Boolean	Read/Write	No
Mode	BACnetLifeSafetyMode****	<b>DWord</b> , Long	Read/Write	No
NotificationClass	Unsigned	<b>DWord</b> , Long	Read Only	No
NotifyType	BACnetNotifyType****	<b>DWord</b> , Long	Read Only	No
ObjectIdentifier**	BACnetObjectIdentier	<b>DWord</b> , Long	Read Only*	No
.ObjectInstance .ObjectType		<b>DWord</b> , Long <b>DWord</b> , Long		
ObjectName	CharacterString	String	Read Only	No
ObjectType	BACnetObjectType****	<b>DWord</b> , Long	Read Only*	No
OperationExpected	BACnetLifeSafetyOperation****	<b>DWord</b> , Long	Read Only	No
OutOfService	Boolean	Boolean	Read/Write	No
PresentValue	BACnetLifeSafetyState****	<b>DWord</b> , Long	Read/Write	Yes
ProfileName	CharacterString	String	Read Only	No
Reliability	BACnetReliability****	<b>DWord</b> , Long	Read Only	No
Silenced	BACnetSilencedState****	DWord, Long	Read Only	No

Property Mnemonic	BACnet Data Type	OPC Data Type	Access	cov
StatusFlags***	BACnetStatusFlags	Word, Short	Read Only	Yes
.Fault		Boolean		
.InAlarm		Boolean		
.OutOfService		Boolean		
.Overridden		Boolean		
TimeDelay	Unsigned	<b>DWord</b> , Long	Read/Write	No
TrackingValue	BACnetLifeSafetyState****	<b>DWord</b> , Long	Read Only	No

<sup>\*</sup>May not be made writable.

Priority Array elements may be "NULL" or the numerical command value currently in effect. The array element index may range from 1 to 16, inclusive.

### Loop

The following table describes the object's supported properties. The Access column specifies the default access permission for tags. To accommodate non-standard implementations of BACnet, tags may be given Read/Write access unless noted otherwise. The COV column specifies whether the driver considers the property to have implicit Change Of Value (COV) notification capability; that is, whether the BACnet specification requires the property to support COV. For some properties, COV support depends on implementation. The "COV" modifier must be added to the tag's address for use. For more information, refer to COV Settings.

**Note:** The length of the array property will be specified by [m], where m is the number of supported elements (according to the BACnet specification). The BACnet array properties that do not have a length specified by the BACnet standard will be designated by [N]. This means the length of the property array depends on the BACnet device. For more information, refer to **Addressing Examples**.

Property Mnemonic	BACnet Data Type	OPC Data	Access	cov
		Туре		
AckedTransitions***	BACnetEventTransitionBits	Word, Short	Read Only	No
.ToFault		Boolean		
.ToNormal		Boolean		
.ToOffNormal		Boolean		
Action	BACnetAction****	<b>DWord</b> , Long	Read Only	No
Bias	REAL	Float	Read/Write	No
ControlledVariableUnits	BACnetEngineeringUnits****	<b>DWord</b> , Long	Read Only	No
ControlledVariableValue	REAL	Float	Read Only	Yes
COVIncrement	REAL	Float	Read/Write	No
DerivativeConstant	REAL	Float	Read/Write	No
DerivativeConstantUnits	BACnetEngineeringUnits****	<b>DWord</b> , Long	Read Only	No
Description	CharacterString	String	Read Only	No
ErrorLimit	REAL	Float	Read/Write	No
EventEnable***	BACnetEventTransitionBits	Word, Short	Read/Write	No
.ToFault		Boolean		
.ToNormal		Boolean		

<sup>\*\*</sup>Object Identifier may be viewed as a packed DWord value (high 10 bits are the object type and low 22 bits are the object instance) or as individual tags for object type and instance using optional sub-property fields.

<sup>\*\*\*</sup>Bit string types may be viewed as a packed Word value, whose actual number of meaningful bits will depend on specific property. They may also be viewed as individual bits using optional sub-property fields.

<sup>\*\*\*\*</sup>Properties with enumerated BACnet Data Types are expressed as integer values. For standard interpretations, refer to **Enumerated Data Types**.

Property Mnemonic	BACnet Data Type	OPC Data Type	Access	COV
.ToOffNormal		Boolean		
EventState	BACnetEventState****	<b>DWord</b> , Long	Read Only	No
EventTimeStamps[3]	Array of TimeStamp	String	Read Only*	No
IntegralConstant	REAL	Float	Read/Write	No
IntegralConstantUnits	BACnetEngineeringUnits****	<b>DWord</b> , Long	Read Only	No
MaximumOutput	REAL	Float	Read Only	No
MinimumOutput	REAL	Float	Read Only	No
NotificationClass	Unsigned	<b>DWord</b> , Long	Read Only	No
NotifyType	BACnetNotifyType	<b>DWord</b> , Long	Read Only	No
ObjectIdentifier**	BACnetObjectIdentifier	<b>DWord</b> , Long	Read Only*	No
.ObjectInstance .ObjectType		<b>DWord</b> , Long <b>DWord</b> , Long		
ObjectName	CharacterString	String	Read Only	No
ObjectType	BACnetObjectType****	<b>DWord</b> , Long	Read Only*	No
OutOfService	Boolean	Boolean	Read/Write	No
OutputUnits	BACnetEngineeringUnits****	<b>DWord</b> , Long	Read Only	No
PresentValue	REAL	Float	Read Only	Yes
PriorityForWriting	Unsigned	<b>DWord</b> , Long	Read/Write	No
ProfileName	CharacterString	String	Read Only	No
ProportionalConstant	REAL	Float	Read/Write	No
ProportionalConstantUnits	BACnetEngineeringUnits****	<b>DWord</b> , Long	Read Only	No
Reliability	BACnetReliability****	<b>DWord</b> , Long	Read Only	No
Setpoint	REAL	Float	Read/Write	Yes
StatusFlags***	BACnetStatusFlags	Word, Short	Read Only	Yes
.Fault .InAlarm .OutOfService .Overridden		Boolean Boolean Boolean Boolean		
TimeDelay	Unsigned	<b>DWord</b> , Long	Read/Write	No
UpdateInterval	Unsigned	<b>DWord</b> , Long	Read/Write	No

<sup>\*</sup>May not be made writable.

Priority Array elements may be "NULL" or the numerical command value currently in effect. The array element index may range from 1 to 16, inclusive.

# **Multi-State Input**

The following table describes the object's supported properties. The Access column specifies the default access permission for tags. To accommodate non-standard implementations of BACnet, tags may be given Read/Write access unless noted otherwise. The COV column specifies whether the driver considers the property to have implicit Change Of Value (COV) notification capability; that is, whether the BACnet specification requires the property to support COV. For some properties, COV support depends on implementation. The "COV" modifier must be added to the tag's address for use. For more information, refer to COV Settings.

**Note:** The length of the array property will be specified by [m], where m is the number of supported elements (according to the BACnet specification). The BACnet array properties that do not have a length specified by the

<sup>\*\*</sup>Object Identifier may be viewed as a packed DWord value (high 10 bits are the object type and low 22 bits are the object instance) or as individual tags for object type and instance using optional sub-property fields.

<sup>\*\*\*</sup>Bit string types may be viewed as a packed Word value, whose actual number of meaningful bits will depend on specific property. They may also be viewed as individual bits using optional sub-property fields.

<sup>\*\*\*\*</sup>Properties with enumerated BACnet Data Types are expressed as integer values. For standard interpretations, refer to **Enumerated Data Types**.

BACnet standard will be designated by [N]. This means the length of the property array depends on the BACnet device. For more information, refer to **Addressing Examples**.

See Also: Address Descriptions

Property Mnemonic	BACnet Data Type	OPC Data Type	Access	COV
AckedTransitions***	BACnetEventTransitionBits	Word, Short	Read Only	No
.ToFault		Boolean		
.ToNormal		Boolean		
.ToOffNormal		Boolean		
AlarmValues	List of Unsigned	<b>DWord</b> , Long	Read Only*	No
Description	CharacterString	String	Read Only	No
 DeviceType	CharacterString	String	Read Only	No
EventEnable***	BACnetEventTransitionBits	Word, Short	Read/Write	No
.ToFault .ToNormal .ToOffNormal		Boolean Boolean Boolean		
EventState	BACnetEventState****	<b>DWord</b> , Long	Read Only	No
EventTimeStamps[3]	Array of TimeStamp	String	Read Only*	No
FaultValues	List of Unsigned	<b>DWord</b> , Long	Read Only*	No
NotificationClass	Unsigned	<b>DWord</b> , Long	Read Only	No
NotifyType	BACnetNotifyType****	<b>DWord</b> , Long	Read Only	No
NumberOfStates	Unsigned	<b>DWord</b> , Long	Read Only	No
ObjectIdentifier**	BACnetObjectIdentifier	<b>DWord</b> , Long	Read Only*	No
.ObjectInstance .ObjectType		<b>DWord</b> , Long <b>DWord</b> , Long		
ObjectName	CharacterString	String	Read Only	No
ObjectType	BACnetObjectType****	<b>DWord</b> , Long	Read Only*	No
OutOfService	Boolean	Boolean	Read/Write	No
PresentValue	Unsigned	<b>DWord</b> , Long	Read/Write	Yes
ProfileName	CharacterString	String	Read Only	No
Reliability	<b>BACnetReliability</b> ****	<b>DWord</b> , Long	Read Only	No
StateText[N]	Array of CharacterString	String	Read/Write	No
StatusFlags***	BACnetStatusFlags	Word, Short	Read Only	Yes
.Fault .InAlarm .OutOfService .Overridden		Boolean Boolean Boolean Boolean		
TimeDelay	Unsigned	<b>DWord</b> , Long	Read/Write	No

<sup>\*</sup>May not be made writable.

### **Priority Array Elements**

Priority Array elements may be "NULL" or the numerical command value currently in effect. The array element index may range from 1 to 16, inclusive.

# **Multi-State Output**

The following table describes the object's supported properties. The Access column specifies the default access permission for tags. To accommodate non-standard implementations of BACnet, tags may be given Read/Write

<sup>\*\*</sup>Object Identifier may be viewed as a packed DWord value (high 10 bits are the object type and low 22 bits are the object instance) or as individual tags for object type and instance using optional sub-property fields.

<sup>\*\*\*</sup>Bit string types may be viewed as a packed Word value, whose actual number of meaningful bits will depend on specific property. They may also be viewed as individual bits using optional sub-property fields.

<sup>\*\*\*\*</sup>Properties with enumerated BACnet Data Types are expressed as integer values. For standard interpretations, refer to **Enumerated Data Types**.

access unless noted otherwise. The COV column specifies whether the driver considers the property to have implicit Change Of Value (COV) notification capability; that is, whether the BACnet specification requires the property to support COV. For some properties, COV support depends on implementation. The "COV" modifier must be added to the tag's address for use. For more information, refer to **COV Settings**.

**Note:** The length of the array property will be specified by [m], where m is the number of supported elements (according to the BACnet specification). The BACnet array properties that do not have a length specified by the BACnet standard will be designated by [N]. This means the length of the property array depends on the BACnet device. For more information, refer to **Addressing Examples**.

See Also: Address Descriptions

Property Mnemonic	BACnet Data Type	OPC Data Type	Access	cov
AckedTransitions***	BACnetEventTransitionBits	Word, Short	Read Only	No
.ToFault .ToNormal .ToOffNormal		Boolean Boolean Boolean		
Description	CharacterString	String	Read Only	No
DeviceType	CharacterString	String	Read Only	No
EventEnable***	BACEventTransitionBits	Word, Short	Read/Write	No
.ToFault .ToNormal .ToOffNormal		Boolean Boolean Boolean		
EventState	BACnetEventState****	<b>DWord</b> , Long	Read Only	No
EventTimeStamps[3]	Array of TimeStamp	String	Read Only*	No
FeedbackValue	Unsigned	<b>DWord</b> , Long	Read/Write	No
NotificationClass	Unsigned	<b>DWord</b> , Long	Read Only	No
NotifyType	BACnetNotifyType****	<b>DWord</b> , Long	Read Only	No
NumberOfStates	Unsigned	<b>DWord</b> , Long	Read Only	No
ObjectIdentifier**  .ObjectInstance .ObjectType	BACnetObjectIdentifier	DWord, Long DWord, Long DWord, Long	Read Only*	No
ObjectName	CharacterString	String	Read Only	No
ObjectType	BACnetObjectType****	<b>DWord</b> , Long	Read Only*	No
OutOfService	Boolean	Boolean	Read/Write	No
PresentValue	Unsigned	<b>DWord</b> , Long	Read/Write	Yes
PriorityArray[16]	Array of BACnetPriorityArray	String	Read Only*	No
ProfileName	CharacterString	String	Read Only	No
Reliability	BACnetReliability****	<b>DWord</b> , Long	Read Only	No
RelinquishDefault	Unsigned	<b>DWord</b> , Long	Read/Write	No
StateText[N]	Array of CharacterString	String	Read/Write	No
StatusFlags***	BACnetStatusFlags	Word, Short	Read Only	Yes
.Fault .InAlarm .OutOfService .Overridden		Boolean Boolean Boolean Boolean		
TimeDelay	Unsigned	<b>DWord</b> , Long	Read/Write	No

<sup>\*</sup>May not be made writable.

<sup>\*\*</sup>Object Identifier may be viewed as a packed DWord value (high 10 bits are the object type and low 22 bits are the object instance) or as individual tags for object type and instance using optional sub-property fields.

<sup>\*\*\*</sup>Bit string types may be viewed as a packed Word value, whose actual number of meaningful bits will depend on specific property. They may also be viewed as individual bits using optional sub-property fields.

<sup>\*\*\*\*</sup>Properties with enumerated BACnet Data Types are expressed as integer values. For standard interpretations, refer to **Enumerated Data Types**.

Priority Array elements may be "NULL" or the numerical command value currently in effect. The array element index may range from 1 to 16, inclusive.

## **Multi-State Value**

The following table describes the object's supported properties. The Access column specifies the default access permission for tags. To accommodate non-standard implementations of BACnet, tags may be given Read/Write access unless noted otherwise. The COV column specifies whether the driver considers the property to have implicit Change Of Value (COV) notification capability; that is, whether the BACnet specification requires the property to support COV. For some properties, COV support depends on implementation. The "COV" modifier must be added to the tag's address for use. For more information, refer to COV Settings.

**Note:** The length of the array property will be specified by [m], where m is the number of supported elements (according to the BACnet specification). The BACnet array properties that do not have a length specified by the BACnet standard will be designated by [N]. This means the length of the property array depends on the BACnet device. For more information, refer to **Addressing Examples**.

Property Mnemonic	BACnet Data Type	OPC Data Type	Access	COV
AckedTransitions***	BACnetEventTransitionBits	Word, Short	Read Only	No
.ToFault		Boolean		
.ToNormal		Boolean		
.ToOffNormal		Boolean		
AlarmValues	List of Unsigned	DWord, Long	Read Only*	No
Description	CharacterString	String	Read Only	No
EventEnable***	BACnetEventTransitionBits	Word, Short	Read/Write	No
.ToFault		Boolean		
.ToNormal		Boolean		
.ToOffNormal		Boolean		
EventState	<b>BACnetEventState</b> ****	<b>DWord</b> , Long	Read Only	No
EventTimeStamps[3]	Array of TimeStamp	String	Read Only*	No
FaultValues	List of Unsigned	<b>DWord</b> , Long	Read Only*	No
NotificationClass	Unsigned	<b>DWord</b> , Long	Read Only	No
NotifyType	BACnetNotifyType****	<b>DWord</b> , Long	Read Only	No
NumberOfStates	Unsigned	<b>DWord</b> , Long	Read Only	No
ObjectIdentifier**	BACnetObjectIdentifier	<b>DWord</b> , Long	Read Only*	No
.ObjectInstance		<b>DWord</b> , Long		
.ObjectType		<b>DWord</b> , Long		
ObjectName	CharacterString	String	Read Only	No
ObjectType	BACnetObjectType****	<b>DWord</b> , Long	Read Only*	No
OutOfService	Boolean	Boolean	Read/Write	No
PresentValue	Unsigned	<b>DWord</b> , Long	Read/Write	Yes
PriorityArray[16]	Array of BACnetPriorityArray	String	Read Only*	No
ProfileName	CharacterString	String	Read Only	No
Reliability	<b>BACnetReliability</b> ****	<b>DWord</b> , Long	Read Only	No
RelinquishDefault	Unsigned	<b>DWord</b> , Long	Read/Write	No
StateText[N]	Array of CharacterString	String	Read/Write	No
StatusFlags***	BACnetStatusFlags	Word, Short	Read Only	Yes
.Fault		Boolean		
.InAlarm		Boolean		
.OutOfService		Boolean		
.Overridden		Boolean		
TimeDelay	Unsigned	<b>DWord</b> , Long	Read/Write	No

- \*May not be made writable.
- \*\*Object Identifier may be viewed as a packed DWord value (high 10 bits are the object type and low 22 bits are the object instance) or as individual tags for object type and instance using optional sub-property fields.
- \*\*\*Bit string types may be viewed as a packed Word value, whose actual number of meaningful bits will depend on specific property. They may also be viewed as individual bits using optional sub-property fields.
- \*\*\*\*Properties with enumerated BACnet Data Types are expressed as integer values. For standard interpretations, refer to **Enumerated Data Types**.

Priority Array elements may be "NULL" or the numerical command value currently in effect. The array element index may range from 1 to 16, inclusive.

### **Notification Class**

The following table describes the object's supported properties. The Access column specifies the default access permission for tags. To accommodate non-standard implementations of BACnet, tags may be given Read/Write access unless noted otherwise.

#### Notes:

- 1. The length of the array property will be specified by [m], where m is the number of supported elements (according to the BACnet specification). The BACnet array properties that do not have a length specified by the BACnet standard will be designated by [N]. This means the length of the property array depends on the BACnet device. For more information, refer to **Addressing Examples**.
- 2. Implicit Change of Value (COV) notifications are not supported for this object. For more information on devices with explicit COV support, refer to **COV Notifications**.

### See Also: Address Descriptions

Property Mnemonic	BACnet Data Type	OPC Data Type	Access
AckRequired***	BACnetEvnetTransitionBits	Word, Short	Read Only
		1	
.ToFault		Boolean	
.ToNormal		Boolean	
.ToOffNormal		Boolean	
Description	CharacterString	String	Read Only
NotificationClass	Unsigned	<b>DWord</b> , Long	Read Only
ObjectIdentifier**	BACnetObjectIdentifier	DWord, Long	Read Only*
.ObjectInstance		<b>DWord</b> , Long	
.ObjectType		<b>DWord</b> , Long	
ObjectName	CharacterString	String	Read Only
ObjectType	BACnetObjectType****	<b>DWord</b> , Long	Read Only*
Priority[3]	Array of Unsigned	<b>DWord</b> , Long	Read Only*
ProfileName	CharacterString	String	Read Only

<sup>\*</sup>May not be made writable.

### **Priority Array Elements**

Priority Array elements may be "NULL" or the numerical command value currently in effect. The array element index may range from 1 to 16, inclusive.

<sup>\*\*</sup>Object Identifier may be viewed as a packed DWord value (high 10 bits are the object type and low 22 bits are the object instance) or as individual tags for object type and instance using optional sub-property fields.

<sup>\*\*\*</sup>Bit string types may be viewed as a packed Word value, whose actual number of meaningful bits will depend on specific property. They may also be viewed as individual bits using optional sub-property fields.

<sup>\*\*\*\*</sup>Properties with enumerated BACnet Data Types are expressed as integer values. For standard interpretations, refer to **Enumerated Data Types**.

### **Program**

The following table describes the object's supported properties. The Access column specifies the default access permission for tags. To accommodate non-standard implementations of BACnet, tags may be given Read/Write access unless noted otherwise.

#### Notes:

- 1. The length of the array property will be specified by [m], where m is the number of supported elements (according to the BACnet specification). The BACnet array properties that do not have a length specified by the BACnet standard will be designated by [N]. This means the length of the property array depends on the BACnet device. For more information, refer to **Addressing Examples**.
- 2. Implicit Change of Value (COV) notifications are not supported for this object. For more information on devices with explicit COV support, refer to **COV Notifications**.

See Also: Address Descriptions

Property Mnemonic	BACnet Data Type	OPC Data Type	Access
Description	CharacterString	String	Read Only
DescriptionOfHalt	CharacterString	String	Read Only
InstanceOf	CharacterString	String	Read Only
ObjectIdentifier**	BACnetObjectIdentifier	<b>DWord</b> , Long	Read Only*
.ObjectInstance .ObjectType		<b>DWord</b> , Long <b>DWord</b> , Long	
ObjectName	CharacterString	String	Read Only
ObjectType	BACnetObjectType****	<b>DWord</b> , Long	Read Only*
OutOfService	Boolean	Boolean	Read/Write
ProfileName	CharacterString	String	Read Only
ProgramChange	BACnetProgramRequest****	<b>DWord</b> , Long	Read Only
ProgramLocation	CharacterString	String	Read Only
ProgramState	BACnetProgramState****	<b>DWord</b> , Long	Read Only
ReasonForHalt	BACnetProgramError****	<b>DWord</b> , Long	Read Only
Reliability	BACnetReliability****	<b>DWord</b> , Long	Read Only
StatusFlags***	BACnetStatusFlags	Word, Short	Read Only
.Fault .InAlarm .OutOfService .Overridden		Boolean Boolean Boolean Boolean	

<sup>\*</sup>May not be made writable.

# **Priority Array Elements**

Priority Array elements may be "NULL" or the numerical command value currently in effect. The array element index may range from 1 to 16, inclusive.

# Schedule

The following table describes the object's supported properties. The Access column specifies the default access permission for tags. To accommodate non-standard implementations of BACnet, tags may be given Read/Write access unless noted otherwise. The COV column specifies whether the driver considers the property to have implicit Change Of Value (COV) notification capability; that is, whether the BACnet specification requires the

<sup>\*\*</sup>Object Identifier may be viewed as a packed DWord value (high 10 bits are the object type and low 22 bits are the object instance) or as individual tags for object type and instance using optional sub-property fields.

<sup>\*\*\*</sup>Bit string types may be viewed as a packed Word value, whose actual number of meaningful bits will depend on specific property. They may also be viewed as individual bits using optional sub-property fields.

<sup>\*\*\*\*</sup>Properties with enumerated BACnet Data Types are expressed as integer values. For standard interpretations, refer to **Enumerated Data Types**.

property to support COV. For some properties, COV support depends on implementation. The "COV" modifier must be added to the tag's address for use. For more information, refer to **COV Settings**.

**Note:** The length of the array property will be specified by [m], where m is the number of supported elements (according to the BACnet specification). The BACnet array properties that do not have a length specified by the BACnet standard will be designated by [N]. This means the length of the property array depends on the BACnet device. For more information, refer to **Addressing Examples**.

See Also: Address Descriptions

Property Mnemonic	BACnet Data Type	OPC Data Type	Access	COV
Description	CharacterString	String	Read Only	No
EffectivePeriod	BACnetDateRange	String	Read Only*	No
ExceptionSchedule**	BACnetARRAY[N] of BACnetSpecialEvent	String	Read/Write	No
ObjectIdentifier***  .ObjectInstance .ObjectType	BACnetObjectIdentier	DWord, Long DWord, Long DWord, Long	Read Only*	No
ObjectName	CharacterString	String	Read Only	No
ObjectType	BACnetObjectType****	<b>DWord</b> , Long	Read Only*	No
PresentValue	Any	Float	Read/Write	No
PriorityForWriting	Unsigned	<b>DWord</b> , Long	Read/Write	No
ProfileName	CharacterString	String	Read Only	No
ScheduleDefault	Real	Float	Read Only	No
StatusFlags .InAlarm .Fault .Overridden .OutofService	BACnetStatusFlags	Word, Short  Boolean Boolean Boolean Boolean	Read Only*	Yes
Reliability	BACnetReliability	<b>DWord</b> , Long	Read Only*	No
OutofService WeeklySchedule*1	Boolean  BACnetARRAY[7] of BACnetDailySchedule	Boolean String	Read/Write Read/Write	No No

<sup>\*</sup>May not be made writable.

**Note:** Bit string types may be viewed as a packed Word value, whose actual number of meaningful bits will depend on specific property. They may also be viewed as individual bits using optional sub-property fields.

### **Priority Array Elements**

Priority Array elements may be "NULL" or the numerical command value currently in effect. The array element index may range from 1 to 16, inclusive.

### Trend Log

The following table describes the object's supported properties. The Access column specifies the default access permission for tags. To accommodate non-standard implementations of BACnet, tags may be given Read/Write access unless noted otherwise.

<sup>\*\*</sup>For more information, refer to ExceptionSchedule String Format.

<sup>\*\*\*</sup>Object Identifier may be viewed as a packed DWord value (high 10 bits are the object type and low 22 bits are the object instance) or as individual tags for object type and instance using optional sub-property fields.

<sup>\*\*\*\*</sup>Properties with enumerated BACnet Data Types are expressed as integer values. For standard interpretations, refer to **Enumerated Data Types**.

<sup>\*1:</sup> For more information, refer to **WeeklySchedule String Format**.

### Notes:

- 1. The length of the array property will be specified by [m], where m is the number of supported elements (according to the BACnet specification). The BACnet array properties that do not have a length specified by the BACnet standard will be designated by [N]. This means the length of the property array depends on the BACnet device. For more information, refer to **Addressing Examples**.
- 2. Implicit Change of Value (COV) notifications are not supported for this object. For more information on devices with explicit COV support, refer to **COV Notifications**.

Property Mnemonic	BACnet Data Type	OPC Data Type	Access
AckedTransitions***	BACnetEventTansitionBits	Word, Short	Read Only
TaFacile		Danie -	
.ToFault .ToNormal		Boolean Boolean	
.ToOffNormal		Boolean	
BufferSize	Unsigned	DWord, Long	Read Only
COVResubscriptionInterval	Unsigned	DWord, Long	Read/Write
<u> </u>			·
CurrentNotifyTime *2	BACnetDateTime	String	Read Only*
Description	CharacterString	String	Read Only
EventEnable***	BACnetEventTansitionBits	Word, Short	Read/Write
.ToFault		Boolean	
.ToNormal		Boolean	
.ToOffNormal		Boolean	
EventState	BACnetEventState****	DWord, Long	Read Only
EventTimeStamps[3]	Array of TimeStamp	String	Read Only*
LastNotifyRecord *1	Unsigned	DWord, Long	Read Only
LogEnable	Boolean	Boolean	Read/Write
LogInterval	Unsigned	<b>DWord</b> , Long	Read/Write
NotificationClass	Unsigned	<b>DWord</b> , Long	Read Only
NotificationThreshold	Unsigned	DWord, Long	Read Only
NotifyType	BACnetNotifyType****	DWord, Long	Read Only
ObjectIdentifier**	BACnetObjectIdentifier	DWord, Long	Read Only*
.ObjectInstance		<b>DWord</b> , Long	
.ObjectType		<b>DWord</b> , Long	
ObjectName	CharacterString	String	Read Only
ObjectType	BACnetObjectType****	<b>DWord</b> , Long	Read Only*
PreviousNotifyTime *2	BACnetDateTime	String	Read Only*
ProfileName	CharacterString	String	Read Only
RecordCount	Unsigned	<b>DWord</b> , Long	Read/Write
RecordsSinceNotification	Unsigned	<b>DWord</b> , Long	Read Only
StartTime	BACnetDateTime	String	Read Only*
StopTime	BACnetDateTime	String	Read Only*
StopWhenFull	Boolean	Boolean	Read/Write
TotalRecordCount	Unsigned	DWord, Long	Read Only

<sup>\*</sup>May not be made writable.

<sup>\*\*</sup>Object Identifier may be viewed as a packed DWord value (high 10 bits are the object type and low 22 bits are the object instance) or as individual tags for object type and instance using optional sub-property fields.

<sup>\*\*\*</sup>Bit string types may be viewed as a packed Word value, whose actual number of meaningful bits will depend on specific property. They may also be viewed as individual bits using optional sub-property fields.

<sup>\*\*\*\*</sup>Properties with enumerated BACnet Data Types are expressed as integer values. For standard interpretations, refer to **Enumerated Data Types**.

- \*1: The LastNotifyRecord property replaced the PreviousNotifyTime and CurrentNotifyTime properties in the BACnet 2004 Specification. Devices that support LastNotifyRecord may not support the CurrentNotifyTime and LastNotifyTime properties.
- \*2: This has been removed from the BACnet 2004 Specification. Support is available for legacy devices only.

Priority Array elements may be "NULL" or the numerical command value currently in effect. The array element index may range from 1 to 16, inclusive.

# **DateList String Format**

The format of the Calendar Object's DateList property string is as follows:

- Entry; Entry; Entry; ... Entry;
  - Date Entry Format: 0,dDDMMYYYY, where:
    - *d* is the day of the week, where:
      - 1 to 7 is Monday to Sunday
      - \* is unspecified
    - DD is the day of the month, where:
      - 01 to 31 is the day of the month
      - 32 is the last day of the month
      - 33 is odd days of the month
      - 34 is even days of the month
      - \*\* is any day of the month
    - MM is the month, where:
      - 01 to 12 is January to December
      - 13 is odd months
      - 14 is even months
      - \*\* is any month
    - YYYY is the year, where:
      - 1900 to 2255 is the year
      - \*\*\*\* is any year
  - Date Range Entry Format: 1,dDDMMYYYY,dDDMMYYYY, where:
    - *d* is the day of the week, where:
      - 1 to 7 is Monday to Sunday
      - \* is unspecified
    - DD is the day of the month, where:
      - 01 to 31 is the day of the month
      - 32 is the last day of the month
      - 33 is odd days of the month
      - 34 is even days of the month
      - \*\* is any day of the month
    - MM is the month, where:
      - 01 to 12 is January to December
      - 13 is odd months
      - 14 is even months
      - \*\* is any month
    - YYYY is the year, where:
      - 1900 to 2255 is the year
      - \*\*\*\* is any year
  - Week And Day Entry Format: 2,MMWd, where:
    - MM is the month, where:
      - 01 to 12 is January to December
      - 13 is odd months

- 14 is even months
- \*\* is any month
- W is the week, where:
  - 1 to 5 is the first week (days 1 to 7) to the fifth week (days 29 to 31) of the month
  - 6 is the last 7 days of the month
  - \* is any week in the month
- *d* is the day of the week, where:
  - 1 to 7 is Monday to Sunday
  - \* is any day of the week

#### Example

Given the following three entries:

- Date: Wednesday, January 1, 2014
- Date Range: Monday, February 17, 2014 to Friday, February 21, 2014
- Week And Day: Any Month, Last 7 days, Friday

The DateList string would be "0,301012014;1,117022014,521022014;2,\*\*65;".

# **ExceptionSchedule String Format**

The format of the Calendar Object's ExceptionSchedule property string is as follows:

- Entry; Entry; Entry; ... Entry;
  - Entry Format: Period, Priority, Time, Datatype, Length, Value, Time, Datatype, Length, Value, ... where:
    - · Period is:
      - A Date Entry, Date List Entry, or Week and Day Entry per the <u>DateList String</u>
         Format
      - A Calendar Reference Entry with the format 3, CalRef, where:
        - CalRef is the calendar reference's Object ID
    - Priority is the BACnet priority (1 to 16)
    - Time is in the format HHmmsshh, where:
      - HH is the hour (0 to 23)
      - mm is the minute (0 to 59)
      - ss is the seconds (0 to 59)
      - hh is hundredths of a second (0 to 99)

Note: All fields may be replaced by \*\* to mean "any".

- Datatype is any BACnet primitive data type, including:
  - 0 is NULL
  - 1 is Boolean
  - 2 is Unsigned Integer
  - 3 is Signed Integer
  - 4 is Real
  - 5 is Double
  - 6 is Octet String
  - 7 is Character String
  - 8 is Bit String

- 9 is Enumeration
- 10 is Date. For more information, refer to **DateList String Format**.
- 11 is Time. For more information, refer to *Time* above.
- 12 is Object Identifier, where the format is:
  - <ObjectType>.<Instance> where <ObjectType> is one of the following:
    - AnalogInput
    - AnalogOutput
    - AnalogValue
    - BinaryInput
    - BinaryOutput
    - BinaryValue
    - Calendar
    - Command
    - Device
    - EventEnrollment
    - File
    - Group
    - Loop
    - MultistateInput
    - MultistateOutput
    - NotificationClass
    - Program
    - Schedule
    - Averaging
    - MultistateValue
    - TrendLog
    - LifeSafetyPoint
    - LifeSafetyZone
    - Accumulator
    - PulseConverter
    - EventLog
    - GlobalGroup
    - TrendLogMultiple
    - LoadControl
    - StructuredView
    - AccessDoor
    - AccessCredential
    - AccessPoint
    - AccessRights
    - AccessUser
    - AccessZone
    - CredentialDataInput
    - NetworkSecurity
    - BitStringValue
    - CharacterStringValue
    - DatePatternValue
    - DateValue
    - DateTimePatternValue
    - DateTimeValue
    - IntegerValue

- LargeAnalogValue
- OctetStringValue
- PositiveIntegerValue
- TimePatternValue
- TimeValue
- NotificationForwarder
- AlertEnrollment
- Channel
- LightingOutput
- Length is n, where n is the number of characters in the value
- Value is any primitive data type

#### Example

Given the following four entries:

- Date: Wednesday, January 1, 2014, Priority 16, 01:02:03.00 AM Real "1.23"
- Date Range: Monday, February 17, 2014 to Friday, February 21, 2014, Priority 16, 04:05:06.00 AM Real "4.56"
- Week and Day: Any Month, Last 7 days, Friday, Priority 16, 07:08:09.00 AM Real "6.78"
- Calendar Reference: Calendar Object ID 1, Priority 16, 10:11:12.00 AM Real "9.01"

The ExceptionSchedule string would be

"0,301012014,16,01020300,4,8,1.230000;1,117022014,521022014,16,04050600,4,8,4.560000;2,\*\*65,16-,07080900,4,8,6.780000;3,1,16,10111200,4,8,9.010000;".

# WeeklySchedule String Format

The format of the Schedule Object's WeeklySchedule property string is as follows:

- Entry; Entry; Entry; Entry; Entry; Entry;
  - Entry Format: Time, Datatype, Length, Value, Time, Datatype, Length, Value, ..., where:
    - Time is in the format HHmmsshh, where:
      - HH is the hour (0 to 23)
      - mm is the minute (0 to 59)
      - ss is the seconds (0 to 59)
      - hh is hundredths of a second (0 to 99)

**Note:** All fields may be replaced by \*\* to mean "any".

- Datatype is any BACnet primitive data type, including:
  - 0 is NULL
  - 1 is Boolean
  - · 2 is Unsigned Integer
  - 3 is Signed Integer
  - 4 is Real
  - 5 is Double
  - 6 is Octet String
  - 7 is Character String
  - 8 is Bit String
  - 9 is Enumeration
  - 10 is Date. For more information, refer to **DateList String Format**.
  - 11 is Time. For more information, refer to Time above.
  - 12 is Object Identifier, where the format is:

- <ObjectType>.<Instance> where <ObjectType> is one of the following:
  - AnalogInput
  - AnalogOutput
  - AnalogValue
  - BinaryInput
  - BinaryOutput
  - BinaryValue
  - Calendar
  - Command
  - Device
  - EventEnrollment
  - File
  - Group
  - Loop
  - MultistateInput
  - MultistateOutput
  - NotificationClass
  - Program
  - Schedule
  - Averaging
  - MultistateValue
  - TrendLog
  - LifeSafetyPoint
  - LifeSafetyZone
  - Accumulator
  - PulseConverter
  - EventLog
  - GlobalGroup
  - TrendLogMultiple
  - LoadControl
  - StructuredView
  - AccessDoor
  - AccessCredential
  - AccessPoint
  - AccessRights
  - AccessUser
  - AccessZone
  - CredentialDataInput
  - NetworkSecurity
  - BitStringValue
  - CharacterStringValue
  - DatePatternValue
  - DateValue
  - DateTimePatternValue
  - DateTimeValue
  - IntegerValue
  - LargeAnalogValue
  - OctetStringValue
  - · PositiveIntegerValue
  - TimePatternValue
  - TimeValue

- NotificationForwarder
- AlertEnrollment
- Channel
- LightingOutput
- Length is n, where n is the number of characters in the value.
- Value is any primitive data type.

#### Example

Given the following weekly schedule:

- Monday: 12:35:50.00 AM Null, 11:59:59.99 PM Boolean "0"
- Tuesday: 05:06:07.00 AM Unsigned Integer "12345", 12:22:34.00 PM Signed Integer "-9876"
- Wednesday: 12:27:33.00 PM Real "1.234568", 12:28:03.00 PM Double "9.876543"
- Thursday: Empty.
- Friday: 12:28:45.00 PM Octet String "0123456789ABCDEF", 12:29:11.00 PM Character String "Hello World!"
- Saturday: 12:30:51.00 PM Bit String "10,0101010101", 12:32:15.00 PM Enumeration "42"
- Sunday: 12:31:46.00 PM Date "03/28/2014", 12:32:15.00 PM Time "12:32:15.00 PM", 12:33:22.00 Object Reference "AnalogInput 12"

The weekly schedule string would be "00355000,0,0,,23595999,1,1,0;05060700,2,5,12345,12223400,3,5,-9876;12273300,4,8,1.234568,12280300,5,8,9.876543;;12284500,6,16,0123456789ABCDEF,12291100,7,1-2.Hello

World!;12305100,8,10,01010101011,12321500,9,2,42;12314600,10,9,\*28032014,12321500,11,8,1232150-0,12332200,12,14,AnalogInput,12;".

# **VBA Scripts for String Parsing and Construction**

The Visual Basic for Applications (VBA) code below will convert strings that conform to the **DateList**, **ExceptionSchedule**, and **WeeklySchedule** formats into VBA structures. It will also convert the VBA structures back into appropriately-formatted strings. This can serve as a starting point for Human Machine Interfaces (HMIs) that need to access the BACnet string data in the server and support the use of VBA for scripting.

**Note:** The following are not supported by this sample script:

- Wildcards ('\*') in any BACnetDate or BACnetDateRange contained in a DateList.
- Wildcards ('\*') in any BACnetDate or BACnetDateRange that is used to specify the period for an ExceptionSchedule.

```
' KepBacNetApi
' Code for converting KEPServerEX BACnet/IP DateList, WeeklySchedule, and
' ExceptionSchedule tag strings to VBA types, and back.
' Copyright (c) Kepware Technologies, Inc
' Define constants for the date-list entry type indexes
Public Enum DateEntryTypes
      DateType = 0
       DateRangeType = 1
      WeekNDayType = 2
      CalendarType = 3
End Enum
Type BacNetDate
      CalendarDate As Date
      DayOfWeek As String
End Type
```

```
Type BacNetDateRange
        StartDate As BacNetDate
       EndDate As BacNetDate
End Type
Type BacNetWeekNDay
       Month As String
        Week As String
       Day As String
End Type
Type BacNetDateListEntry
        BDateType As DateEntryTypes
        BDate As BacNetDate
        BDateRange As BacNetDateRange
        BWeekNDay As BacNetWeekNDay
        BCalRef As Integer
End Type
Type BacNetTimeValuePair
        BTime As String
        BDataType As Integer
        BData As String
End Type
Type BacNetDailySchedule
        BTimeValuePairs() As BacNetTimeValuePair
End Type
Type BacNetException
```

```
BPeriod As BacNetDateListEntry
       BPriority As Integer
       BTimeValuePairs() As BacNetTimeValuePair
End Type
' Main API Functions
' DATE LIST -----
' Parses the input string and populates an array of Date-List entries
Public Function DateListFromKepString(ByVal inputString As String, _
       ByRef InputArray() As BacNetDateListEntry)
       Dim index As Integer, arrayIndex As Integer
       Dim entry As BacNetDateListEntry
       ' Initialize indices that track the string and array positions
       index = 1
       arrayIndex = 0
       ' Clear the input array
       Erase InputArray
       ' Iterate over the entire input string
       While index <= Len(inputString)
               ' Initialize the current date-list entry object
               entry = DateListEntryFromKepString(inputString, index)
               index = index + 1
```

```
' Add space for the new array element
                ReDim Preserve InputArray(0 To arrayIndex)
                ' Add the entry to the array, and increment the index
                InputArray(arrayIndex) = entry
                arrayIndex = arrayIndex + 1
        Wend
End Function
' Returns a KEPServerEX DateList string representing the data in a Date-List
Public Function DateListToKepString( \_
        ByRef InputArray() As BacNetDateListEntry) As String
        Dim kepString As String, entryKepString As String
        Dim i As Integer, size As Integer
        kepString = ""
        size = 0
        ' Check the size of the array, on error: skip to the next line of code
        On Error Resume Next
                size = UBound(InputArray) + 1
        ' If the array isn't empty
        ' convert each date-list entry to its KEPServerEX string format
        If size > 0 Then
                ' Iterate through each date-list entry
                For i = LBound(InputArray) To (UBound(InputArray))
                         ' Append the entry string and a delimiting semicolon
```

```
kepString = kepString & _
                              DateListEntryToKepString(InputArray(i)) & ";"
               Next
       End If
        ' Return the overall string
       DateListToKepString = kepString
End Function
' WEEKLY SCHEDULE ------
' Parses the input string and populates the provided Weekly-Schedule
Public Function WeeklyScheduleFromKepString(ByVal inputString As String, _
       ByRef InputArray() As BacNetDailySchedule)
       Dim dailySchedule As BacNetDailySchedule
       Dim index As Integer, arrayIndex As Integer
        ' Initialize indices that track the string and array positions
       index = 1
       arrayIndex = 0
        ' Clear the input array
       Erase InputArray
        ' Iterate through the entire input string
       While index <= Len(inputString)
               ' Populate the dailySchedule's array of time-value pairs
               TimeValuePairsFromKepString inputString, index, _
                       InputArray:=dailySchedule.BTimeValuePairs
```

```
index = index + 1
                ' Add a space in the array of daily-schedules for the current entry
                ReDim Preserve InputArray(0 To arrayIndex)
                ' Add the entry to the array, and increment the index
                InputArray(arrayIndex) = dailySchedule
                arrayIndex = arrayIndex + 1
        Wend
End Function
' Returns a KEPServerEX WeeklySchedule string representing the data in the
' provided Weekly-Schedule
Public Function WeeklyScheduleToKepString( \_
        ByRef InputArray() As BacNetDailySchedule) As String
        Dim kepString As String
        kepString = ""
        ' Iterate through all of the daily-schedule entries in the array
        For i = LBound(InputArray) To (UBound(InputArray))
                ' Append the current daily-schedule KEPServerEX string and a
                ' delimiting semicolon to the overall string
                kepString = kepString & _
                        TimeValuePairsToKepString(InputArray(i).BTimeValuePairs) & ";"
        Next
```

```
' Return the overall string
       WeeklyScheduleToKepString = kepString
End Function
' EXCEPTION SCHEDULE ------
' Parses the input string and populates the provided Exception-Schedule
Public Function ExceptionScheduleFromKepString( _
       ByVal inputString As String, ByRef InputArray() As BacNetException)
       Dim exception As BacNetException
       Dim priorityTemp As String
       Dim index As Integer, arrayIndex As Integer
       Dim comma() As Variant, commaAndSemi() As Variant
        ' Kepware string delimiters
       comma = Array(",")
       commaAndSemi = Array(",", ";")
        ' Initialize indices that track the string and array positions
       index = 1
       arrayIndex = 0
        ' Clear the input array
       Erase InputArray
        ' Iterate through the entire input string
       While index <= Len(inputString)
               ' Parse the date-list entry at the start of the current exception
               exception.BPeriod = DateListEntryFromKepString(inputString, index)
```

```
index = index + 1
                ' Parse the priority of the current exception
                priorityTemp = ReadUntilAny(inputString, index, commaAndSemi)
                index = index + Len(priorityTemp)
                exception.BPriority = CInt(priorityTemp)
                ' Parse and populate current exception's array of time-value pairs
                TimeValuePairsFromKepString inputString, index, _
                InputArray:=exception.BTimeValuePairs
                index = index + 1
                ' Add a space in the array of exceptions for the current entry
                ReDim Preserve InputArray(0 To arrayIndex)
                ' Add the entry to the array, and increment the index
                InputArray(arrayIndex) = exception
                arrayIndex = arrayIndex + 1
        Wend
End Function
' Returns a KEPServerEX ExceptionSchedule string representing the data in
' the provided Exception-Schedule
Public Function ExceptionScheduleToKepString( \_
        ByRef InputArray() As BacNetException) As String
        Dim kepString As String
        Dim size As Integer
        Dim tvp As String
```

```
kepString = ""
size = 0
' Check the size of the array, on error: skip to the next line of code
On Error Resume Next
        size = UBound(InputArray) + 1
' If the array isn't empty, then convert each time-value pair to its
' KEPServerEX string format
If size > 0 Then
        ' Iterate through all of the exception entries in the array
        For i = LBound(InputArray) To (UBound(InputArray))
                ' Append the current date-list entry and priority
                kepString = kepString & _
                        DateListEntryToKepString(InputArray(i).BPeriod) & "," | _ _
                        InputArray(i).BPriority
                ' If the time-value pair string isn't empty,
                ' append it to the overall string
                tvp = TimeValuePairsToKepString(InputArray(i).BTimeValuePairs)
                If Len(tvp) <> 0 Then
                        kepString = kepString & "," & tvp
                End If
                ' add the delimiting semicolon
                kepString = kepString & ";"
        Next
End If
```

```
' Return the overall string
       ExceptionScheduleToKepString = kepString
End Function
' INTERNAL FUNCTIONS
' DATE CONVERSION -----
' Parses the input string and returns a BACnet Date type variable
Private Function DateFromKepString(ByVal inputString As String) _
       As BacNetDate
       Dim DayOfWeek As String
       Dim Day As Integer, Month As Integer, year As Integer
       Dim BDate As BacNetDate
        ' Kepware BACnet string format for a date is: dDDMMYYYY
        ' Extract the segments of the date string
       DayOfWeek = Left(inputString, 1)
       Day = CInt(Mid(inputString, 2, 2))
       Month = CInt(Mid(inputString, 4, 2))
       year = CInt(Right(inputString, 4))
        ' Set the object properties
       BDate.CalendarDate = DateSerial(year, Month, Day)
       BDate.DayOfWeek = DayOfWeek
        ' Return the date type
```

```
DateFromKepString = BDate
End Function
' Returns a KEPServerEX style string that represents the data in the
' provided BACnet Date variable
Private Function DateToKepString(BDate As BacNetDate) As String
       DateToKepString = DateEntryTypes.DateType & "," & _
               DateToKepStringNoId(BDate)
End Function
' Returns a KEPServerEX style string that represents the data in the
' provided BACnet Date variable.
' The Date type ID is not included in the returned string
Private Function DateToKepStringNoId(BDate As BacNetDate) As String
       DateToKepStringNoId = BDate.DayOfWeek & _
               Format (BDate.CalendarDate, "ddmmyyyy")
End Function
' DATE RANGE CONVERSION -----
' Parses the input string and returns a BACnet Date-Range type variable
<code>Private Function DateRangeFromKepString(ByVal inputString As String)</code> As \_
       BacNetDateRange
       Dim BDateRange As BacNetDateRange
        ' Kepware string format for a date range is: dDDMMYYYY,dDDMMYYYY
        ' Set the start and end date properties
```

```
BDateRange.StartDate = DateFromKepString(Left(inputString, 9))
       BDateRange.EndDate = DateFromKepString(Right(inputString, 9))
        ' Return the date-range type
       DateRangeFromKepString = BDateRange
End Function
' Returns a KEPServerEX style string that represents the data in the
' provided BACnet Date-Range variable
Private Function DateRangeToKepString(BDateRange As BacNetDateRange)
       As String
       DateRangeToKepString = DateEntryTypes.DateRangeType & "," &
               DateToKepStringNoId(BDateRange.StartDate) & "," & _
               DateToKepStringNoId(BDateRange.EndDate)
End Function
' WEEK-AND-DAY CONVERSION ------
' Parses the input string and returns a BacNetWeekNDay type
Private Function WeekNDayFromKepString(ByVal inputString As String)
       As BacNetWeekNDay
       Dim BWeekNDay As BacNetWeekNDay
        ' Kepware string format for a week-and-day is: MMWd
        ' Set the object properties by extracting data from the string
       BWeekNDay.Month = Left(inputString, 2)
       BWeekNDay.Week = Mid(inputString, 3, 1)
```

```
BWeekNDay.Day = Right(inputString, 1)
        ' Return the week-and-day type
       WeekNDayFromKepString = BWeekNDay
End Function
' Returns a KEPServerEX style string that represents the data in the
' provided BACnet Week-and-Day variable
Private Function WeekNDayToKepString(BWeekNDay As BacNetWeekNDay) As String
       WeekNDayToKepString = DateEntryTypes.WeekNDayType & "," &
               BWeekNDay.Month & BWeekNDay.Week & BWeekNDay.Day
End Function
' CALENDAR REFERENCE CONVERSION ------
' Parses the input string and returns a BACnet Calendar object ID
Private Function CalendarReferenceFromKepString( _
       ByVal inputString As String) As Integer
       CalendarReferenceFromKepString = CInt(inputString)
End Function
' Returns a KEPServerEX style string that represents a BACnet Calendar
' Reference, using the supplied integer value as the calendar ID
Private Function CalendarReferenceToKepString(BCalRef As Integer) As String
       CalendarReferenceToKepString = DateEntryTypes.CalendarType & "," & _
               Format(BCalRef, "0")
End Function
```

```
' DATE LIST ENTRY CONVERSION ------
' Parses the input string starting at the specified index and returns a
' BacNetDateListEntry
Private Function DateListEntryFromKepString(ByVal inputString As String, _
       ByRef stringIndex As Integer) As BacNetDateListEntry
       Dim date1 As String, date2 As String
       Dim comma() As Variant, commaAndSemi() As Variant
       Dim entry As BacNetDateListEntry
        ' Kepware string delimiters
       comma = Array(",")
       commaAndSemi = Array(",", ";")
        ' Get the date-list entry type
       entry.BDateType = CInt(Mid(inputString, stringIndex, 1))
       stringIndex = stringIndex + 2
        ' Based on the entry type from above, populate the appropriate variable
        ' inside the BacNetDateListEntry
       Select Case entry.BDateType
               ' EntryType is a Date
               Case DateEntryTypes.DateType
                       date1 = ReadUntilAny(inputString, stringIndex, commaAndSemi)
                       stringIndex = stringIndex + Len(date1)
                       entry.BDate = DateFromKepString(date1)
               ' EntryType is a Date Range
               Case DateEntryTypes.DateRangeType
```

```
date1 = ReadUntilAny(inputString, stringIndex, comma)
                        stringIndex = stringIndex + Len(date1) + 1
                        date2 = ReadUntilAny(inputString, stringIndex, commaAndSemi)
                        stringIndex = stringIndex + Len(date2)
                        entry.BDateRange = DateRangeFromKepString(date1 & "," & date2)
                ' EntryType is a Week-And-Day
                Case DateEntryTypes.WeekNDayType
                        date1 = ReadUntilAny(inputString, stringIndex, commaAndSemi)
                        stringIndex = stringIndex + Len(date1)
                        entry.BWeekNDay = WeekNDayFromKepString(date1)
                ' EntryType is a Calendar Reference
                Case DateEntryTypes.CalendarType
                        date1 = ReadUntilAny(inputString, stringIndex, commaAndSemi)
                        stringIndex = stringIndex + Len(date1)
                        entry.BCalRef = CalendarReferenceFromKepString(date1)
        End Select
        ' Return the date-list entry
        DateListEntryFromKepString = entry
End Function
' Returns a date-list entry in its KEPServerEx string format
Private Function DateListEntryToKepString(entry As BacNetDateListEntry) _
       As String
        Select Case entry.BDateType
                Case DateEntryTypes.DateType
                        DateListEntryToKepString = DateToKepString(entry.BDate)
```

```
Case DateEntryTypes.DateRangeType
                       DateListEntryToKepString = _
                               DateRangeToKepString(entry.BDateRange)
               Case DateEntryTypes.WeekNDayType
                       DateListEntryToKepString = WeekNDayToKepString(entry.BWeekNDay
               Case DateEntryTypes.CalendarType
                       DateListEntryToKepString = _
                               CalendarReferenceToKepString(entry.BCalRef)
       End Select
End Function
' TIME VALUE PAIR CONVERSION ------
' Parses the input string and populates the array of time-value pairs
Private Function TimeValuePairsFromKepString(ByVal raw As String, _
       ByRef stringIndex As Integer, ByRef InputArray() As BacNetTimeValuePair)
       Dim tvp As BacNetTimeValuePair
       Dim comma() As Variant, commaAndSemi() As Variant
       Dim lengthTemp As String, typeTemp As String
       Dim arrayIndex As Integer
        ' Initialize index that tracks the array position
       arrayIndex = 0
        ' Kepware string delimiters
       comma = Array(",")
        commaAndSemi = Array(",", ";")
```

```
'Reset the input array
Erase InputArray
' Loop through the input string until the end of the string, or the
' current character is a semicolon
While (stringIndex < Len(raw) And Mid(raw, stringIndex, 1) <> ";")
        ' Skip over the time-value-pair separating comma
        If Mid(raw, stringIndex, 1) = "," Then
                stringIndex = stringIndex + 1
        End If
        ' Get the time (VBA doesn't support hundredths of seconds, so the
        ' time is stored as a string)
        tvp.BTime = Mid(raw, stringIndex, 8)
        stringIndex = stringIndex + 9
        ' Get data type
        typeTemp = ReadUntilAny(raw, stringIndex, comma)
        stringIndex = stringIndex + Len(typeTemp) + 1
        tvp.BDataType = CInt(typeTemp)
        ' Get data length
        lengthTemp = ReadUntilAny(raw, stringIndex, comma)
        stringIndex = stringIndex + Len(lengthTemp) + 1
        ' Get the data value
        tvp.BData = Mid(raw, stringIndex, CInt(lengthTemp))
        stringIndex = stringIndex + Len(tvp.BData)
```

```
' Add space for the array element
                ReDim Preserve InputArray(0 To arrayIndex)
                ' Add the new array element, and increment the array index
                InputArray(arrayIndex) = tvp
                arrayIndex = arrayIndex + 1
        Wend
End Function
' Return a time-value pair in its KEPServerEX string format
Private Function TimeValuePairToKepString(tvp As BacNetTimeValuePair)
        As String
        TimeValuePairToKepString = tvp.BTime & "," & tvp.BDataType & "," & _
                Len(tvp.BData) & "," & tvp.BData
End Function
' Return a array of time-value pairs in its KEPServerEX string format
<code>Private Function TimeValuePairsToKepString(\_</code>
        ByRef InputArray() As BacNetTimeValuePair) As String
        Dim kepString As String
        Dim i As Integer, size As Integer
        kepString = ""
        size = 0
        ' Check the size of the array, if there is an error, skip to the next
        ' line of code
        On Error Resume Next
```

```
size = UBound(InputArray) + 1
        ' If the array isn't empty, then convert each time-value pair to its
        ' KEPServerEX string format
        If size > 0 Then
                ' Loop through all of the time-value pairs
                For i = LBound(InputArray) To (UBound(InputArray))
                        ' Append the current time-value pair string to the overall '
                        ' string
                        kepString = kepString & TimeValuePairToKepString(InputArray(i)
                        ' Add a delimiting comma between time-value pairs
                        If i < UBound(InputArray) Then</pre>
                                kepString = kepString & ","
                        End If
                Next
        End If
        ' Return the overall string
        TimeValuePairsToKepString = kepString
End Function
' Build and return a sub-string by reading the input string until the first
' valid delimiter is found
Private Function ReadUntilAny(ByVal raw As String, ByVal start As Integer, _
        ByRef delimiters() As Variant)
        Dim closest, address As Integer
```

```
Dim delimiter As Variant
        ' Initialize the closest delimiter location to past the last character
        ' in the string
        closest = Len(raw) + 1
        If start > Len(raw) Or start <= 0 Then</pre>
                ^{\mbox{\tiny I}} Return an empty string if the start address is less than 0, or
                ' past the end of the string
                ReadUntilAny = ""
        Else
                ' Iterate through the specified delimiters
                For Each delimiter In delimiters
                         ' Get the address of the closest instance for the current
                         ' delimiter
                         address = InStr(start, raw, delimiter)
                         ' if the address of the current delimiter is closer than
                         ' previously examined delimiters, save the address
                         If address < closest And address > 0 Then
                                 closest = address - 1
                        End If
                Next
                ' return the section of the string from the start address to the
                ' closest valid delimiter
                ReadUntilAny = Mid(raw, start, closest - start + 1)
        End If
End Function
```

# **VBA Scripts Usage Example**

The example below demonstrates how the VBA scripts can be used.

```
Public Function DateListExample()
        Dim DateList() As BacNetDateListEntry
        Dim data As String
        Dim kepString As String
        ' Sample date-list string
        data = "2,0135;"
        ' Populate the date-list (an array of date-list entries)
        DateListFromKepString data, InputArray:=DateList
        ' Convert the date-list back to a KEPServerEx string
        kepString = DateListToKepString(InputArray:=DateList)
End Function
Public Function WeeklyScheduleExample()
        Dim Weekly() As BacNetDailySchedule
        Dim data As String
        Dim kepString As String
n
        ' Sample weekly-schedule string
        data = "12345678,2,3,123;;;;;;"
        ' Populate the weekly-schedule (an array of daily schedules)
        WeeklyScheduleFromKepString data, InputArray:=Weekly
        ' Convert the weekly-schedule back to a KEPServerEx string
```

See Also: VBA Scripts for String Parsing and Construction

# **Error Descriptions**

Click on the link for a description of abort and reject reasons, error classes and codes, or error messages.

Abort Reasons
Reject Reasons
Error Classes and Codes
Error Messages

# **Abort Reasons**

The following are standard abort reason codes as defined in the BACnet specification.

Code	Description
0	Other
1	Buffer overflow
2	Invalid APDU in this state
3	Preempted by higher priority task
4	Segmentation not supported

# **Reject Reasons**

The following are standard reject reason codes defined in the BACnet specification.

Code	Description
0	Other
1	Buffer overflow
2	Inconsistent parameters
3	Invalid parameter data type
4	Invalid tag
5	Missing required parameter
6	Parameter out of range
7	Too many arguments
8	Unidentified enumeration
9	Unrecognized service

# **Error Classes and Codes**

The following are standard error classes and codes defined in the BACnet specification.

## **BACnet Error Classes**

Class	Description
0	Device
1	Object
2	Property
3	Resources
4	Security
5	Services
6	Virtual Terminal
7	Communication

## **BACnet Error Codes**

Code	Description
0	Other
1	Authentication Failed
2	Configuration In Progress
3	Device Busy
4	Dynamic Creation Not Supported
5	File Access Denied

6 Incompatible Security Levels 7 Inconsistent Parameters 8 Inconsistent Selection Criteria 9 Invalid Data Type 10 Invalid File Access Method 11 Invalid File Access Method 11 Invalid File Start Position 12 Invalid Parameter Data Type 13 Invalid Parameter Data Type 14 Invalid Parameter Data Type 15 Key Generation Error 16 Missing Required Parameter 17 No Objects Of Specified Type 18 No Space For Object 19 No Space For Object 19 No Space To Add List Element 20 No Space To Add List Element 20 No Space To Write Property 21 No VT Sessions Available 22 Property Is Not A List 23 Object Identifier Already Exists 24 Object Identifier Already Exists 25 Operational Problem 26 Password Failure 27 Read Access Denied 28 Security Not Supported 29 Service Request Denied 30 Timeout 31 Unknown Object 32 Unknown VT Class 33 Unknown VT Class 35 Unknown VT Session 36 Unsupported Object Type 37 Value Out Of Range 38 VT Session Iermination Failure 40 Write Access Denied 41 Character Set Not Supported 42 Invalid Array Index 43 COV Subscription Failed 44 Not COV Property 45 Original Functionality Not Supported 46 Invalid Configuration Data 47 Data Type Not Supported 48 Duplicate Name	Code	Description
8 Inconsistent Selection Criteria 9 Invalid Data Type 10 Invalid File Access Method 11 Invalid File Access Method 11 Invalid File Start Position 12 Invalid Operator Name 13 Invalid Parameter Data Type 14 Invalid Time Stamp 15 Key Generation Error 16 Missing Required Parameter 17 No Objects Of Specified Type 18 No Space For Object 19 No Space To Add List Element 20 No Space To Add List Element 20 No Space To Write Property 21 No VT Sessions Available 22 Property Is Not A List 23 Object Deletion Not Permitted 24 Object Identifier Already Exists 25 Operational Problem 26 Password Failure 27 Read Access Denied 28 Security Not Supported 29 Service Request Denied 30 Timeout 31 Unknown Object 32 Unknown Property 33Enumeration Removed 34 Unknown VT Class 35 Unknown VT Class 36 Unsupported Object Type 37 Value Out Of Range 38 VT Session Termination Failure 40 Write Access Denied 41 Character Set Not Supported 42 Invalid Array Index 43 COV Subscription Failed 44 Not COV Property 45 Original Functionality Not Supported 46 Invalid Configuration Data 47 Data Type Not Supported 48 Duplicate Name	6	Incompatible Security Levels
9 Invalid Data Type 10 Invalid File Access Method 11 Invalid File Access Method 11 Invalid File Access Method 11 Invalid File Start Position 12 Invalid Operator Name 13 Invalid Parameter Data Type 14 Invalid Time Stamp 15 Key Generation Error 16 Missing Required Parameter 17 No Objects Of Specified Type 18 No Space For Object 19 No Space For Object 19 No Space To Add List Element 20 No Space To Write Property 21 No VT Sessions Available 22 Property Is Not A List 23 Object Deletion Not Permitted 24 Object Identifier Already Exists 25 Operational Problem 26 Password Failure 27 Read Access Denied 28 Security Not Supported 29 Service Request Denied 30 Timeout 31 Unknown Object 32 Unknown Property 33Enumeration Removed 34 Unknown VT Class 35 Unknown VT Session 36 Unsupported Object Type 37 Value Out Of Range 38 VT Session Termination Failure 40 Write Access Denied 41 Character Set Not Supported 42 Invalid Array Index 43 COV Subscription Failed 44 Not COV Property 45 Original Functionality Not Supported 46 Invalid Configuration Data 47 Data Type Not Supported 48 Duplicate Name	7	Inconsistent Parameters
10 Invalid File Access Method 11 Invalid File Start Position 12 Invalid Operator Name 13 Invalid Parameter Data Type 14 Invalid Time Stamp 15 Key Generation Error 16 Missing Required Parameter 17 No Objects Of Specified Type 18 No Space For Object 19 No Space For Object 19 No Space To Write Property 20 No Space To Write Property 21 No VT Sessions Available 22 Property Is Not A List 23 Object Deletion Not Permitted 24 Object Identifier Already Exists 25 Operational Problem 26 Password Failure 27 Read Access Denied 28 Security Not Supported 29 Service Request Denied 30 Timeout 31 Unknown Object 32 Unknown Property 33Enumeration Removed 34 Unknown VT Class 35 Unknown VT Class 36 Unsupported Object Type 37 Value Out Of Range 38 VT Session Already Closed 40 Write Access Denied 41 Character Set Not Supported 42 Invalid Array Index 43 COV Subscription Failed 44 Not COV Property 45 Original Functionality Not Supported 46 Invalid Configuration Data 47 Data Type Not Supported 48 Duplicate Name	8	Inconsistent Selection Criteria
11 Invalid File Start Position 12 Invalid Operator Name 13 Invalid Operator Name 14 Invalid Parameter Data Type 15 Key Generation Error 16 Missing Required Parameter 17 No Objects Of Specified Type 18 No Space For Object 19 No Space To Add List Element 20 No Space To Write Property 21 No VT Sessions Available 22 Property Is Not A List 23 Object Identifier Already Exists 24 Object Identifier Already Exists 25 Operational Problem 26 Password Failure 27 Read Access Denied 28 Security Not Supported 29 Service Request Denied 30 Timeout 31 Unknown Object 32 Unknown Property 33Enumeration Removed 34 Unknown VT Class 35 Unknown VT Session 36 Unsupported Object Type 37 Value Out Of Range 38 VT Session Already Closed 39 VT Session Termination Failure 40 Write Access Denied 41 Character Set Not Supported 42 Invalid Array Index 43 COV Subscription Failed 44 Not COV Property 45 Original Functionality Not Supported 46 Invalid Configuration Data 47 Data Type Not Supported 48 Duplicate Name	9	Invalid Data Type
12 Invalid Operator Name 13 Invalid Parameter Data Type 14 Invalid Time Stamp 15 Key Generation Error 16 Missing Required Parameter 17 No Objects Of Specified Type 18 No Space For Object 19 No Space To Add List Element 19 No Space To Write Property 20 No Space To Write Property 21 No VT Sessions Available 22 Property Is Not A List 23 Object Deletion Not Permitted 24 Object Identifier Already Exists 25 Operational Problem 26 Password Failure 27 Read Access Denied 28 Security Not Supported 29 Service Request Denied 30 Timeout 31 Unknown Object 32 Unknown Property 33Enumeration Removed 34 Unknown VT Class 35 Unknown VT Class 36 Unknown VT Session 37 Value Out Of Range 38 VT Session Already Closed 39 VT Session Termination Failure 40 Write Access Denied 41 Character Set Not Supported 42 Invalid Array Index 43 COV Subscription Failed 44 Not COV Property 45 Original Functionality Not Supported 46 Invalid Configuration Data 47 Data Type Not Supported 48 Duplicate Name	10	Invalid File Access Method
13 Invalid Parameter Data Type 14 Invalid Time Stamp 15 Key Generation Error 16 Missing Required Parameter 17 No Objects Of Specified Type 18 No Space For Object 19 No Space To Object 19 No Space To Object 19 No Space To Write Property 20 No Space To Write Property 21 No VT Sessions Available 22 Property Is Not A List 23 Object Deletion Not Permitted 24 Object Identifier Already Exists 25 Operational Problem 26 Password Failure 27 Read Access Denied 28 Security Not Supported 29 Service Request Denied 30 Timeout 31 Unknown Object 32 Unknown Property 33Enumeration Removed 34 Unknown VT Class 35 Unknown VT Session 36 Unsupported Object Type 37 Value Out Of Range 38 VT Session Termination Failure 40 Write Access Denied 41 Character Set Not Supported 42 Invalid Array Index 43 COV Subscription Failed 44 Not COV Property 45 Original Functionalment 47 Data Type Not Supported 48 Duplicate Name	11	Invalid File Start Position
14 Invalid Time Stamp 15 Key Generation Error 16 Missing Required Parameter 17 No Objects Of Specified Type 18 No Space For Object 19 No Space To Object 19 No Space To Write Property 20 No Space To Write Property 21 No VT Sessions Available 22 Property Is Not A List 23 Object Deletion Not Permitted 24 Object Identifier Already Exists 25 Operational Problem 26 Password Failure 27 Read Access Denied 28 Security Not Supported 29 Service Request Denied 30 Timeout 31 Unknown Object 32 Unknown Property 33Enumeration Removed 34 Unknown VT Class 35 Unknown VT Session 36 Unsupported Object Type 37 Value Out Of Range 38 VT Session Already Closed 40 Write Access Denied 41 Character Set Not Supported 42 Invalid Array Index 43 COV Subscription Failed 44 Not COV Property 45 Original Functionality Not Supported 46 Invalid Configuration Data 47 Data Type Not Supported 48 Duplicate Name	12	Invalid Operator Name
15 Key Generation Error 16 Missing Required Parameter 17 No Objects Of Specified Type 18 No Space For Object 19 No Space To Add List Element 20 No Space To Write Property 21 No VT Sessions Available 22 Property Is Not A List 23 Object Deletion Not Permitted 24 Object Identifier Already Exists 25 Operational Problem 26 Password Failure 27 Read Access Denied 28 Security Not Supported 29 Service Request Denied 30 Timeout 31 Unknown Object 32 Unknown Property 33Enumeration Removed 34 Unknown VT Class 35 Unknown VT Gass 36 Unsupported Object Type 37 Value Out Of Range 38 VT Session Already Closed 40 Write Access Denied 41 Character Set Not Supported 42 Invalid Array Index 43 COV Subscription Failed 44 Not COV Property 45 Original Functionality Not Supported 46 Invalid Configuration Data 47 Data Type Not Supported	13	Invalid Parameter Data Type
16 Missing Required Parameter 17 No Objects Of Specified Type 18 No Space For Object 19 No Space To Add List Element 20 No Space To Write Property 21 No VT Sessions Available 22 Property Is Not A List 23 Object Deletion Not Permitted 24 Object Identifier Already Exists 25 Operational Problem 26 Password Failure 27 Read Access Denied 28 Security Not Supported 29 Service Request Denied 30 Timeout 31 Unknown Object 32 Unknown Property 33Enumeration Removed 34 Unknown VT Class 35 Unknown VT Session 36 Unsupported Object Type 37 Value Out Of Range 38 YT Session Already Closed 39 VT Session Termination Failure 40 Write Access Denied 41 Character Set Not Supported 42 Invalid Array Index 43 COV Subscription Failed 44 Not COV Property 45 Original Functionality Not Supported 47 Data Type Not Supported 48 Duplicate Name	14	Invalid Time Stamp
17 No Objects Of Specified Type 18 No Space For Object 19 No Space To Add List Element 20 No Space To Write Property 21 No VT Sessions Available 22 Property Is Not A List 23 Object Deletion Not Permitted 24 Object Identifier Already Exists 25 Operational Problem 26 Password Failure 27 Read Access Denied 28 Security Not Supported 29 Service Request Denied 30 Timeout 31 Unknown Object 32 Unknown Property 33Enumeration Removed 34 Unknown VT Class 35 Unknown VT Session 36 Unsupported Object Type 37 Value Out Of Range 38 YT Session Already Closed 39 VT Session Termination Failure 40 Write Access Denied 41 Character Set Not Supported 42 Invalid Array Index 43 COV Subscription Failed 44 Not COV Property 45 Original Functionality Not Supported 46 Invalid Configuration Data 47 Data Type Not Supported 48 Duplicate Name	15	Key Generation Error
18 No Space For Object 19 No Space To Add List Element 20 No Space To Write Property 21 No VT Sessions Available 22 Property IS Not A List 23 Object Deletion Not Permitted 24 Object Identifier Already Exists 25 Operational Problem 26 Password Failure 27 Read Access Denied 28 Security Not Supported 29 Service Request Denied 30 Timeout 31 Unknown Object 32 Unknown Property 33Enumeration Removed 34 Unknown VT Class 35 Unknown VT Session 36 Unsupported Object Type 37 Value Out Of Range 38 VT Session Already Closed 40 Write Access Denied 41 Character Set Not Supported 42 Invalid Array Index 43 COV Subscription Failed 44 Not COV Property 45 Original Functionality Not Supported 46 Invalid Configuration Data 47 Data Type Not Supported 48 Duplicate Name	16	Missing Required Parameter
19 No Space To Add List Element 20 No Space To Write Property 21 No VT Sessions Available 22 Property Is Not A List 23 Object Deletion Not Permitted 24 Object Identifier Already Exists 25 Operational Problem 26 Password Failure 27 Read Access Denied 28 Security Not Supported 29 Service Request Denied 30 Timeout 31 Unknown Object 32 Unknown Property 33Enumeration Removed Unknown VT Class 35 Unknown VT Session 36 Unsupported Object Type 37 Value Out Of Range 38 VT Session Already Closed 40 Write Access Denied 41 Character Set Not Supported 42 Invalid Array Index 43 COV Subscription Failed 44 Not COV Property 45 Original Functionality Not Supported 46 Invalid Configuration Data 47 Data Type Not Supported 48 Duplicate Name	17	No Objects Of Specified Type
19 No Space To Add List Element 20 No Space To Write Property 21 No VT Sessions Available 22 Property Is Not A List 23 Object Deletion Not Permitted 24 Object Identifier Already Exists 25 Operational Problem 26 Password Failure 27 Read Access Denied 28 Security Not Supported 29 Service Request Denied 30 Timeout 31 Unknown Object 32 Unknown Property 33Enumeration Removed Unknown VT Class 35 Unknown VT Class 36 Unsupported Object Type 37 Value Out Of Range 38 VT Session Already Closed 39 VT Session Termination Failure 40 Write Access Denied 41 Character Set Not Supported 42 Invalid Array Index 43 COV Subscription Failed 44 Not COV Property 45 Original Functionality Not Supported 46 Invalid Configuration Data 47 Data Type Not Supported 48 Duplicate Name	18	
No Space To Write Property		
21 No VT Sessions Available 22 Property Is Not A List 23 Object Deletion Not Permitted 24 Object Identifier Already Exists 25 Operational Problem 26 Password Failure 27 Read Access Denied 28 Security Not Supported 29 Service Request Denied 30 Timeout 31 Unknown Object 32 Unknown Property 33Enumeration Removed 34 Unknown VT Class 35 Unknown VT Session 36 Unsupported Object Type 37 Value Out Of Range 38 VT Session Already Closed 40 Write Access Denied 41 Character Set Not Supported 42 Invalid Array Index 43 COV Subscription Failed 44 Not COV Property 45 Original Functionality Not Supported 46 Invalid Configuration Data 47 Data Type Not Supported 48 Duplicate Name		·
23 Object Deletion Not Permitted 24 Object Identifier Already Exists 25 Operational Problem 26 Password Failure 27 Read Access Denied 28 Security Not Supported 29 Service Request Denied 30 Timeout 31 Unknown Object 32 Unknown Property 33Enumeration Removed 34 Unknown VT Class 35 Unknown VT Session 36 Unsupported Object Type 37 Value Out Of Range 38 VT Session Already Closed 39 VT Session Termination Failure 40 Write Access Denied 41 Character Set Not Supported 42 Invalid Array Index 43 COV Subscription Failed 44 Not COV Property 45 Original Functionality Not Supported 46 Invalid Configuration Data 47 Data Type Not Supported 48 Duplicate Name		
23 Object Deletion Not Permitted 24 Object Identifier Already Exists 25 Operational Problem 26 Password Failure 27 Read Access Denied 28 Security Not Supported 29 Service Request Denied 30 Timeout 31 Unknown Object 32 Unknown Property 33Enumeration Removed 34 Unknown VT Class 35 Unknown VT Session 36 Unsupported Object Type 37 Value Out Of Range 38 VT Session Already Closed 39 VT Session Termination Failure 40 Write Access Denied 41 Character Set Not Supported 42 Invalid Array Index 43 COV Subscription Failed 44 Not COV Property 45 Original Functionality Not Supported 46 Invalid Configuration Data 47 Data Type Not Supported 48 Duplicate Name		
24 Object Identifier Already Exists 25 Operational Problem 26 Password Failure 27 Read Access Denied 28 Security Not Supported 29 Service Request Denied 30 Timeout 31 Unknown Object 32 Unknown Property 33Enumeration Removed 34 Unknown VT Class 35 Unknown VT Session 36 Unsupported Object Type 37 Value Out Of Range 38 VT Session Already Closed 39 VT Session Termination Failure 40 Write Access Denied 41 Character Set Not Supported 42 Invalid Array Index 43 COV Subscription Failed 44 Not COV Property 45 Original Functionality Not Supported 46 Invalid Configuration Data 47 Data Type Not Supported 48 Duplicate Name		
25 Operational Problem 26 Password Failure 27 Read Access Denied 28 Security Not Supported 29 Service Request Denied 30 Timeout 31 Unknown Object 32 Unknown Property 33Enumeration Removed 34 Unknown VT Class 35 Unknown VT Session 36 Unsupported Object Type 37 Value Out Of Range 38 VT Session Already Closed 39 VT Session Termination Failure 40 Write Access Denied 41 Character Set Not Supported 42 Invalid Array Index 43 COV Subscription Failed 44 Not COV Property 45 Original Functionality Not Supported 46 Invalid Configuration Data 47 Data Type Not Supported 48 Duplicate Name		
26 Password Failure 27 Read Access Denied 28 Security Not Supported 29 Service Request Denied 30 Timeout 31 Unknown Object 32 Unknown Property 33Enumeration Removed 34 Unknown VT Class 35 Unknown VT Session 36 Unsupported Object Type 37 Value Out Of Range 38 VT Session Already Closed 39 VT Session Termination Failure 40 Write Access Denied 41 Character Set Not Supported 42 Invalid Array Index 43 CCOV Subscription Failed 44 Not COV Property 45 Original Functionality Not Supported 46 Invalid Configuration Data 47 Data Type Not Supported 48 Duplicate Name		
27 Read Access Denied 28 Security Not Supported 29 Service Request Denied 30 Timeout 31 Unknown Object 32 Unknown Property 33Enumeration Removed 34 Unknown VT Class 35 Unknown VT Session 36 Unsupported Object Type 37 Value Out Of Range 38 VT Session Already Closed 39 VT Session Termination Failure 40 Write Access Denied 41 Character Set Not Supported 42 Invalid Array Index 43 COV Subscription Failed 44 Not COV Property 45 Original Functionality Not Supported 46 Invalid Configuration Data 47 Data Type Not Supported 48 Duplicate Name		·
28 Security Not Supported 29 Service Request Denied 30 Timeout 31 Unknown Object 32 Unknown Property 33Enumeration Removed 34 Unknown VT Class 35 Unknown VT Session 36 Unsupported Object Type 37 Value Out Of Range 38 VT Session Already Closed 39 VT Session Termination Failure 40 Write Access Denied 41 Character Set Not Supported 42 Invalid Array Index 43 COV Subscription Failed 44 Not COV Property 45 Original Functionality Not Supported 46 Invalid Configuration Data 47 Data Type Not Supported		
Service Request Denied  Timeout  Unknown Object  Unknown Property  Unknown Property  Unknown VT Class  Unknown VT Class  Unknown VT Session  Unsupported Object Type  Value Out Of Range  VT Session Already Closed  VT Session Termination Failure  Unkracter Set Not Supported  Invalid Array Index  COV Subscription Failed  Not COV Property  Coriginal Functionality Not Supported  Invalid Configuration Data  Invalid Configuration Data  Juplicate Name		
30 Timeout 31 Unknown Object 32 Unknown Property 33Enumeration Removed 34 Unknown VT Class 35 Unknown VT Session 36 Unsupported Object Type 37 Value Out Of Range 38 VT Session Already Closed 39 VT Session Termination Failure 40 Write Access Denied 41 Character Set Not Supported 42 Invalid Array Index 43 COV Subscription Failed 44 Not COV Property 45 Original Functionality Not Supported 46 Invalid Configuration Data 47 Data Type Not Supported 48 Duplicate Name		
31 Unknown Object 32 Unknown Property 33Enumeration Removed 34 Unknown VT Class 35 Unknown VT Session 36 Unsupported Object Type 37 Value Out Of Range 38 VT Session Already Closed 39 VT Session Termination Failure 40 Write Access Denied 41 Character Set Not Supported 42 Invalid Array Index 43 COV Subscription Failed 44 Not COV Property 45 Original Functionality Not Supported 46 Invalid Configuration Data 47 Data Type Not Supported 48 Duplicate Name		
32 Unknown Property 33Enumeration Removed 34 Unknown VT Class 35 Unknown VT Session 36 Unsupported Object Type 37 Value Out Of Range 38 VT Session Already Closed 39 VT Session Termination Failure 40 Write Access Denied 41 Character Set Not Supported 42 Invalid Array Index 43 COV Subscription Failed 44 Not COV Property 45 Original Functionality Not Supported 46 Invalid Configuration Data 47 Data Type Not Supported 48 Duplicate Name		
33Enumeration Removed 34 Unknown VT Class 35 Unknown VT Session 36 Unsupported Object Type 37 Value Out Of Range 38 VT Session Already Closed 39 VT Session Termination Failure 40 Write Access Denied 41 Character Set Not Supported 42 Invalid Array Index 43 COV Subscription Failed 44 Not COV Property 45 Original Functionality Not Supported 46 Invalid Configuration Data 47 Data Type Not Supported 48 Duplicate Name		
34Unknown VT Class35Unknown VT Session36Unsupported Object Type37Value Out Of Range38VT Session Already Closed39VT Session Termination Failure40Write Access Denied41Character Set Not Supported42Invalid Array Index43COV Subscription Failed44Not COV Property45Original Functionality Not Supported46Invalid Configuration Data47Data Type Not Supported48Duplicate Name		· '
35 Unknown VT Session 36 Unsupported Object Type 37 Value Out Of Range 38 VT Session Already Closed 39 VT Session Termination Failure 40 Write Access Denied 41 Character Set Not Supported 42 Invalid Array Index 43 COV Subscription Failed 44 Not COV Property 45 Original Functionality Not Supported 46 Invalid Configuration Data 47 Data Type Not Supported 48 Duplicate Name		
Unsupported Object Type   37		
37 Value Out Of Range 38 VT Session Already Closed 39 VT Session Termination Failure 40 Write Access Denied 41 Character Set Not Supported 42 Invalid Array Index 43 COV Subscription Failed 44 Not COV Property 45 Original Functionality Not Supported 46 Invalid Configuration Data 47 Data Type Not Supported 48 Duplicate Name		
38 VT Session Already Closed 39 VT Session Termination Failure 40 Write Access Denied 41 Character Set Not Supported 42 Invalid Array Index 43 COV Subscription Failed 44 Not COV Property 45 Original Functionality Not Supported 46 Invalid Configuration Data 47 Data Type Not Supported 48 Duplicate Name		
39 VT Session Termination Failure 40 Write Access Denied 41 Character Set Not Supported 42 Invalid Array Index 43 COV Subscription Failed 44 Not COV Property 45 Original Functionality Not Supported 46 Invalid Configuration Data 47 Data Type Not Supported 48 Duplicate Name		
40 Write Access Denied 41 Character Set Not Supported 42 Invalid Array Index 43 COV Subscription Failed 44 Not COV Property 45 Original Functionality Not Supported 46 Invalid Configuration Data 47 Data Type Not Supported 48 Duplicate Name		, , , , , , , , , , , , , , , , , , ,
41 Character Set Not Supported 42 Invalid Array Index 43 COV Subscription Failed 44 Not COV Property 45 Original Functionality Not Supported 46 Invalid Configuration Data 47 Data Type Not Supported 48 Duplicate Name		
42 Invalid Array Index 43 COV Subscription Failed 44 Not COV Property 45 Original Functionality Not Supported 46 Invalid Configuration Data 47 Data Type Not Supported 48 Duplicate Name		
43 COV Subscription Failed 44 Not COV Property 45 Original Functionality Not Supported 46 Invalid Configuration Data 47 Data Type Not Supported 48 Duplicate Name		· ·
Not COV Property  45 Original Functionality Not Supported  46 Invalid Configuration Data  47 Data Type Not Supported  48 Duplicate Name		·
45 Original Functionality Not Supported 46 Invalid Configuration Data 47 Data Type Not Supported 48 Duplicate Name		
46 Invalid Configuration Data 47 Data Type Not Supported 48 Duplicate Name		
47 Data Type Not Supported 48 Duplicate Name		, ,,
48 Duplicate Name		
149   Duplicate Object ID		·
		, ,
50 Property is Not an Array		, ,
51 Abort Buffer Overflow		
52 Abort Invalid APDU in this State		
Abort Preempted by Higher Priority Task		
54 Abort Segmentation Not Supported		
55 Abort Proprietary		
56 Abort Other		
57 Invalid Tag		
58 Network Down		
59 Reject Buffer Overflow	59	Reject Buffer Overflow

Code	Description
60	Reject Inconsistent Parameters
61	Reject Invalid Parameter Data Type
62	Reject Invalid Tag
63	Reject Missing Required Parameter
64	Reject Parameter Out of Range
65	Reject Too Many Arguments
66	Reject Undefined Enumeration
67	Reject Unrecognized Service
68	Reject Proprietary
69	Reject Other
70	Unknown Device
71	Unknown Route
72	Value Not Initialized
73	Invalid Event State
74	No Alarm Configured
75	Log Buffer Full
76	Logged Value Purged
77	No Property Specified
78	Not Configured For Triggered Logging
79	Reserved for Future Use
80	Parameter Out of Range
81	Reserved for Future Use
82	Busy
83	Communication Disabled

### Error Messages

The following messages may be generated. They are listed here in alphabetical order. Click on the link for a description of the message.

Address <address> is out of range for the specified device or register.

Connection failed - could not read max APDU length from remote device <device>.

Connection failed - could not read protocol services supported from remote device <device>.

Connection failed - could not read segmentation supported from remote device <device>.

Connection failed - could not register as foreign device for discovery of remote device <device>.

Connection failed - did not get I-Am from remote device <device>.

COV subscription failed for tag <tag> on device <device> (Class: <class>, Code: <code>).

Data type <type> is not valid for device address <address>.

Device <device> is not responding.

Device address <address> contains a syntax error.

Device address <address> is not supported by model <model name>.

Device address <address> is read only

Error parsing write data for tag <tag name> on device <device>. Data does not match DateList format, refer to help file for more information.

Error parsing write data for tag <tag name> on device <device>. Data does not match

ExceptionSchedule format, refer to help file for more information.

Error parsing write data for tag <tag name> on device <device>. Data does not match

WeeklySchedule format, refer to help file for more information.

Error reading object list from device <device> (Class: <class>, Code: <code>).

Error reading property list from device <device>, Object type: <type>, instance: <instance> (Class: <class>, Code: <code>).

Error reading segmentation supported from remote device <Device Name>. Segmentation will not be supported.

Error reading tag <tag> on device <device> (Class: <class>, Code: <code>).

Error writing tag <tag> on device <device> (Class: <class>, Code: <code>).

Failed to initialize BACnet client for device <channel.device>. Possible duplicate device ID.

Imported tag database may be incomplete due to communication error.

Imported tag database may be incomplete. Could not discover device.

Missing address.

No data for device instance <instance> found in import file.

Polling COV item <tag> on device <device>.

Request aborted by device <device>.

Request rejected by device <device>.

Tag generation complete - no objects found on device <device>.

Tag import terminated. Could not parse file record <line number>.

Unable to bind to local address (IP: xxx.xxx.xxx.xxx, Port: x).

Unable to generate a tag database for device <device>.

Unable to write to <address> on device <device>.

Winsock initialization failed (OS Error = n).

Winsock V1.1 or higher must be installed to use the BACnet/IP device driver.

## Address <address> is out of range for the specified device or register.

## **Error Type:**

Warning

### **Possible Cause:**

A tag address that has been specified statically references a location that is beyond the range of supported locations for the device.

### Solution:

Verify the address is correct; if it is not, re-enter it in the client application.

# Connection failed - could not read max APDU length from remote device <device>.

### **Error Type:**

Serious

### **Possible Cause:**

The IP address entered in the Discovery Device Properties may be incorrect.

## Solution:

- 1. Verify the IP address of the device.
- 2. Enable Device Discovery.

## See Also:

**Discovery** 

# Connection failed - could not read protocol services supported from remote device <device>.

## **Error Type:**

Serious

### **Possible Cause:**

The IP address entered in the Discovery Device Properties may be incorrect.

### Solution:

- 1. Verify the IP address of the device.
- 2. Enable Device Discovery.

# See Also:

**Discovery** 

# Connection failed - could not read segmentation supported from remote device <device>.

## **Error Type:**

Serious

### **Possible Cause:**

The IP address entered in the Discovery Device Properties may be incorrect.

### Solution:

- 1. Verify the IP address of the device.
- 2. Enable Device Discovery.

### See Also:

**Discovery** 

# Connection failed - could not register as foreign device for discovery of remote device <device>.

## **Error Type:**

Serious

### **Possible Cause:**

- 1. The network connection between the device and the host PC is broken.
- 2. The BBMD IP specified on the Foreign Device Channel Properties is not correct.
- 3. The BBMD and driver are not network-visible to each other.

### Solution:

- 1. Verify the cabling between the PC and the PLC device.
- 2. Verify the IP of the BBMD.
- 3. Ping the BBMD from the driver's host computer. Make sure the host and BBMD have the correct default gateway IP configured and that an IP router has been configured to join the subnets.

### See Also:

**Foreign Device** 

## Connection failed - did not get I-Am from remote device <device>.

## **Error Type:**

Serious

## **Possible Cause:**

- 1. The network connection between the device and the host PC is broken.
- 2. The communications parameters configured for the device and driver do not match.

## Solution:

- 1. Verify the cabling between the PC and the PLC device.
- 2. Verify that the specified communications parameters match those of the device.

# COV subscription failed for tag <tag> on device <device> (Class: <class>, Code:).

## **Error Type:**

Serious

### **Possible Cause:**

See the given error class and code.

### **Solution:**

The device may not support COV for the given item or not have the resources to service the request at the time it was issued. Consider polling the property.

#### Note

For a complete listing of standard BACnet error types, refer to Error Classes and Codes.

### See Also:

**COV Settings** 

# Data Type <type> is not valid for device address <address>.

## **Error Type:**

Warning

## **Possible Cause:**

A tag address that has been specified statically has been assigned an invalid data type.

### Solution:

Modify the requested data type in the client application.

## Device <device> is not responding.

## **Error Type:**

Serious

### **Possible Cause:**

- 1. The network connection between the device and the host PC is broken.
- 2. The communications parameters configure for the device and driver do not match.
- 3. The response from the device took longer to receive than the amount of time specified in the "Request Timeout" device setting.

### Solution:

- 1. Verify the cabling between the PC and the PLC device.
- 2. Verify that the specified communications parameters match those of the device.
- 3. Increase the Request Timeout setting so that the entire response can be handled.

# Device address <address> contains a syntax error.

## **Error Type:**

Warning

## **Possible Cause:**

A tag address that has been specified statically contains one or more invalid characters.

### Solution:

Re-enter the address in the client application.

# Device address <address> is not supported by model <model name>.

## **Error Type:**

Warning

### **Possible Cause:**

A tag address that has been specified statically references a location that is valid for the communications protocol but not supported by the target device.

## Solution:

- 1. Verify that the address is correct; if it is not, re-enter it in the client application.
- 2. Verify that the selected model name for the device is correct.

## Device address <address> is read only.

### **Error Type:**

Warning

### **Possible Cause:**

A tag address that has been specified statically has a requested access mode that is not compatible with what the device supports for that address.

### Solution:

Change the access mode in the client application.

# Error parsing write data for tag <tag name> on device <device>. Data does not match DateList format, refer to help file for more information.

### **Error Type:**

Serious

### **Possible Cause:**

The data for the attempted write is not formatted properly as a DateList string.

### Solution:

Update the DateList string so that it is in the correct format.

### Note

In the case of a multiple tag write, if the write value for an DateList Tag fails to parse, then none of the tags will be written to the device.

### See Also:

**DateList String Format** 

# Error parsing write data for tag <tag name> on device <device>. Data does not match ExceptionSchedule format, refer to help file for more information.

# Error Type:

Serious

### **Possible Cause:**

The data for the attempted write is not formatted properly as an ExceptionSchedule string.

### **Solution:**

Update the ExceptionSchedule string so that it is in the correct format.

## Note:

In the case of a multiple tag write, if the write value for an ExceptionSchedule Tag fails to parse, then none of the tags will be written to the device.

### See Also:

**ExceptionSchedule String Format** 

# Error parsing write data for tag <tag name> on device <device>. Data does not match WeeklySchedule format, refer to help file for more information.

## **Error Type:**

Serious

### **Possible Cause:**

The data for the attempted write is not formatted properly as a WeeklySchedule string.

### Solution:

Update the WeeklySchedule string so that it is in the correct format.

#### Note:

In the case of a multiple tag write, if the write value for an WeeklySchedule Tag fails to parse, then none of the tags will be written to the device.

### See Also:

WeeklySchedule String Format

# Error reading object list from device <device> (Class: <class>, Code: <code>).

## **Error Type:**

Warning

### **Possible Cause:**

- 1. Message corrupted.
- 2. Segmentation not supported by device.
- 3. Incorrect BACnet implementation.

### Solution:

- 1. No corrective actions may be needed if subsequent request retries succeed.
- 2. If the request was sent in multiple segments and the device does not support request message segmentation, reconfigure the driver to exclude segment requests.
- 3. If this particular request never succeeds, and the above possibilities have been eliminated, note the error class and code, and perform a diagnostics capture of transaction (if possible). Refer to the OPC server's main help documentation and also contact Technical Support.

### Note:

The hardware vendor should be able to supply a PICS document that details the device's supported properties.

### See Also:

Error Classes and Codes
APDU Settings

Error reading property list from device <device>, Object type: <type>, instance: <instance> (Class: <class>, Code: <code>).

### **Error Type:**

Warning

### **Possible Cause:**

- 1. Device does not support the ReadPropertyMultiple service or "All" property used by driver to acquire list of properties implemented in object.
- 2. Message corrupted.
- 3. Segmentation not supported by device.
- 4. Incorrect BACnet implementation.

### Solution:

- 1. The driver will generate a default list of tags if it failed to acquire a list of implemented properties.
- 2. No corrective actions may be needed if subsequent request retries succeed.
- 3. If the request was sent in multiple segments, and the device does not support request message segmentation, reconfigure the driver to not segment requests.
- 4. If this particular request never succeeds, and the above possibilities have been eliminated, note the error class and code, and perform a diagnostics capture of transaction (if possible.) Refer to the OPC Server's main help documentation and also contact Technical Support.

#### Note

The hardware vendor should be able to supply a PICS document that details the device's supported properties.

### See Also:

Error Classes and Codes
APDU Settings

# Error reading segmentation support from remote device <Device Name>. Segmentation will not be supported.

# **Error Type:**

Warning

### **Possible Cause:**

- 1. The Device ID is incorrect.
- 2. The device does not allow reading segmentation support.

### Solution:

- 1. Ensure that the correct Device ID is being used.
- 2. Enable the Discovery property "Discover device using Who-Is/I-Am".

# Error reading tag <tag> on device <device> (Class: <class>, Code: <code>).

# **Error Type:**

Serious

# **Possible Cause:**

- 1. Message corrupted.
- 2. Segmentation not supported by device.

- 3. ReadPropertyMultiple service not supported by device.
- 4. Incorrect BACnet implementation.

### **Solution:**

- 1. No corrective actions may be needed if subsequent request retries succeed.
- 2. If the request was sent in multiple segments, and the device does not support request message segmentation, reconfigure the driver to not segment requests.
- 3. If the driver has been configured to allow multiple item requests, and the device does not support the ReadPropertyMultiple service, reconfigure the driver to use single item requests.
- 4. If this particular request never succeeds, and the above possibilities have been eliminated, note the error class and code, and perform a diagnostics capture of transaction (if possible). Refer to the OPC Server's main help documentation and also contact Technical Support.

#### Note:

The hardware vendor should be able to supply a PICS document that details the device's supported properties.

### See Also:

Error Classes and Codes
APDU Settings

# Error writing tag <tag> on device <device> (Class: <class>, Code: <code>).

### **Error Type:**

Serious

## **Possible Cause:**

- 1. Message corrupted.
- 2. Segmentation not supported by device.
- 3. WritePropertyMultiple service not supported by device.
- 4. Incorrect BACnet implementation.

## Solution:

- 1. No corrective actions may be needed if subsequent request retries succeed.
- 2. If the request was sent in multiple segments, and the device does not support request message segmentation, reconfigure the driver to not segment requests.
- If the driver has been configured to allow multiple item requests, and the device does not support the WritePropertyMultiple service, reconfigure the driver to use single item requests.
- 4. If this particular request never succeeds, and the above possibilities have been eliminated, note the error class and code and perform a diagnostics capture of transaction (if possible). Refer to the OPC Server's main help documentation and also contact Technical Support.

### Note:

The hardware vendor should be able to supply a PICS document that details the device's supported properties.

## See Also:

Error Classes and Codes
APDU Settings

# Failed to initialize BACnet client for device <channel.device>. Possible duplicate device ID.

### **Error Type:**

Serious

### **Possible Cause:**

Each device that is network visible from the driver must have a unique combination of network number and device instance.

### Solution:

Verify device configurations and resolve any conflicts.

### See Also:

**Device Setup** 

# Imported tag database may be incomplete due to communication error.

### **Error Type:**

Warning

### **Possible Cause:**

The driver did not receive a response from the device at some point during the tag import procedure.

#### Solution:

Retry import. If problem persists, check network hardware.

# Imported tag database may be incomplete. Could not discover device.

## **Error Type:**

Warning

### **Possible Cause:**

The driver did not receive an I-Am from the device or could not read required communications properties from the device at the start of the import procedure.

### Solution:

Verify the driver and device configuration.

## Missing address.

## **Error Type:**

Warning

### **Possible Cause:**

A tag address that has been specified statically has no length.

### Solution:

Re-enter the address in the client application.

# No data for device instance <instance> found in import file.

### **Error Type:**

Warning

## **Possible Cause:**

The import file specified in the Tag Import page did not contain data for the device specified in the General device page.

### Solution:

- 1. Check the import file name on the Tag Import page and the Device ID on the General device page to verify that they are correct.
- 2. Check the import file to make sure that expected data was exported to the file.

### See Also:

Tag Import
General Device

# Polling COV item <tag> on device <device>.

## **Error Type:**

Warning

### **Possible Cause:**

Request to subscribe to COV update notifications for the given tag failed. The driver will poll the device for this property instead. The device may not support the SubscribeCOV service (for properties with implicit COV support) or the SubscribeCOVProperty service (for all other properties.) The device may not support the addressed property.

### **Solution:**

Check the device PICS statement for supported properties and services. There is no harm in polling for the data. COV may need to be disabled for the property or entire device to prevent this error.

### See Also:

**COV Notifications** 

## Request aborted by device <device>.

### **Error Type:**

Serious

## **Possible Cause:**

See the given reason code.

## Solution:

This may indicate a BACnet implementation problem. If this particular request never succeeds, note the abort reason and perform a diagnostics capture of transaction (if possible). Refer to the OPC Server's main help documentation and also contact Technical Support.

### Note:

For a complete listing of standard BACnet abort reasons, refer to **Abort Reasons**.

## Request rejected by device <device>.

### **Error Type:**

Serious

## **Possible Cause:**

See the given reason code.

## **Solution:**

This may indicate a BACnet implementation problem. If this particular request never succeeds, note the reject reason and perform a diagnostics capture of transaction (if possible). Refer to the OPC Server's main help documentation and also contact Technical Support.

### Note:

For a complete listing of standard BACnet reject reasons, refer to **Reject Reasons**.

# Tag generation complete - no objects found on device <device>.

### **Error Type:**

Warning

### **Possible Cause:**

The device does not have any objects of the type specified on the Tag Import Objects dialog instantiated at the time of import.

### Solution:

Check the tag import settings and verify that the objects intended to generate tags exist in the device.

### See Also:

**Tag Import Settings** 

# Tag import terminated. Could not parse file record <line number>.

## **Error Type:**

Warning

### **Possible Cause:**

The data at the specified line number in the import file could not be parsed due to an unexpected syntax or record length.

### Solution:

- 1. Verify that the correct import file was specified and that the file was generated by the specified application.
- 2. Verify that the import file is not corrupted.
- 3. Edit or recreate the file if necessary.

## See Also:

**Tag Import Settings** 

# Unable to bind to local address (IP: xxx.xxx.xxx.xxx, Port: x).

### **Error Type:**

Serious

### **Possible Cause:**

- 1. More than one BACnet/IP driver channels have been configured to use the same IP and port.
- 2. There is another application running on the system that has already acquired the indicated IP and port for exclusive use.

### Solution:

- Select another local IP address for one of the offending channels. The computer may need to be multihomed.
- 2. Shut down the other application.

### See Also:

**Configuring Multiple Channels** 

# Unable to generate a tag database for device <device>.

# **Error Type:**

Warning

### **Possible Cause:**

No objects of the types specified in the Tag Import Settings currently exist in the device.

### Solution:

Make sure the object selections are correct.

### See Also:

**Tag Import Settings** 

# Unable to write to <address> on device <device>.

## **Error Type:**

Serious

### **Possible Cause:**

- 1. The network connection between the device and the host PC is broken.
- 2. The communications parameters configure for the device and driver do not match.

### **Solution:**

- 1. Verify the cabling between the PC and the PLC device.
- 2. Verify that the specified communications parameters match those of the device.

# Winsock initialization failed (OS Error = n)

## **Error Type:**

Fatal

OS	Possible Solution
Error	
10091	Indicates that the underlying network subsystem is not ready for network communication. Wait a
	few seconds and restart the driver.
10067	Limit on the number of tasks supported by the Windows Sockets implementation has been reached.
	Close one or more applications that may be using Winsock and restart the driver.

# Winsock V1.1 or higher must be installed to use the BACnet/IP device driver

## **Error Type:**

Fatal

### **Possible Cause:**

The version number of the Winsock DLL found on the system is less than 1.1.

## Solution:

Upgrade Winsock to version 1.1 or higher.

# **Index**

## Α

Abort Reasons 92
Address <address> is out of range for the specified device or register. 95
Address Descriptions 36
Addressing Examples 37
Advanced Settings 8
Analog Input 38
Analog Output 39
Analog Value 40
APDU Settings 13
Averaging 41

# В

BACnet/ip Objects 37 Binary Input 42 Binary Output 44 Binary Value 45

# C

Cable Diagrams 12
Calendar 46
Channel Setup 6
Command 47
Command Settings 14
Configuring Multiple Channels 22
Connection failed - could not read max APDU length from remote device <device>. 95
Connection failed - could not read protocol services supported from remote device <device>. 95
Connection failed - could not read segmentation supported from remote device <device>. 96
Connection failed - could not register as foreign device for discovery of remote device <device>. 96
Connection failed - did not get I-Am from remote device <device>. 96
COV Notifications 25
COV Settings 15
COV subscription failed for tag <tag> on device <device> (Class: <class>, Code:). 97

# D

Data Type <type> is not valid for device address <address>. 97 Data Types Description 26 DateList String Format 64

```
Device 48

Device <device> is not responding. 97

Device address <address> contains a syntax error. 97

Device address <address> is not supported by model <model name>. 98

Device address <address> is read only. 98

Device Discovery 9

Device Setup 10

Discovery 19
```

## E

Enumerated Data Types 26

Error Classes and Codes 92

Error Descriptions 92

Error Messages 94

Error parsing write data for tag <tag name> on device <device>. Data does not match DateList format, refer to help file for more information. 98

Error parsing write data for tag <tag name> on device <device>. Data does not match ExceptionSchedule format, refer to help file for more information. 98

Error parsing write data for tag <tag name> on device <device>. Data does not match WeeklySchedule format, refer to help file for more information. 99

Error reading object list from device <device> (Class: <class>, Code: <code>). 99

Error reading property list from device <device>. 99

Error reading segmentation support from remote device < Device Name>. Segmentation will not be supported. 100

Error reading tag <tag> on device <device> (Class: <class>, Code: <code>). 100

Error writing tag <tag> on device <device> (Class: <class>, Code: <code>). 101

Event Enrollment 49

ExceptionSchedule String Format 65

# F

 $Failed \ to \ initialize \ BACnet \ client \ for \ device < channel. device >. \ Possible \ duplicate \ device \ ID. \ 102$ 

File 50

Foreign Device 6

### G

Group 51

# Н

Help Contents 5

# Ι

Imported tag database may be incomplete due to communication error. 102 Imported tag database may be incomplete. Could not discover device. 102

# L

Life Safety Point 51 Life Safety Zone 53 Loop 54

## M

Missing address. 102 Multi-State Input 55 Multi-State Output 56 Multi-State Value 58

# Ν

Network Settings 6 No data for device instance <instance> found in import file. 102 Notification Class 59

# 0

Optimizing Your BACnet/IP Communications 21 Overview 5

# P

Polling COV item <tag> on device <device>. 103 Program 60

# R

Reject Reasons 92
Request aborted by device <device>. 103
Request rejected by device <device>. 103

# S

Schedule 60 Supported Objects and Services 11

# T

Tag generation complete - no objects found on device <device>. 104
Tag Import Settings 16
Tag import terminated. Could not parse file record <line number>. 104
Trend Log 61

# U

Unable to bind to local address (IP: xxx.xxx.xxx, Port: x). 104 Unable to generate a tag database for device <device>. 104 Unable to write to <address> on device <device>. 105

## V

VBA Scripts for String Parsing and Construction 70 VBA Scripts Usage Example 90

# W

WeeklySchedule String Format 67 Winsock initialization failed (OS Error = n) 105 Winsock V1.1 or higher must be installed to use the BACnet/IP device driver 105